

ORDINARY COUNCIL MEETING

AGENDA

NOTICE IS HEREBY GIVEN that an Ordinary Meeting of Council will be held in the Council Chambers, Welcome Road, Karratha, on Monday, 26 October 2015 at 6.30pm

CHRIS ADAMS CHIEF EXECUTIVE OFFICER



No responsibility whatsoever is implied or accepted by the City of Karratha for any act, omission or statement or intimation occurring during Council or Committee Meetings. The City of Karratha disclaims any liability for any loss whatsoever and howsoever caused arising out of reliance by any person or legal entity on any such act, omission or statement or intimation occurring during Council or Committee Meetings.

Any person or legal entity who acts or fails to act in reliance upon any statement, act or omission made in a Council or Committee Meeting does so at that persons or legal entity's own risk.

In particular and without derogating in any way from the broad disclaimer above, in any discussion regarding any planning application or application for a license, any statement or intimation of approval made by any member or Officer of the City of Karratha during the course of any meeting is not intended to be and is not taken as notice of approval from the City of Karratha.

The City of Karratha warns that anyone who has any application lodged with the City of Karratha must obtain and should only rely on

WRITTEN CONFIRMATION

of the outcome of the application, and any conditions attaching to the decision made by the City of Karratha in respect of the application.

> Signed: ______ Chris Adams - Chief Executive Officer

DECLARATION OF INTERESTS (NOTES FOR YOUR GUIDANCE) (updated 13 March 2000)

A member who has a **Financial Interest** in any matter to be discussed at a Council or Committee Meeting, which will be attended by the member, must disclose the nature of the interest:

- (a) In a written notice given to the Chief Executive Officer before the Meeting or;
- (b) At the Meeting, immediately before the matter is discussed.

A member, who makes a disclosure in respect to an interest, must not:

- (c) Preside at the part of the Meeting, relating to the matter or;
- (d) Participate in, or be present during any discussion or decision-making procedure relative to the matter, unless to the extent that the disclosing member is allowed to do so under Section 5.68 or Section 5.69 of the *Local Government Act* 1995.

NOTES ON FINANCIAL INTEREST (FOR YOUR GUIDANCE)

The following notes are a basic guide for Councillors when they are considering whether they have a **Financial Interest** in a matter. I intend to include these notes in each agenda for the time being so that Councillors may refresh their memory.

- 1. A Financial Interest requiring disclosure occurs when a Council decision might advantageously or detrimentally affect the Councillor or a person closely associated with the Councillor and is capable of being measure in money terms. There are exceptions in the *Local Government Act 1995* but they should not be relied on without advice, unless the situation is very clear.
- 2. If a Councillor is a member of an Association (which is a Body Corporate) with not less than 10 members i.e. sporting, social, religious etc), and the Councillor is not a holder of office of profit or a guarantor, and has not leased land to or from the club, i.e., if the Councillor is an ordinary member of the Association, the Councillor has a common and not a financial interest in any matter to that Association.
- 3. If an interest is shared in common with a significant number of electors or ratepayers, then the obligation to disclose that interest does not arise. Each case needs to be considered.
- 4. If in doubt declare.
- 5. As stated in (b) above, if written notice disclosing the interest has not been given to the Chief Executive Officer before the meeting, then it <u>MUST</u> be given when the matter arises in the Agenda, and immediately before the matter is discussed.
- 6. Ordinarily the disclosing Councillor must leave the meeting room before discussion commences. The **only** exceptions are:
 - 6.1 Where the Councillor discloses the <u>extent</u> of the interest, and Council carries a motion under s.5.68(1)(b)(ii) or the Local Government Act; or
 - 6.2 Where the Minister allows the Councillor to participate under s5.69 (3) of the *Local Government Act*, with or without conditions.

INTERESTS AFFECTING IMPARTIALITY

DEFINITION: An interest that would give rise to a reasonable belief that the impartiality of the person having the interest would be adversely affected, but does not include an interest as referred to in Section 5.60 of the 'Act'.

A member who has an **Interest Affecting Impartiality** in any matter to be discussed at a Council or Committee Meeting, which will be attended by the member, must disclose the nature of the interest;

- (a) in a written notice given to the Chief Executive Officer before the Meeting; or
- (b) at the Meeting, immediately before the matter is discussed.

IMPACT OF AN IMPARTIALITY CLOSURE

There are very different outcomes resulting from disclosing an interest affecting impartiality compared to that of a financial interest. With the declaration of a financial interest, an elected member leaves the room and does not vote.

With the declaration of this new type of interest, the elected member stays in the room, participates in the debate and votes. In effect then, following disclosure of an interest affecting impartiality, the member's involvement in the Meeting continues as if no interest existed.

TABLE OF CONTENTS

ITEM SUBJECT PAGE NO

1	OFFICIAL OPENING
2	PUBLIC QUESTION TIME
3	RECORD OF ATTENDANCE / APOLOGIES / LEAVE OF ABSENCE
4	DECLARATION OF OFFICE
5	DECLARATIONS OF INTEREST6
6	PETITIONS/DEPUTATIONS/PRESENTATIONS6
7	CONFIRMATION OF MINUTES AND BUSINESS ARISING FROM MINUTES OF PREVIOUS MEETINGS
8	ANNOUNCEMENTS BY PERSON PRESIDING WITHOUT DISCUSSION7
9	EXECUTIVE SERVICES9
10	CORPORATE SERVICES 11
10.1	FINANCIAL STATEMENT FOR PERIOD ENDING 31 AUGUST 2015
10.2	LIST OF ACCOUNTS SEPTEMBER 2015
10.3	AMENDMENTS TO PURCHASING POLICY AND DELEGATIONS
10.4	APPOINTMENTS TO COMMITTEES
11	COMMUNITY SERVICES 65
12	DEVELOPMENT SERVICES
12.1	REQUEST TO SPEND CASH-IN-LIEU OF PUBLIC OPEN SPACE ON KOOKABURRA PARK EXPANSION IN JINGARRI
13	STRATEGIC PROJECTS & INFRASTRUCTURE
13.1	KARRATHA BACK BEACH, NAVIGABLE CHANNEL, BOAT RAMP, JETTY AND CAR PARK REBUILD
13.2	ADVERTISE LOT LA 35 FOR LEASE AT KARRATHA AIRPORT
13.3	REQUEST FOR TENDER – SHARK CAGE BEACH, STAGE 1 DAMPIER FORESHORE MANAGEMENT PLAN
14	ITEMS FOR INFORMATION ONLY
14.1	REGISTER OF DOCUMENTS STAMPED WITH THE CITY OF KARRATHA COMMON SEAL
14.2	NON STATUTORY DONATIONS FOR PERIOD ENDING 30 SEPTEMBER 2015.89

14.3	RECORD OF TENDERS AWARDED BY THE CHIEF EXECUTIVE OFFICER UNDER DELEGATION 13
14.4	MONTHLY BUILDING STATISTICS
14.5	PLANNING DECISIONS ISSUED 01 SEPTEMBER TO 30 SEPTEMBER 2015 93
14.6	MONTHLY ENVIRONMENTAL HEALTH STATISTICS
14.7	MONTHLY RANGER STATISTICS
14.8	ECONOMIC DEVELOPMENT UPDATE
14.9	WASTE SERVICES DATA 109
14.10	COMMUNITY SERVICES UPDATE
14.11	ROEBOURNE COMMUNITY KITCHEN UPDATE
15	MOTIONS OF WHICH PREVIOUS NOTICE HAS BEEN GIVEN
16	QUESTIONS BY MEMBERS OF WHICH DUE NOTICE HAS BEEN GIVEN 129
17	URGENT BUSINESS APPROVED BY THE PERSON PRESIDING OR BY DECISION
18	MATTERS BEHIND CLOSED DOORS
18.1	CONFIDENTIAL ITEM – KARRATHA CITY CENTRE INFRASTRUCTURE WORKS PROGRAM
19	CLOSURE & DATE OF NEXT MEETING 133

AGENDA

1 OFFICIAL OPENING

Cr Long acknowledges the traditions of the Ngarluma people, on whose land we are gathered here today.

2 PUBLIC QUESTION TIME

3 RECORD OF ATTENDANCE / APOLOGIES / LEAVE OF ABSENCE

Councillors:	Cr Peter Long [Ma Cr John Lally [De Cr Garry Bailey Cr Margaret Bertl Cr Geoff Harris Cr Bart Parsons Cr Daniel Scott Cr Evette Smeath Cr Robin Vanden Cr Fiona White-Ha Grant Cucel [Cr E	puty Mayor] ing ers berg artig
Staff:	Chris Adams Phillip Trestrail Andrew Ward David Pentz Simon Kot Linda Franssen	Chief Executive Officer Director Corporate Services Director Community Services Director Development Services Director Strategic Projects & Infrastructure Minute Secretary
Apologies:		
Absent:		

Leave of Absence:

Members of Public:

Members of Media:

4 DECLARATION OF OFFICE

The Mayor invites Judith Wright, Justice of Peace to conduct the swearing in ceremony for Councillor Elect Grant Cucel.

Councillor Elect Grant Cucel to be individually sworn in to the position of Councillor.

5 DECLARATIONS OF INTEREST

6 **PETITIONS/DEPUTATIONS/PRESENTATIONS**

7 CONFIRMATION OF MINUTES AND BUSINESS ARISING FROM MINUTES OF PREVIOUS MEETINGS

OFFICER'S RECOMMENDATION

That the Minutes of the Ordinary Meeting of Council held on Monday 21 September 2015 and the Special Council Meeting of Council held on Monday, 19 October 2015, be confirmed as a true and correct record of proceedings.

8 ANNOUNCEMENTS BY PERSON PRESIDING WITHOUT DISCUSSION

09/09/2015 - Cleansweep Taskforce Meeting & Strategic Planning workshop
09/09/2015 - Rio Tinto Tour with Australia China Business Council Delegation
09/09/2015 - Civic Reception with Chinese Consul Dr Huang Qinguo
09/09/2015 - Woodside Visitor Centre Tour with Australia China Business Council
Delegation
11/09/2015 - Tidy Towns - State Awards Ceremony
11/09/2015 - Meeting with Mr Gary Hamley – Chief of Staff - Minister Harvey
14/09/2015 - Airport Advisory Group meeting
14/09/2015 - Waste Advisory Group meeting
14/08/2015 - Council Briefing Session
15/09/2015 - Elders Yarn meeting
16/09/2015 - Meeting with Luke Blackbourn-Gorgon Project Social Impact Management Plan
16/09/2015 - Tourism Advisory Group meeting
17/09/2015 - Meeting with Brendon Grylls
17/09/2015 - Meeting with Rio Tinto
17/09/2015 - Meeting with Minister Redman's office
17/09/2015 - Meeting with Robin Chappell
17/09/2015 - WA Regional capitals Alliance meeting
17/09/2015 - REAF Street Party
21/09/2015 - Meeting with Craig Edwards
21/09/2015 - Ordinary Council Meeting
22/09/2015 - Meeting with the Department of Housing
23/09/2015 - KDCCI & COFK Business Breakfast - Tender & Procurement Workshop
24/09/2015 - Quarterly Grant Scheme Presentation
24/09/2015 - Karratha Airport Terminal Redevelopment Grand Opening
24/09/2015 - KDCCI Dinner with Deputy Prime Minister Warren Truss
28/09/2015 - Meeting with Susan Shirtliff
28/09/2015 - Meeting with Paul Jagger
29/09/2015 - Police Remembrance Day Ceremony
30/09/2015 - Meeting with Nan Richards
30/09/2015 - Roebourne Community Hall Partnership Celebration

9 EXECUTIVE SERVICES

10 CORPORATE SERVICES

10.1 FINANCIAL STATEMENT FOR PERIOD ENDING 31 AUGUST 2015

FM.19
Director Corporate Services
Assistant Management Accountant
23 September 2015
Not applicable
Nil
Nil

PURPOSE

To provide a summary of Council's financial position for the period ending 31st August 2015.

BACKGROUND

The following table is a summary of the Financial Activity Statement Report compared to the Budget as at 31st August 2015:

2015-2016	Original Budget	Amended Budget	Year to Date Budget	Year To Date Actual	YTD Variance	Impact on Surplus
Operating Revenue (incl. Rates)	123,816,770	122,503,061	57,216,314	57,517,616	301,302	1
Operating Expense	(81,653,530)	(83,218,262)	(10,374,117)	(8,295,746)	2,078,371	1
Non Operating Rev	28,073,997	31,517,700	1,125,000	7,985,585	6,860,585	Ŷ
Non Operating Exp	(86,916,716)	(87,452,694)	(14,661,560)	(6,166,964)	8,494,596	Ŷ
Non Cash Items Included	11,107,814	11,107,814	(8,638)	(1,078,772)	(1,070,134)	₽
Unrestricted Surplus BFWD 14/15	1,434,330	1,434,330	1,434,330	1,434,330	0	
Restricted Balance BFWD 14/15 - PUPP	12,499,009	12,499,009	12,499,009	12,499,009	0	
Restricted Balance - PUPP	8,332,673	8,332,673	8,332,673	8,332,673	0	
Surplus/(Deficit) 15/16	29,001	58,285	38,897,665	55,562,384	16,664,719	Ŷ

The restricted balance referred to in the preceding table and throughout this report comprises PUPP service charges levied in 2014/15 and pending payment as at 30 June 2015 (either by instalment options or outstanding).

The 2014/15 comparatives included throughout this report have not yet been finalised and remain subject to final year-end adjustments and audit. This report reflects the position at the time of reporting.

This table shows that Council is currently in an unrestricted surplus position of \$55.6m, a variance of \$16.7m above the budgeted year to date surplus position of \$38.9m. This significant unrestricted surplus position is primarily due to transfers to and from reserve, timing differences in operating and capital revenue and expenditure as well as timing differences in invoices being received.

The following variances (greater than \$250K) contribute significantly to the total YTD variance shown in the above table:

perating Rev	en	ue
2 000 000		Over budget in Rio Tinto and KCC Contrib-Dampier Community Hub-R4R income raised
3,000,000		earlier than budgeted
EDE 000		Over budget in Arts & Culture Program - Events Income-RTIO funds for A&C programs
525,000		received 2 months in advance.
343,317		Over budget in Grants - Community Infrastructure Wellbeing Project-Payments recevied
343,317		one month late from June and final payment receved early.
405, 141	-	Under budget in Financial Assistance Grant-Advance Payment of 2015/16 FAG received in
400, 141	•	June, budget to be amended at November review
637,380	•	Under budget in Contributions - Effluent System Upgrades-Portion of RfR funds from
007,000	•	WaterCorp received in 14/15.
820,053	•	Under budget in Grants & Contributions - Corporate Services Admin - PRC reimbursement
020,000	•	via CLGF funding relating to Karratha LazyLands
1 770 101	-	Under budget in Local Govt Programs - Road Projects Grants-Coolawanyah Road has been
1,779,181	•	completed early September which now enables City to claim the balance of the grant.
Operating Exp	enc	Jiture
336,987		Various underspends in salaries, wages and overheads across sites and allocations
306,339		Various underspends across Recreation Facilities, Community Engagement, Leisure
306,339		Services and Information Services.
Ion-Operating	J Re	evenue
2 424 134		Over budget in Transfer From Aerodrome Reserve-Transfer from reserve relating to Airport
2,424,134		Terminal progress claim
1,827,585		Over budget in Transfer From Infrastructure Reserve-Reseals
1,482,500		Over budget in Transfer from Partnership Reserve-Transferred funds earlier for DCH
1,402,500		Pindan claim.
4 450 050		Over budget in Transfer From Carry Forward Budget Reserve-Transfer from Carry forward
1,456,253		reserve of advance payment of FAG not budgeted, to be amended at November review
		Under budget in Transfer from Community Development Reserve due to minimal
325,000	▼	expenditure to date
lon Operating	Ex	
		Under budget in Transfer to Partnership Reserve- Awaiting funds from R4R to transfer into
3,951,526	▲	Reserve. WRP \$951K funds transferred to reserve in September.
4 507 0 45		Under budget in Rrg-Coolawanyah Rd-Works almost completed with accounts aligned to
1,597,045	▲	progress payments.
		Under budget in Karratha Airport Terminal Expansion Project-Payment of July Progress
525,174		Claim was delayed due to contractor administration errors. Subsequent progress claims ar
		on track, cash flow to be updated at budget review
		Under budget in DCH Capital-Buildings-Progress Claim to be paid in July was delayed to
482,107		August causing August payment to be delayed to September, to be recitified in budget
-		review
400,000		Under budget in Searipple Road Bridge-invoice for accrued work yet to be received
283,731		Under budget in Skate Park Program-Defects to be recitified before final payment is made
200,701		

Further detail on these variances is included later in this report in the variance commentary by Program for the Rate Setting Statement.

FINANCIAL MANAGEMENT SUMMARY

Financial Ratios

Ratio	Description of Ratio/Indicative Target Ranges provided by	Original Budget	YTD Budget 2015/16	YTD Actual Result	Variance Description
	Dept. of Local Government	2015/16			
Operating Sustainab			1		
Operating Surplus	An indicator of the extent to which revenue raised not only covers operational expenses, but also provides for capital funding				An Operating Surplus Ratio in excess of 15% indicates a strong financial position.
Ratio	Operating Surplus (excl. capital grants & contributions)/Own	30,238,499	43,045,933	45,172,342	The Operating Surplus Ratio is slightly above budget due to lower than anticipated user
	Source Revenue	90,042,700	49,814,448	49,524,530	fees & charges received to date.
	Minimum Target between 0% and 15%	33.6%	86.4%	91.2%	
	An approximation of the extent to which assets managed by a local government are being replaced as these reach the end				The Asset Sustainability Ratio returns a nil result due to depreciation not able to be processed until finalisation of 2014/15 annual
Asset Sustainability	of their useful life	44,053,954	10,285,357	5,814,802	audit. Capital expenditure is below budget due to
Ratio	Capital Renewal and Replacement				delay in adoption of 2015/16 Budget and subsequent delays in commencement of
	Expenditure/Depreciation	11,116,452	0	0	projects.
	Target - Greater than 0.90	3.96	N/A	N/A	
	An indicator of a local government's ability to cover its costs through its own tax and revenue efforts				
Own Source Revenue Ratio		90,042,700	49,814,448	49,524,530	This variance is primarily due to operating ex penses below YTD budget.
Revenue Ralio	Own Source Operating Revenue/Operating Expenses	81,653,530	10,374,117	8,295,746	
	Target - Greater than or equal to 0.40	1.10	4.80	5.97	
Liquidity Ratios					
	A measure of a local government's liquidity and its ability to meet its short term financial obligations from unrestricted current assets	- 30,313,668	Not	78,318,059	The current ratio is unable to be calculated on a YTD budgeted basis due to the nature of its components being budgeted annualy.
Current Ratio	Current Assets less Restricted Assets/Current Liabilities less liabilities associated with Restricted assets	126,069	Applicable	6,760,516	The Y TD actual ratio is the result of significant current assets including outstanding rates and service charges levied (PUPP) in the previous financial year. A current Ratio excluding outstanding PUPP service charge amounts would result in a
	Target - greater than or equal to 1	240.45		11.58	Current Ratio equal to 9.786
Debt Ratios					
Debt Service Cover	An indicator of a local government's ability to generate sufficient cash to cover its debt payments				Original Budget results in a ratio in excess of 10 due to Council having no budgeted or
Ratio	Operating surplus before interest expense and depreciation/Principal and	30,238,499 0	43,045,933 0	45,172,342 0	actual debt.
	interest Expense Target - more than 2- The higher the better	>10	>10	>10	

	2015 August	2015 July	% change
	Curr	ent	
Assets	147,707,613	108,268,078	36.43%
Liabilities	10,709,949	12,149,414	-11.85%
	Non Cu	urrent	
Assets	735,412,353	730,418,005	0.68%
Liabilities	705,663	705,663	0.00%
Net Assets	871,704,354	825,831,006	

Statement of Financial Position

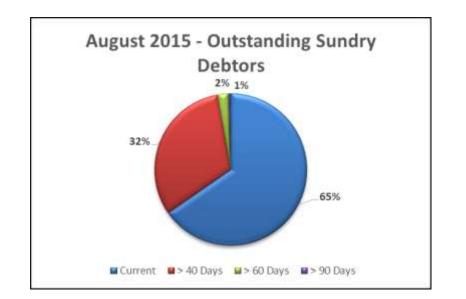
Total Current Assets have increased by 36.43% from July to August due to the raising of new debtors invoices and levying of 2015/16 rates. Current Liabilities have decreased by 11.85% from July to August due to a decrease in supplier invoices payable relating to capital project progress claims paid in August. Non-Current Assets have increased by 0.68% due to the capitalisation of assets. Non-Current Liabilities remain unchanged from July.

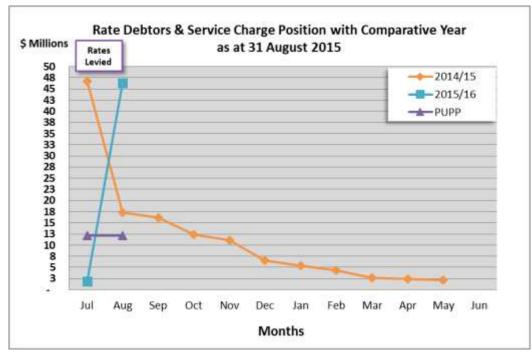
Debtors Schedule

The following table shows Trade Debtors which have been outstanding over 40, 60 and 90 days at the end of July. This also includes total Rates and Pilbara Underground Power (PUPP) Service Charges outstanding.

	2015	2015	Change	Of Current		
	August	July	%	Total %		
		Non Rate	Debtors			
Current	6,732,789	7,688,910	-12%	65%		
> 40 Days	3,287,740	279,823	1075%	32%		
> 60 Days	235,505	129,876	81%	2%		
> 90 Days	45,254	-	-	0%		
Total	10,301,289	8,098,609	27%	100%		
		Rates Debtors				
Total	46,268,518	1,941,796	2283%	100%		
	PUPP Debtors					
Total	12,161,701	12,130,895	0%	100%		

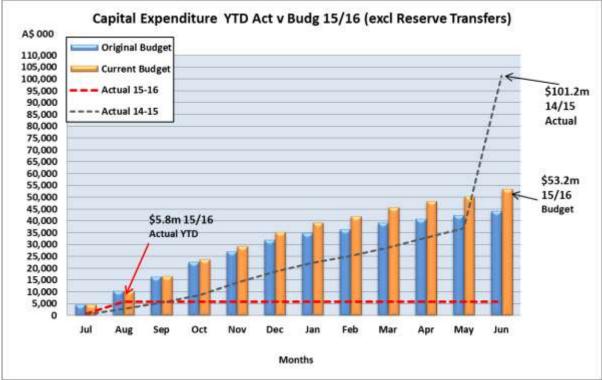
The balance of outstanding rates has increased due to levying of annual rates in August. The balance of outstanding PUPP charges has increased from July 2015 due to raising of an account credit. PUPP payments have been made on 96.9% of properties, with 73.9% paid in full and 26.1% paying by instalments.





Total Trade Debtors have increased by 27% or \$2.2M, primarily due to a timing difference relating to payment of a contribution to construction of the Dampier Community Hub received in September. Stringent debt collection on outstanding debts greater than 40 Days continued in line with Council policy. The following table shows outstanding balances for each ageing period for balances in excess of \$5,000.

Debtor	40 Days	60 Days	>90 Days	Comments
Alliance Airlines Pty Ltd	\$ 184,286.94		\$-	Letter of Demand sent on the 02/09/2015, this was
				followed up by a letter from CSL Legal on the 08/09/2015.
Frank Smith	\$-	\$-	\$41,593.20	Demolition charges for removal of damaged property after TC Christine. Charges have been registered against the property with the Registrar of Titles. Property is currently for sale and these costs will be recovered at settlement.
Karratha Country Club Inc	\$ -	\$ -	\$ 17,929.43	Annual membership subscriptions 2014, an agreement has been reached between Council and the Club to enter into a payment plan for the amount outstanding.
Star Struck Drama Workshops	\$-	\$ -	\$ 8,202.78	Community Centre Hire - Letter of Demand sent 13/11/2014 by CS Legal. General Procedure Claim served 06/03/2015.



Capital Expenditure

Significant capitalisation of assets occurred at the end of the 2014/15 financial year. These related to the recognition of gifted assets associated with the Wickham South, Baynton West and Nickol West developments as well as the transfer of control of road network assets from Main Roads, including Dampier Highway and Dewitt Road.

The Council's 2015/16 Capital Expenditure budget is \$53.2 million, the majority of which is associated with major projects including Dampier Community Hub, Karratha Airport terminal upgrade and infrastructure improvements. The following table shows that Council is currently 43% below budget in capital expenditure year to date.

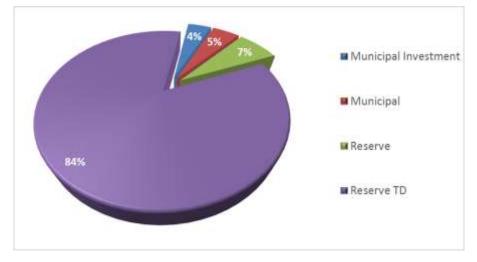
		YTD	An	nual	
	YTD				Annual
	Amended			Annual Orig	Amend
Asset Class	Budget	YTD Actual	Variance %	Budget	Budget
		31-Aug-15		30-J	un-16
Land	0	188	0%	0	0
Artwork	0	0	0%	0	0
Buildings	5,592,703	4,256,974	-24%	24,246,861	24,246,861
Equipment	57,500	24,655	-57%	117,500	117,500
Furn & Equip	66,076	2,460	-96%	386,026	386,026
Plant	293,000	169,932	-42%	3,399,000	3,399,000
Infrastructure	4,276,078	1,360,592	-68%	15,903,573	25,084,597
Totals	10,285,357	5,814,802	-43%	44,052,960	53,233,984

Further detail on these variances is included later in this report in the variance commentary by Program for the Rate Setting Statement.

Cash and Investments

Institution	Accounts	Balance 31 August 2015	Interest %	Investment Term	Maturity
WBC	Maxi Cash Reserve	4,745,759	1.70	At Call	
NAB	Reserve Term Deposit	21,389,763	3.53	9 months	Oct-15
BW	Reserve Term Deposit	10,247,619	3.25	7 months	Oct-15
BW	Reserve Term Deposit	5,057,270	2.95	2 months	Oct-15
BW	Reserve Term Deposit	5,057,270	2.95	2 months	Oct-15
NAB	Reserve Term Deposit	15,172,603	3.00	6 months	Oct-15
WBC	Municipal (Transactional)	3,266,552	1.51	At Call	
WBC	Maxi Cash Municpal	2,847,433	1.85	At Call	
N/A	Cash on Hand	18,705	0.00		
	Total	67,802,973			

* The balance of all Term Deposits includes interest accrued to 31 August 2015.



The Reserve Bank cash rate (overnight money market interest rate) remained unchanged at 2% during August. The Municipal funds held with Westpac Bank continue to earn 1.51% interest on balances between \$1,000,000 and \$5,000,000 in the everyday account and 1.85% on the Maxi-Direct Muni Account to maximise interest earnings. There were no investment maturities during the month of August.



Page 17

The liquidity graph for 2015/16 demonstrates a decrease in liquidity from July. This reduction is due to payment of high value creditor invoices, some which were related to Council's capital projects.

The financial statements for the reporting period are provided as an attachment in the form of:

- Rate Setting Statement;
- Operating Revenue and Expenses Variance Commentary by Nature & Type;
- Operating and Capital Variance Commentary by Program Area;
- Net Current Asset Position;
- Statement of Financial Position (Balance Sheet);
- Cash and Cash Equivalent Note;
- Schedule of Divisional Financial Activity.

LEVEL OF SIGNIFICANCE

Financial integrity is essential to the operational viability of the Council but also as the custodian of community assets and service provision. An ability to monitor and report on financial operations, activities and capital projects is imperative to ensure that financial risk is managed at acceptable levels of comfort.

The ability for the City of Karratha to remain financially sustainable is a significant strategy for a region that is continually under pressure from the resources industry, private enterprise and State Government obligations for the ongoing development of infrastructure and services.

COUNCILLOR/OFFICER CONSULTATION

Executives and Management have been involved in monthly reviews of their operational and departmental budgets and notifying the Financial Services team of trends and variances arising from their operational areas.

COMMUNITY CONSULTATION

No community consultation is required.

STATUTORY IMPLICATIONS

In accordance with the *Local Government Act 1995* and *Local Government (Financial Management) Regulations 1996*, a Statement of Financial Activity is required to be presented to Council as a minimum requirement.

Section 6.4 of the *Local Government Act 1995* provides for the preparation of financial reports.

In accordance with Regulation 34 (5), a report must be compiled on variances greater than the materiality threshold adopted by Council of \$50,000 or 10% whichever is the greater. As this report is composed at a program level, variance commentary considers the most significant items that comprise the variance.

POLICY IMPLICATIONS

The Council's financial reporting is prepared in accordance with Accounting Policy CF1. This is reviewed periodically to ensure compliance with legislative and statutory obligations.

FINANCIAL IMPLICATIONS

The report represents the financial position of the Council at the end of August 2015 with a current full year surplus budget position of \$8,390,958 (comprising \$58,285 unrestricted surplus and \$8,332,673 restricted surplus) and actual surplus position of \$63,895,057 (comprising \$55,562,384 unrestricted surplus and \$8,332,673 restricted surplus). The

restricted balance comprises PUPP service charges levied in 2014/15 and pending payment as at 30 June 2015 (either by instalment options or outstanding). The unrestricted surplus year to date reported of \$55,562,384 is largely due to transfers to and from reserve as well as timing differences relating to significant infrastructure projects and their related funding.

STRATEGIC IMPLICATIONS

This item is relevant to the Council's approved Strategic Community Plan 2012-2022 and Corporate Business Plan 2012-2016. In particular the Operational Plan 2015-2016 provided for this activity:

Our Program: 4.d.1.3 Provide transparent and accountable financial information required by the Local Government Act, Code of Accounting Practice, Australian Accounting Standards and Local Government Regulations

Our Services: 4.d.1.3.1 Prepare the Financial Statements and Reports to Council.

RISK MANAGEMENT CONSIDERATIONS

Astute financial management backed by strong internal controls, policies and monitoring will ensure risks are assessed regularly and managed appropriately. Expenditure and revenue streams are monitored against approved budgets by management and the financial team with material variances being reported. It is incumbent on all managers that any perceived extraordinary variances that have, or likely to have, occurred are escalated immediately for consideration by Executive and/or Council.

IMPACT ON CAPACITY

There is no impact on capacity or resourcing to carry out the Officer's recommendation.

RELEVANT PRECEDENTS

This is a routine process alerting Council of the current financial position of the City of Karratha.

VOTING REQUIREMENTS

Simple Majority

OPTIONS:

Option 1

As per the Officer's recommendation.

Option 2

That Council by SIMPLE Majority pursuant to Section 6.4 of the *Local Government Act* 1995 and Regulation 34 of the *Local Government (Financial Administration) Regulations* 1996 RESOLVES to:

- 1. RECEIVE the Financial Reports for the financial period ending 31st August 2015; and
- 2. APPROVE the following actions:
 - a) _____
 - b) _____

Option 3

That Council by SIMPLE Majority pursuant to Section 6.4 of the *Local Government Act 1995* and Regulation 34 of the *Local Government (Financial Administration) Regulations 1996* RESOLVES to NOT RECEIVE the Financial Report for the financial period ending 31st August 2015.

CONCLUSION

Council is obliged to receive the monthly financial reports as per statutory requirements. Details in regards to the variances and the commentary provided are to be noted as part of the report.

OFFICER'S RECOMMENDATION

That Council by SIMPLE Majority pursuant to Section 6.4 of the *Local Government Act* 1995 and Regulation 34 of the *Local Government (Financial Administration)* Regulations 1996 RESOLVES to RECEIVE the Financial Reports for the financial period ending 31st August 2015.

City of Karratha							
Notes To And Forming Part Of The	Financial Sta	atements					
for the period ending 31 August 20							
	Original Budget	Amended Budget	Budget YTD	Actual YTD	Material Variance >=10%	\$50,000 or more	2014/15
	\$	\$		\$	%	\$	\$
Operating Revenue And Expenses Classified							
According To Nature And Type							
Revenues from Operations							
Rates	41,263,058	41,263,058	40,798,485	40,721,852	-	(76,633)	40,113,562
Fees and Charges	44,906,454	44,906,454	8,491,896	7,994,101	-	(497,795)	74,452,629
Operating Grant, Subsidies and						-	
Contributions	10,755,868	10,755,868	3,605,602	3,824,444	-	218,842	77,576,298
Interest Earned	3,333,891	3,333,891	479,015	422,163	-11.87%	(56,852)	3,576,356
Proceeds/Realisation	0	0	0	119,114	-	119,114	0
All Other	500,239	500,239	45,052	386,414	757.71%	341,362	2,633,867
Total	100,759,510	100,759,510	53,420,050	53,468,088	-	-	198,352,712
Expenses from Operations							
Employee Costs	(36,502,549)	(36,502,549)	(5,644,350)	(5,048,214)	-10.56%	596,136	(33,608,639
Materials and Contracts	(25,355,482)	(26,932,214)	(3,513,179)	(2,610,247)	-25.70%	902,932	(31,298,837
Utilities (gas, electricity, water etc)	(3,793,942)	(3,793,942)	(530,761)	(248,068)	-53.26%	282,693	(3,946,514
Interest Expenses	0	0	0	0		-	0
Depreciation	(11,116,452)	(11,116,452)	0	0		-	(12,711,352)
Insurance Expenses	(1,396,264)	(1,396,264)	(3,350)	(1,800)	-46.27%	-	(1,606,065
Other Expenses	(3,458,421)	(3,446,421)	(679,215)	(388,774)	-42.76%	290,441	(3,891,514
Total	(81,623,110)	(83,187,842)	(10,370,855)	(8,297,102)		2,073,753	(87,062,922)
Non Operating Grants, Subsidies and							
Contributions	23,018,202	21,704,493	3,796,264	4,049,528	-	253,264	9,313,340
Profit On The Sale Of Assets	39,058	39,058	0	0	-	-	91,170
Loss On Asset Disposal	(30,420)	(30,420)	(3,262)	0	-	-	(653,689
Fair value adjustments to finacial assets at fair		. ,					
value through profit or loss	-	-	-	-	-	-	(57,730
Change In Net Assets From Operations	42,163,240	39,284,799	46,842,197	49,220,513			119,982,881

In accordance with the materiality threshold adopted by Council for the reporting of variances in Operating Revenue and Expenses classified according to nature and type, the following comments are made to provide an explanation of these variances. Further detail is provided later in this report in the variance commentary by Program for the Rate Setting Statement.

Variance Commentary by Nature & Type

Revenues from Operations	Material \	Significant Items				
Interest Earned	-11.87%	56,852	56,852	▼	Various Reserves under budget in interest due to delays in processing end of financial year transfers	
All Other	757.71%	341,362	158,000		Over budget in Contributions-Parks & Gardens	
			150,223		Over budget in Insurance Contributions Cash Settlement Monies Capital	
Expenses from Operations	Material \	/ariance			Significant Items	
Employee Costs	-10.56%	596,136	335,947	▼	Various underspends across different programmes.	
			118,501	▼	Under budget in Employment Costs- Karratha Leisureplex	
			75,275	▼	Under budget in Employment Costs-RAC	
			66,413	▼	Under budget in Employment Costs-Fleet & Plant	
Materials and Contracts	-25.70%	902,932	235,826	▼	Various underspends across different programmes.	
			101,000	▼	Under budget in Roebourne/Wickham Community Activities	
			95,739	▼	Under budget in Office Expenses-Corp Services Admin	
			89,753	▼	Under budget in Kta Airport - Airside Mtce Exp	
			87,778	▼	Under budget in Wickham Recreation Facility Grounds-Oval & Hardcourt Mtce	
			77,020	▼	Under budget in Community Bus (Public Transport Project)	
			56,776	▼	Under budget in Street Sweeping	
			55,451	▼	Under budget in Refuse Site Maintenance - 7 Mile (Dom/Comm)	
			54,945	▼	Under budget in Red Earth Arts Festival - Expense	
			50,000	▼	Under budget in Roebourne Cctv & Lighting	
Utilities	-53.26%	282,693	140,121	▼	Various underspends across different programmes.	
			75,915	▼	Under budget in Karratha Leisureplex-Op Costs	
			66,657	▼	Under budget in Power	
Other Expenses	-42.76%	290,441	226,316	▼	Various underspends across different programmes.	
			64,125	▼	Under budget in Cont Roebourne Tourist Bureau	

City of Karratha							
Rate Setting Statement							
for the period ending 31 August 2015							
for the period ending of August 2010					Material		Impact
Rate Setting Statement	Original Budget	Amended Budget	Year to Date Budget	Year To Date Actual	Variance	\$50,000 or more	on
nue ouring ouromone	\$	\$	\$	\$	%	\$	Surprus
Operating							
Revenues (Sources)							
General Purpose Funding (excluding Rates)	6,663,088	6,663,088	1,542,261	836,611	-45.75%	(705,650)	Ŷ
Governance	252,530	252,530	35,861	62,406	74.02%	-	
Law, Order And Public Safety	547,365	547,365	293,265	81,898	-72.07%	(211,367)	
Health	165,200	165,200	45,750	53,653	17.27%	-	
Education and Welfare	58,920	58,920	9,820	27,077	175.74%	-	
Housing	1,269,099	1,269,099	903,209	80,664	-91.07%	(822,545)	÷
Community Amenities	19,953,978	17,468,978	4,984,957	4,075,760	-18.24%	(909,197)	
Recreation And Culture	20,400,565	21,204,594	2,769,679	7,258,922	162.09%	4,489,243	1
Transport	32,794,777	33,162,039	5,697,437	3,948,822	-30.69%	(1,748,615)	÷
Economic Services	442,790	442,790	134,690	165,894	23.17%	-	A
Other Property And Services	5,400 82,553,712	5,400 81,240,003	900 16,417,829	204,056 16,795,764	-	203,156 377,935	Ŷ
Exponses (Applications)	02,953,112	01,240,003	10,417,029	10,190,104	-	311,935	
Expenses (Applications) General Purpose Funding	(3 705 500)	(2 705 500)	(64.400)	(26 450)	-33.53%		
General Purpose Funding Governance	(3,795,500) (3,827,503)	(3,795,500) (3,557,235)	(54,400) (420,258)	(36,159) (377,504)		-	
Law, Order And Public Safety	(1,722,225)	(1,722,225)	(308,471)			114,202	Ŷ
Health	(1,275,319)	(1,275,319)	(220,564)	(203,764)			
Education and Welfare	(181,526)	(181,526)	(17,945)	(17,761)		-	
Housing	(474,793)	(474,793)	15,766	(88,203)		(103,969)	÷
Community Amenities	(14,741,963)	(14,741,963)	(2,358,593)	(1,514,279)		844,314	Ŷ
Recreation And Culture	(31,046,909)	(32,881,909)	(4,802,226)	(3,848,665)		953,561	Ŷ
Transport	(21,461,286)		(2,066,812)	(1,762,198)		304,614	Ŷ
Economic Services	(2,893,856)	(2,893,856)	(538,550)	(330,670)		207,880	Ŷ
Other Property And Services	(232,650)	(232,650)	397,936	77,727	-80.47%	(320,209)	
	(81,653,530)	(83,218,262)	(10,374,117)	(8,295,746)	-20.03%	2,078,371	
Capital						-	
Revenue						-	
Proceeds From Disposal Of Assets	841,000	841,000	124,000	119,114	-	-	
Tsf From Aerodrome Reserve	693,655	693,655	-	2,424,134	-	2,424,134	Î
Tsf From Royalties for Regions Reserve	-	-	-	-	-	-	
Tsf From Plant Replacement Reserve	766,000	766,000	-	-	-	-	
Tsf From Infrastructure Reserve	2,245,744	3,204,447	-	1,827,585	-	1,827,585	1
Tsf From Partnership Reserve	18,870,646	18,870,646	676,000	2,158,500	219.30%	1,482,500	Ŷ
Tsf From Waste Management Reserve	49,222	49,222	-	-	-	-	
Tsf From Housing Reserve Tsf From Public Open Space Reserve	-	-	-	-	-	-	
Tsf From Aged Persons Homes Reserve	75.920	75.920	-	-	-	-	
Tsf From Dampier Drainage Reserve	-	-	-	-	-	-	
Tsf From Walkington Theatre Reserve	-	-	-	-	-	-	
Tsf From Junior Sport Reserve	-	-	-	-	-	-	
Tsf From Workers Comp Reserve	-	-	-	-	-	-	
Tsf From Employee Entitlements Reserve	-	-	-	-	-	-	
Tsf From CommunityDevelopmentReserve	325,000	325,000	325,000	-	-100.00%	(325,000)	÷
Tsf From Mosquito Control Reserve	-	-	-	-	-	-	
Tsf From Medical Services Assistance Reserve	-	-	-	-	-	-	
Tsf From Carry Forward Budget Reserve	363,384	2,848,384	-	1,456,253	-	1,456,253	1
Tsf From Restricted Funds Reserve	-	-	-	-	-	-	
Tsf From History & Cultural Publications	-	-	-	-	-	-	
Tsf From Pilbara Underground Power Reserve	3,600,000	3,600,000	-	-			
Restricted Funds Utilised	-	-	-	-	-	-	
Tsf From Restricted Cash Unspent Grants/Contributions	-	-	-	-	-	-	
New Loans Raised	-	-	-	-	-	-	
Other Loan Principal Income Repayments Of Self Supporting Loans	237,260	237,260	-	-	-	-	
Repayments Of Self Supporting Loans Repayments Of Interest Free Loans To Local Groups	6,166	6,166	-	-	-	-	
repaymenta or intereact ree Loans to Local Ol0005	-	-	-	-	-	-	

Rate Setting Statement							
for the period ending 31 August 2015							
_	Original Budget	Amended Budget	Year to Date Amended Budget	Year To Date Actual	Material Variance >=10%	\$50,000 or more	Impact on Surplus
Rate Setting Statement	\$	\$	\$	\$	%	\$	
Expenses							
Purchase Of Assets - Land	-	-	-	(188)	-	-	
Purchase Of Assets - Artwork	-	-	-	-	-	-	-
Purchase Of Assets - Buildings	(24,247,855)	(24,247,855)	(5,592,703)		-23.88%	1,335,729	
Purchase Of Assets - Equipment	(117,500)	(117,500)	(57,500)	,	-57.12%	-	
Purchase Of Assets - Furniture & Equipment	(386,026)	(386,026)	(66,076)	(2,460)	-96.28%	63,616	1
Purchase Of Assets - Plant	(3,399,000)	(3,399,000)	(293,000)		-42.00%	123,068	1
Purchase Of Assets - Infrastructure	(15,903,573)	(25,084,597)	(4,276,078)	(1,360,592)	-68.18%	2,915,486	1
Loan Principal Repayments	-	-	-	-	-	-	
Tsf To Aerodrome Reserve	(171,168)	(171,168)	(28,528)	(16,219)	-43.15%	-	
Tsf To Dampier Drainage Reserve	(10,000)	(10,000)	-	-	-	-	
Tsf To Plant Replacement Reserve	(1,234,856)	(1,234,856)	(15,418)	(7,905)	-48.73%	-	
Tsf To Walkington Theatre Reserve	(1,032)	(1,032)	(172)	(135)	-21.74%	-	
Tsf To Workers Compensation Reserve	(85,878)	(85,878)	(3,874)	(2,662)	-31.29%	-	
Tsf To Royalties for Regions Reserve	-	-	-	-	-	-	
Tsf To Infrastructure Reserve	(13,863,191)	(13,863,191)	(138,477)	(117,057)	-15.47%	-	
Tsf To Partnership Reserve	(10,217,192)	(10,217,192)	(4,018,216)	(43,006)	-98.93%	3,975,210	
Tsf To Waste Management Reserve	(551,604)	(551,604)	(91,934)	(84,824)	-	-	
Tsf To Housing Reserve	(11,028)	(11,028)	-	(675)	-	-	
Tsf To Aged Persons Home Reserve	-	-	-	(349)	-	-	
Tsf To Junior Sport Reserve	-	-	-	-	-	-	
Tsf To Public Open Space Reserve	-	-	-	-	-	-	
Tsf To Mosquito Control Reserve	(762)	(762)	(32)	(27)	-15.41%	-	
Tsf To History & Cultural Publications Reserve	-	-	-	-	-	-	
Tsf To Employee Entitlements Reserve	(2,349,594)	(2,349,594)	(13,824)	(13,885)	-	-	
Tsf To Community Development Reserve	(161,784)	(161,784)	(1,964)		-	-	
Tsf To Pilbara Underground Power Reserve	(4,833,085)	(4,833,085)	(62,166)		-	-	
Tsf To Medical Services Assistance Package Reserve	(57,588)	(57,588)	(1,598)	(1,258)	-21.29%	-	
Tsf To Carry Forward Budget Reserve	(9,314,000)	(668,954)	-	-	-	-	
Tsf To Restricted Funds Reserve	-	-	-	-	-	-	
Interest Free Loan Principal	-	-	-	-	-	-	
Tsf of Unbudgeted Muni Restricted Cash	-	-	-	-	-	-	
Income Set Aside As Restricted Funds	-	-	-	-	-	-	
	(86,916,716)	(87,452,694)	(14,661,560)	(6,166,964)	-57.94%	8,494,596	
Adjustment For Non Cash Items	(,,,0)	(, , , , , , , , , , , , , , , , , , ,	,,,,,,,,,,,,,,,,,,,,,,,,,,,,,,,,,,,,,,,	(, , , , , , , , , , , , , , , , , , ,	2	.,,	
Depreciation	11 116 452	11,116,452	-	-	-		
-	11,116,452	11,110,452	-	-	-	-	
Movement in Employee Benefit Provisions	-	-	-	-	-	-	
	-		-	-	-	-	Ŷ
Movement in Accrued Salaries & Wages Movement in Deferred Pensioner Rates	-	-	-	(1,078,772)	-	(1,078,772)	
(Profit) / Loss On Disposal Of Assets	(8,638)	(8,638)	(8,638)	- 0	-100.00%	-	
	11,107,814	11,107,814	(8,638)			(1,070,134)	
	10.400.000	40.400.000	40.400.000	10.100.000			
Restricted Balance BFWD - Pilbara Underground Power	12,499,009	12,499,009	12,499,009	12,499,009	-	-	
Unrestricted Surplus Brought Forward 1 July	1,434,330	1,434,330	1,434,330	1,434,330	-	-	
Amount Raised From Rates	41,263,058	41,263,058	40,798,485	40,721,852	-	(76,633)	
Restricted Balance - Pilbara Underground Power	8,332,673	8,332,673	8,332,673	8,332,673			

In accordance with the materiality threshold adopted by Council for the reporting of variances by program in the Rate Setting Statement, the following comments are made to provide an explanation of these variances.

Variance Commentary by Program

Revenues from Operations	Material	/ariance		Significant Items
General Purpose Funding	-45.75%	705,650	405,141	▼ Financial Assistance Grant-Advance Payment of 2015/16 FAG
3		,	-	Rates Installment Charges-Due to annual rates being levied later the due date is September rather than August. We anticipate the same
			54,922	value of revenue but a month later. Interim Rates-Due to annual rates being levied later interim rates are
Law, Order and Public Safety	-72.07%	211,367	168,415	DFES Contrib - Bushfire Units-addition of training room not approved
	12.0170	211,007	90,350	DFES in ESL Grant funding. DFES Contrib - Karratha SES-Funding being provided quarterly
Housing	-91.07%	822,545	820,053	Installments Grants & Contributions - Corporate Services Admin - PRC
Community Amenities	-18.24%	909,197	637,380	 reimbursement via CLGF funding relating to Karratha LazyLands Contributions - Effluent System Upgrades-Portion of RfR funds from
			122,032	 WaterCorp received in 14/15. Industrial/Commercial Refuse Disposal Fees-Less commercial waster received than forecast
			78,298	Contaminated Waste Disposal Fees-Less contaminated waste
			50,000	Contributions to Strategic Planning Office
Recreation and Culture	162.09%	#######################################	3,000,000	▲ Rio Tinto and KCC Contrib-Dampier Community Hub-R4R income raised earlier than budgeted
			525,000	programs received 2 months in advance.
			343,317	received one month late from June and final payment received early.
			219,998	Red Earth Arts Festival - Income-Sponsorship payments received in advance.
			158,000	Contributions-Parks & Gardens-Cattrall Park Reinstatement RFQ to be released September.
			145,426	Special Youth Projects Income. NAIDOC Week Income
Transport	-30.69%	###########		■ NAIDOC Week Income Local Govt Programs - Road Projects Grants-Coolawanyah Road has been completed early September which now enables City to claim the
Other Property and Services	22572.92%	203,156	150,223	balance of the grant. Insurance Contributions Cash Settlement Monies Capital-Timing ▲ difference - final reimbursement relating to Cyclone Christine, no
Expenses from Operations	Material	/ariance		further reimbursements to be received Significant Items
Law, Order and Public Safety	-37.02%	114,202	50,000	Roebourne Cctv & Lighting-Project still to commence - due to RFQ
Housing	-659.45%	103,969	103,969	exceeding budget, scope of works is being reviewed
Community Amenities	-35.80%	844,314	336,987	▲ Various underspends in salaries, wages and overheads across sites and allocations
			164,363	Refuse Site Maintenance - 7 Mile (Dom/Comm)
			94,228	overexpenditure in employment costs and overneads
			76,129	employment costs and overneads
			58,594	▲ Wickham Transfer Station Costs-Offset by overexpenditure in employment costs and overheads
			57,237	Drainage Maintenance-Minimal works undertaken YTD. Main program commencing October - December period.
			56,776	Cashflow to be adjusted in Budget review
Recreation and Culture	-19.86%	953,561	306,339	Various underspends across Recreation Facilities, Community Engagement, Leisure Services and Information Services.
			131,327	Employment Costs-Karratha Leisureplex Roebourne/Wickham Community Activities
			,	Koebourne/Wickham Community Activities Karratha Leisureplex-Op Costs
				▲ Community Bus (Public Transport Project)
				▲ Employment Costs-RAC
				Wickham Recreation Facility Grounds-Oval & Hardcourt Mtce-
			67,710	Planned upgrade works to Oval irrigation to commence once Rio pump station is completed and commissioned in Oct.
			54,945	are still being incurred. Final cost on track
			52,181	Employment Costs-Community Development

Page 25

Expenses from Operations	Material	Significant Items					
Transport	-14.74%	304,614	89,042		Kta Airport - Airside Mtce Exp-Electrical works, RWY friction testing \$12K, RPT line marking rescheduled to Sep/Oct.		
			69,507		Employment Costs-Fleet & Plant-Fleet & Plant Department currently not operating at full staff capacity.		
			66,657		Power-Timing issue - no invoice received to date. Expecting July invoice to be received and posted in September.		
			50,329		Kta Airport-Landside Mtce Exp-Airport road works and kerb works rescheduled to Sep/Oct.		
Economic	-38.60%	207,880	143,755		Various underspends in the Tourism, Town Beautification, Camping, Events and Festivals and Building Control programs		
			64,125		Cont Roebourne Tourist Bureau		
Other Property and Services	-80.47%	320,209	166,654		Less Plant Expenses Allocated-Depreciation not yet applied for July or August as 2014/15 audit not yet finalised		
			154,556	•	Less Allocated To Works.		
Capital Revenue	Material	Variance			Significant Items		
Transfer From Partnership Reserve	219.30%	1,482,500	1,482,500		Transfer from Partnership Reserve-Transferred funds earlier for DCH Pindan claim.		
Transfer From Community Development Reserve	-100.00%	325,000	325,000	▼	Transfer from Community Development Reserve		
Capital Expenses	Material	Variance		Significant Items			
Purchase of Assets - Buildings	-23.88%	1,335,729	525,174	•	Karratha Airport Terminal Expansion Project-Payment of July Progress Claim was delayed due to contractor administration errors. Subsequent progress claims are on track, cash flow to be updated at budget review		
			482,107	•	DCH Capital-Buildings-Progress Claim to be paid in July was delayed to August causing August payment to be delayed to September, to be recitified in budget review		
			163,791	•	Karratha Arts & Community Precinct-Design development was budgeted to be paid in August. Payment has not been processed as the Design Development detail is not complete		
			109,395		Karratha Leisureplex-Delay in delivery of the Generator Load tester, now to be paid in September		
Purchase of Assets - Furniture & Equipment	-96.28%	63,616	56,985		Purchase Computer Equipment.		
Purchase of Assets - Plant	-42.00%	123,068	120,000		Purchase - Plant-P8823 originally CFWD to August 2015, however was delivered and paid for in June 2015.		
Purchase of Assets - Infrastructure	-68.18%	2,915,486	1,597,045		Rrg-Coolawanyah Rd-Works almost completed with accounts aligned to progress payments.		
			400,000	▲	Searipple Road Bridge-invoice for accrued work yet to be received		
			283,731	•	Skate Park Program-Defects to be recitified before final payment is made		
			130,027		Footpath Lighting Upgrade-Carry forward works from 14/15 completed in September.		
			121,600	•	Karratha Foreshore Manangement Plan-\$16,713 committed to design. Finalising concept designs in September with a view to construction after procurement proceeses are compete thereafter.		
			77,414		Roebourne Wittenoom Rd-Gravel Resheeting-Works two weeks later than programed and is now completed.		
			76,584		Water Infrastructure Upgrades-Karratha Airport-Final payment to contractor posted September, to be updated at budget review.		
Tsf to Partnership Reserve	-98.93%	3,975,210	3,951,526		Transfer to Partnership Reserve-R4R \$3M unpaid to date, \$951K received in Muni- transferred in September.		

City of Karratha

Notes to the Financial Statements for the period ending 31 July 2015

Note 1. Net Current Assets	Note	Year to Date Actual	Annual Report Brought Forward 1 July
		\$	\$
Current Assets			
Cash and Cash Equivalents - Unrestricted		6,132,690	1,290,464
Cash and Cash Equivalents - Restricted (Trust)		3,270,301	2,600,906
Cash and Cash Equivalents - Restricted - Reserves		69,389,554	84,089,304
Cash - Restricted Unspent Grants/Contributions		0	4,918
Cash - Restricted Unspent Loans		0	0
Trade and Other Receivables	1	67,965,936	27,401,442
Land held for Resale - Development Costs		524,439	524,251
Inventories		424,694	488,186
Total Current Assets		147,707,613	116,399,471
Current Liabilities			
Trade and Other Payables		3,533,607	16,318,915
Trust Liabilities		3,426,198	2,740,006
Bank Overdraft		0,120,100	_,: :0,000
Current Portion of Long Term Borrowings		0	0
Current Portion of Provisions		3,750,144	3,750,144
Total Current Liabilities		10,709,949	22,809,065
		10,100,010	22,000,000
Net Current Assets		136,997,664	93,590,407
Less			
Cash and Cash Equivalents - Restricted - Reserves		(69,389,554)	(84,089,304)
Loan repayments from institutions		232,215	232,215
Movement in Accruals (Non-Cash)		0	485,034
Land Held for Resale		(524,439)	0
Cash - Restricted Unspent Grants/Contributions		0	4,918
Restricted Balance - Pilbara Underground Power		(12,499,009)	0
Add back			
Current Loan Liability		0	0
Cash Backed Employee Provisions		3,786,466	2,302,189
Current Provisions funded through salaries budget		(3,040,959)	537,567
Net Current Asset Position		55,562,384	13,063,025
Note Explanation:			
 Total Trade and Other Receivables Total Rates Debtors Outstanding 	21,697,418 46,268,518		

City of Karratha

Statement of Financial Position for the period ending 31 August 2015

Note 2: Statement of Financial Position	2015/16 \$	2014/15 \$
Current Assets	Ŧ	Ŧ
Cash On Hand	18,705	18,705
Cash and Cash Equivalents - Unrestricted	6,113,985	1,271,759
Cash and Cash Equivalents - Restricted (Trust)	3,270,301	2,600,908
Cash and Cash Equivalents - Restricted (Unspent Grants/Cont.)	0	4,918
Cash and Cash Equivalents - Restricted (Reserves/Muni)	69,389,554	84,089,304
Trade and Other Receivables	67,965,936	27,401,442
Inventories	949,132	1,012,437
Total Current Assets	147,707,613	116,399,473
Non-Current Assets		
Trade and Other Receivables	547,812	547,812
Property, Plant and Equipment	202,412,475	213,137,211
Infrastructure	532,452,066	515,914,073
Total Non-Current Assets	735,412,353	729,599,096
Total Assets	883,119,967	845,998,569
Current Liabilities		
Bank Overdrafts	0	0
Trade and Other Payables	3,533,607	16,318,915
Trust Liabilities	3,426,198	2,740,006
Long Term Borrowings	0	0
Provisions	3,750,144	3,750,144
Total Current Liabilities	10,709,949	22,809,065
Non-Current Liabilities		
Long Term Borrowings	0	0
Provisions	705,663	705,663
Total Non-Current Liabilities	705,663	705,663
Total Liabilities	11,415,613	23,514,728
Net Assets	871,704,354	822,483,841
Equity		
Accumulated Surplus	420,064,498	355,610,405
Revaluation Surplus	381,507,840	381,507,840
Reserves	70,132,016	85,365,595
Total Equity	871,704,354	822,483,841

City of Karratha Statement Of Financial Activity for the period ending 31 August 2015

Note 3: Cash and Cash Equivalents	2015/16
	\$
Unrestricted Cash	
Cash On Hand	18,705
Westpac on call	6,113,985
Term deposits - Westpac / WATC	0
Term deposit - Westpac	0
	6,132,690
Restricted Cash	
Reserve Funds	69,389,554
Restricted Unspent Grants	0
Westpac - Trust	3,270,301
	72,659,855
Total Cash	78,792,545

Note 4				
City of Karratha				
Notes To And Forming Part Of The Financial Stateme	nts			
by Divisions by Activities				
for the period ending 31 August 2015				
	2015/2016	2015/2016	2015/2016 Year	2015/2016
	Budget	Amended	To Date Budget	Actual To Date
	\$	\$	\$	\$
Note: Material Variance is Year to Date Amended Budget to Year to Date A	ctual (=> 10% or	=> \$50,000)		
EXECUTIVE SERVICES				
Net (Cost) Revenue to Council for Members of Council	(696,912)	(696,912)	(123,185)	(87,900)
Net (Cost) Revenue to Council for Executive Admin	(750,002)	(750,002)	(118,014)	(119,832)
CORPORATE SERVICES				
Net (Cost) Revenue to Council for Rates	38,260,511	38,260,511	41,162,938	40,894,153
Net (Cost) Revenue to Council for General Revenue	(12,188,601)	(12,188,601)	687,393	1,878,431
Net (Cost) Revenue to Council for Financial Services	(2,195,397)	(2,195,397)	(333,959)	(330,335)
Net (Cost) Revenue to Council for Corporate Services Admin	7,163,390	7,361,390	964,599	1,212,226
Net (Cost) Revenue to Council for Human Resources	(1,841,611)	(1,841,611)	(308,075)	(344,657)
Net (Cost) Revenue to Council for Governance & Organisational Strategy	(1,378,284)	(1,378,284)	(215,390)	(159,531)
Net (Cost) Revenue to Council for Inform ation Services	(1,908,937)	(1,908,937)	(389,168)	(359,913)
Net (Cost) Revenue to Council for Television & Radio Services	(13,566)	(13,566)	(102)	(148)
Net (Cost) Revenue to Council for Business Improvement Process	(15,800)	(15,800)	0	0
Net (Cost) Revenue to Council for Staff Housing	901,019	901,019	920,527	(13,003)
Net (Cost) Revenue to Council for Public Affairs	(574,932)	(574,932)	(106,316)	(87,658)
COMMUNITY SERVICES				
Net (Cost) Revenue to Council for Rio Tinto Partnership	16,086,600	16,086,600	(2,934,405)	5,503,988
Net (Cost) Revenue to Council for Aged Persons Housing	75,920	75,920	75,920	0
Net (Cost) Revenue to Council for Community Development	(2,355,151)	(2,355,151)	(429,208)	(226,618)

COMMUNITY SERVICES				
Net (Cost) Revenue to Council for Rio Tinto Partnership	16,086,600	16,086,600	(2,934,405)	5,503,988
Net (Cost) Revenue to Council for Aged Persons Housing	75,920	75,920	75,920	0
Net (Cost) Revenue to Council for Community Development	(2,355,151)	(2,355,151)	(429,208)	(226,618)
Net (Cost) Revenue to Council for Youth Developm ent	127,100	127,100	(10,150)	183,955
Net (Cost) Revenue to Council for Other Culture	(109,243)	(109,243)	(16,622)	25,100
Net (Cost) Revenue to Council for Arts & Culture Program	(152)	(152)	0	0
Net (Cost) Revenue to Council for Community Sponsorship	(911,425)	(911,425)	264,470	77,474
Net (Cost) Revenue to Council for Daycare Centres	(68,389)	(68,389)	(8,125)	(7,945)
Net (Cost) Revenue to Council for Child Health Clinics	(18,022)	(18,022)	(1,926)	(1,773)
Net (Cost) Revenue to Council for Karratha Entertainment Centre	(52,222)	(52,222)	(8,686)	2,027
Net (Cost) Revenue to Council for Karratha Aquatic Centre	0	0	0	0
Net (Cost) Revenue to Council for Roebourne Aquatic Centre	(732,423)	(732,423)	(230,728)	(38,618)
Net (Cost) Revenue to Council for Libraries	(1,636,867)	(1,636,867)	(258,348)	(256,226)
Net (Cost) Revenue to Council for Cossack Operations	(699,616)	(699,616)	(69,028)	(53,708)
Net (Cost) Revenue to Council for Ovals & Hardcourts	(966,077)	(966,077)	(216,250)	(163,496)
Net (Cost) Revenue to Council for Karratha Bowling & Golf	(699,991)	(772,259)	(123,674)	(87,291)
Net (Cost) Revenue to Council for Pavilions & Halls	(1,338,381)	(1,338,381)	(124,131)	(124,227)
Net (Cost) Revenue to Council for Leisure Projects	(1,264,690)	(1,264,690)	(570,668)	21,188
Net (Cost) Revenue to Council for Playgrounds	(471,976)	(471,976)	(43,662)	(63,044)
Net (Cost) Revenue to Council for Medical Services	58,465	58,465	13,320	17,058
Net (Cost) Revenue to Council for Other Buildings	(91,451)	(91,451)	(8,326)	(18,274)
Net (Cost) Revenue to Council for The Youth Shed	(1,203,674)	(1,203,674)	(184,173)	(182,998)
Net (Cost) Revenue to Council for Youth Centres	(3,876)	(3,876)	(646)	(1,178)
Net (Cost) Revenue to Council for Karratha Leisureplex	(5,384,214)	(5,384,214)	(792,282)	(577,927)
Net (Cost) Revenue to Council for Pam Buchanan Family Centre	(88,876)	(88,876)	(12,295)	371
Net (Cost) Revenue to Council for Events & Festivals	(1,116,136)	(1,116,136)	(523,936)	495,152
Net (Cost) Revenue to Council for Dampier Community Hub	(13,178,086)	(13,178,086)	(2,010,203)	(1,533,554)
Net (Cost) Revenue to Council for Other Buildings (Leisure)	52,150	52,150	0	0
Net (Cost) Revenue to Council for Wickham Recreation Precinct	(583,502)	(583,502)	613,851	774,262
Net (Cost) Revenue to Council for Wickham Community Hub	612,608	612,608	(81,306)	(43,808)

Notes To And Forming Part Of The Financial Statem	ents			
by Divisions by Activities				
for the period ending 31 August 2015				
	2015/2016 Budget	2015/2016 Amended	2015/2016 Year To Date Budget	2015/2016 Actual To Date
DEVELOPMENT & REGULATORY SERVICES	(700.040)	(700.040)	(20.520)	(44.400
Net (Cost) Revenue to Council for Emergency Services	(763,610)	(763,610)	(39,529)	(41,133
Net (Cost) Revenue to Council for Ranger Services	(1,257,307)	(1,257,307)	(193,284)	1
Net (Cost) Revenue to Council for Tourism Visitors Centres	(727,720)	(727,720)		
Net (Cost) Revenue to Council for Community Safety	(225,910)	(225,910)		15,686
Net (Cost) Revenue to Council for Economic Development	(467,492)	(467,492)	· · · · · ·	• •
Net (Cost) Revenue to Council for Camping Grounds	75,684	75,684	40,584	45,922
Net (Cost) Revenue to Council for Building Control	(451,062)	(451,062)		4 -
Net (Cost) Revenue to Council for Health Services	(1,005,815)	(1,005,815)	,	· ·
Net (Cost) Revenue to Council for Town Planning	(1,411,291)	(1,411,291)		
Net (Cost) Revenue to Council for Strategic Planning	(1,434,044)	(1,434,044)		
Net (Cost) Revenue to Council for Development Services	(53,600)	(53,600)	(6,100)	(3,828
INFRAS TRUCTURE SERVICES				
Net (Cost) Revenue to Council for Depots	(1,014,524)	(1,014,524)	(230,138)	(184,346
Net (Cost) Revenue to Council for Public Services Overheads	1,116,413	1,116,413	205,474	189,488
Net (Cost) Revenue to Council for Fleet & Plant	3,481	3,481	41,092	17,408
Net (Cost) Revenue to Council for Roads & Streets	(4,051,115)	(4,021,831)	4 · · · · ·	
Net (Cost) Revenue to Council for Parks & Gardens	(1,604,655)	(1,604,655)	(262,909)	(5,204
Net (Cost) Revenue to Council for Drainage	(752,387)	(752,387)		4 -
Net (Cost) Revenue to Council for Footpaths & Bike Paths	(1,277,200)	(1,277,200)		· ·
Net (Cost) Revenue to Council for Effluent Re-Use Scheme	(239,736)	(437,736)		(89,859
Net (Cost) Revenue to Council for Cemeteries	(151,881)	(151,881)		
Net (Cost) Revenue to Council for Public Toilets	(402,892)	(402,892)	1 7	
Net (Cost) Revenue to Council for Beaches, Boat Ramps, Jetties	(1,456,769)	(1,456,769)		6,411
Net (Cost) Revenue to Council for Town Beautification	(4,542,436)	(4,542,436)	1 7	(51,895
Net (Cost) Revenue to Council for Bus Shelters	(127,000)	(127,000)	(47,000)	(41,505
Net (Cost) Revenue to Council for Private Works & Reinstatements	0	0	0	0
Net (Cost) Revenue to Council for Works Overheads	243,867	243,867	115,847	195,359
Net (Cost) Revenue to Council for Parks & Gardens Overheads	1,023,529	1,023,529	191,617	159,665
Net (Cost) Revenue to Council for Disaster Preparation & Recovery	(284,140)	(284,140)		0
Net (Cost) Revenue to Council for Tech Services	(3,690,863)	(3,690,863)		(662,503
Net (Cost) Revenue to Council for Tech Services Overheads	0	0	0	0
Net (Cost) Revenue to Council for SP & Infrastructure Services	(32,040)	(32,040)	(5,340)	(2,020
STRA TEGIC BUSINESS PROJECTS				
Net (Cost) Revenue to Council for Project Management	(53,012)	19,256	126,800	(30,434
Net (Cost) Revenue to Council for Waste Collection	(1,247,495)	(1,247,495)	2,506,276	2,739,920
Net (Cost) Revenue to Council for Landfill Operations	144,600	144,600	127,616	181,947
Net (Cost) Revenue to Council for Waste Overheads	1,686,163	1,686,163	279,566	134,565
Net (Cost) Revenue to Council for Karratha Airport	10,069,146	10,069,146	(1,749,155)	1,627,960
Net (Cost) Revenue to Council for Other Airports	(6,839)	(6,839)	0	0

10.2 LIST OF ACCOUNTS SEPTEMBER 2015

File No:	FM.19
Responsible Executive Officer:	Director Corporate Services
Reporting Author:	Senior Creditors Officer
Date of Report:	29 September 2015
Applicant/Proponent:	Nil
Disclosure of Interest:	Nil
Attachment(s)	Nil

PURPOSE

To advise Council of payments made since the previous Ordinary Council Meeting.

BACKGROUND

Council has given delegated authority that allows the Chief Executive Officer to approve payments from Council's bank accounts either via cheque or through electronic lodgement.

LEVEL OF SIGNIFICANCE

The level of significance for this matter is very high in ensuring trade creditors are compensated for services they provide to the City. These services enable the City to meet the needs and expectations of the community.

COUNCILLOR/OFFICER CONSULTATION

Officers have been involved in the approvals of any requisitions, purchase orders, invoicing and reconciliation matters.

COMMUNITY CONSULTATION

No community consultation is required.

STATUTORY IMPLICATIONS

Payments are to be made in accordance with Part 6, Division 4 of the *Local Government Act* 1995 and as per the *Local Government (Financial Management) Regulations* 1996. Payments are to be made through the municipal fund, trust fund or reserve funds. Payments are to be in accordance with approved systems as authorised by the CEO.

POLICY IMPLICATIONS

Staff are required to ensure that they comply under Council Policy CF6 – Purchasing Policy and CF5 - Regional Price Preference Policy (where applicable) and that budget provision is available for any expenditure commitments.

FINANCIAL IMPLICATIONS

Payments are made under delegated authority and are within defined and approved budgets. Payment is made within agreed trade terms and in a timely manner.

Consistent with CF-5 Regional Price Preference Policy 46% of external payments reported for the period 1 September 2015 to 28 September 2015 were made locally.

STRATEGIC IMPLICATIONS

This item is relevant to the Council's approved Strategic Community Plan 2012-2022 and Corporate Business Plan 2012-2016. In particular the Operational Plan 2015-2016 provided for this activity:

Our Program:	4.d.1.5	Ensure financial accountability
Our Services:	4.d.1.5.2	Ensure value for money in procurement

RISK MANAGEMENT CONSIDERATIONS

Having good terms of trade will reduce the risk of penalties, loss of quality services and contractors, and dissatisfaction amongst the community.

IMPACT ON CAPACITY

There is no impact on capacity or resourcing to carry out the Officer's recommendation.

RELEVANT PRECEDENTS

There are no relevant precedents related to this matter.

VOTING REQUIREMENTS Simple Majority

OPTIONS:

<u>Option 1</u> As per Officer's recommendation.

Option 2

That Council by SIMPLE Majority pursuant to Sections 6.7 and 6.9 of the *Local Government Act 1995* RESOLVES to ACCEPT payments totalling \$________ submitted and checked with vouchers, being made up of:

- a) Trust Vouchers: 269 to 270;
- b) EFT37192 to EFT37799 (Inclusive);
- c) Cheque Vouchers 78041 to 78055 (Inclusive);
- d) Cancelled Cheques: 269, EFT36843, EFT37284, EFT37309, EFT37310, EFT37342, EFT37349, EFT37370, EFT37400, EFT37470, EFT37553, EFT37751, 77913, 77988, 78046, DD23857.1;
- e) Direct Debits: DD23738.1 to DD23963.42;
- f) Payroll Cheques \$1,699,900.26; and
- g) with the EXCEPTION OF __(as listed)___

CONCLUSION

It has been a customary practice that whilst being a leader in the community, we meet our terms of credit as established between suppliers and aspire to obtain discounts where practicable. Payments have been approved by authorised officers in accordance with agreed delegations and policy frameworks.

OFFICER'S RECOMMENDATION

That Council by SIMPLE Majority pursuant to Sections 6.7 and 6.9 of the *Local Government Act 1995* RESOLVES to ACCEPT payments totalling \$8,466,973.00 submitted and checked with vouchers, being made up of:

- a) Trust Vouchers: 269 to 270;
- b) EFT37192 to EFT37799 (Inclusive);
- c) Cheque Vouchers 78041 to 78055 (Inclusive);
- d) Cancelled Cheques 269, EFT36843, EFT37284, EFT37309, EFT37310, EFT37342, EFT37349, EFT37370, EFT37400, EFT37470, EFT37553, EFT37751, 77913, 77988, 78046, DD23857.1;
- e) Direct Debits: DD23738.1 to DD23963.42; and
- f) Payroll Cheques \$1,699,900.26

Chq/EFT	Date	Name	Description	Amount
269	03.09.2015	Pivot Way Pty Ltd	Cancelled Cheque	0.00
270	11.09.2015	City of Karratha	Reserve Funds Investment - ANZ 3 Months @ 3.00%	1,291,199.17
EFT36843	14.08.2015	Joy Legge - Legge Family Trust	Cancelled Cheque	-7,012.65
EFT37192	28.08.2015	Social Club	Payroll deductions	1,314.00
EFT37193	28.08.2015	T Swetman	Home Ownership Allowance	555.00
EFT37194	28.08.2015	A Dorning	Home Ownership Allowance	1,000.00
EFT37195	28.08.2015	L Gan	Home Ownership Allowance	1,000.00
EFT37196	28.08.2015	P Heekeng	Home Ownership Allowance	1,470.90
EFT37197	28.08.2015	Maxxia Pty Ltd	Payroll deductions	9,038.21
EFT37198	28.08.2015	S Wacher	Home Ownership Allowance	1,394.17
EFT37199	04.09.2015	Chefmaster Australia	Stock	2,192.75
EFT37200	04.09.2015	Chandler Macleod	Labour Hire	11,792.00
EFT37201	04.09.2015	Signature Music Pty Ltd	Twilight Tunes 2015 - Cossack 08/08/15 The Nueva Salsa Orchestra	4,032.60
EFT37202	04.09.2015	Department of Transport	Vehicle Search Fees	170.85
EFT37203	04.09.2015	Hathaway's Lubricants	Stock	1,008.60
EFT37204	04.09.2015	Karratha Senior High School	Hire Fee - 23/08/15 For Dance Fusion Workshops	517.50
EFT37205	04.09.2015	Lions Club Of Karratha & Dampier (Inc)	Sponsorship FeNaCING As Per Council Budget Endorsement	30,000.00
EFT37206	04.09.2015	LRW'S Electrical	Stock	40.70
EFT37207	04.09.2015	Les Mills Aerobics Australia	Fitness Class Fees	322.01
EFT37208	04.09.2015	Signswest Stick With Us Sign Studio	Kta Airport - Signage	151.80
EFT37209	04.09.2015	Royal Life Saving Society WA Inc	KLP - Community Trainers Tool Kit / Training Resources Package	491.40
EFT37210	04.09.2015	Helloworld North West Karratha	Youth Services - Shedfest 20/06/15, Flight Fee	140.00
EFT37211	04.09.2015	TNT Express	Freight	485.97
EFT37212	04.09.2015	Vodafone Hutchison Australia Pty Limited	SES Messaging Service - May 2015	170.76
EFT37213	04.09.2015	The Retic Shop	Stock	2,495.75
EFT37214	04.09.2015	Thrifty Car Rental	Car Hire - AIBS Conference 04-06/08/15	232.05
EFT37215	04.09.2015	Worksense Safety & Workwear	Safety Work Boots	203.50
EFT37216	04.09.2015	J Blackwood & Son Pty Limited	Stock	117.66
EFT37217	04.09.2015	Auslec	KLP - Replacement Light Bulbs	179.25
EFT37218	04.09.2015	Australasian Performing Right Assoc (APRA)	Music License For Events & Festivals 01/07/15 - 30/06/2016	961.67
EFT37219	04.09.2015	Onyx (Aust) Pty Ltd	Cossack Art Awards 2015 - Hire Fee for Furniture, Opening Weekend	875.00

Chq/EFT	Date	Name	Description	Amount
		_	Safety Work Boots, Safety Signs, and Lens	
EFT37220	04.09.2015	Protector Alsafe	Cleaner Wipes	941.38
EFT37221	04.09.2015	Avdata Australia	KTA Airport - Data Reporting, July 15	1,196.03
EFT37222	04.09.2015	AEC Group Ltd	Consultancy Services To Undertake The Tourism Ventures Feasibility Study	6,776.00
EFT37223	04.09.2015	BP Roebourne	Diesel Fuel For Ambulances - July 2015	410.69
EFT37224	04.09.2015	BC Lock & Key	Replace Locks And Re-Key	279.49
EFT37225	04.09.2015	Wickham Service Station	Diesel Fuel For Ambulances - July 2015	841.73
		Peter Bellingham Environmental Images		
EFT37226	04.09.2015	Pty Ltd	Citizenship Ceremony 2015 - DVDs As Gifts	210.00
EFT37227	04.09.2015	L McGlenchy	Reimbursement - 40 Mile Beach Caretaker Fuel	404.32
EFT37228	04.09.2015	Bin Bomb Pty Ltd	Stock	1,686.52
EFT37229	04.09.2015	BMT JFA Consultants Pty Ltd	Back Beach Feasibility Study	13,200.00
EFT37230	04.09.2015	Centurion Transport Co Pty Ltd	Freight	450.03
EFT37231	04.09.2015	Coates Hire Operations	NAIDOC - Kta & Dampier Events Generator Hire	1,334.11
EFT37232	04.09.2015	Chadson Engineering Pty Ltd	KLP - Servicing Of Pool Test	355.30
FFT07000		Cabcharge Australia Pty		440 70
EFT37233	04.09.2015	Ltd	Cabcharge August 2015	410.78
EFT37234	04.09.2015	Coral Coast Electrical	Depot - Installation And Rectification Works Emergency and Exit Lighting WRP - Repair Gymnasium After Hours Door	20,668.48
EFT37235	04.09.2015	Comtec Data Pty Ltd	Sensor	308.00
		Complete Tyre Solutions		
EFT37236	04.09.2015	Pty Ltd	Plant Repairs	625.90
EFT37237	04.09.2015	Clark Tiling Services T/A Choices Flooring	Wickham Daycare - Remove Existing Flooring, Supply New Tiles And Install	4,180.00
EFT37238	04.09.2015	Fildes Food Safety Pty Ltd	Environmental Health - Economy Waterproof Flat Digital Thermometer	237.05
		Double R Equipment		
EFT37239	04.09.2015	Repairs	Plant Repairs	4,773.65
EET07040	04.00.0045	En úran mantal la duatria a	Skate Park Program - Reinstate Reticulation	4 04 4 00
EFT37240 EFT37241	04.09.2015	Environmental Industries Ezi-Hose Pty Ltd	Around Footing Area Plant Repairs	<u>1,014.20</u> 1,086.50
EFT37241	04.09.2015	E Elborne	Reimbursement For Staff Farewell Gift	300.00
EFT37242	04.09.2015	Foxtel For Business	KLP - Foxtel Charges 18/08 To 17/09/15	305.00
		Gurrgura Pty Ltd T/A	Yaburara Heritage Trail - Photography for Trail	
EFT37244	04.09.2015	Ngurrangga Tours	Application	550.00
EFT37245	04.09.2015	Home Hardware Karratha	General Hardware Items - Various	391.41
EFT37246	04.09.2015	Handy Hands Pty Ltd	Garden Maintenance	4,444.00
EFT37247	04.09.2015	Hayes Sohan Ariel	KTA Airport - Public Art for Terminal Upgrade Project - Terrain of the Pilbara	37,125.00
EFT37248	04.09.2015	International Art Services Pty Ltd	Cossack Art Awards 2015 - Freight Management of Artworks	7,859.50
EFT37249	04.09.2015	Insight Callcentre Services	Overcalls Fee, July 2015	855.86
	04 00 0045	Qube Logistics (Aust) Pty	Freight	4 05 4 00
EFT37250	04.09.2015	Ltd	Freight Twilight Tunes Cossack - Nueva Salsa Orchestra	1,954.68
EFT37251	04.09.2015	Ibis Styles Karratha	Accommodation 08/08/15	517.00
FFT07050	04.00.0045	Imagination Workshops Pty Ltd t/as Interactive	Performance For Faulty Towers At REAF 2015 -	7 00 4 00
EFT37252 EFT37253	04.09.2015	Theatre Australia Jason Signmakers	Balance Signage - Various	7,604.66
EFT37253	04.09.2015	JSS Logistics Pilbara	Transport - 35 Tonne Digger Roebourne - Wittenoom Rd	726.00
EFT37254 EFT37255	04.09.2015	Jolly Good Auto Electrics	Plant Repairs	4,549.40
EFT37255	04.09.2015	Yianni Johns	Cossack Art Awards 2015 - Artist Talk 01/08/15 and Beers And Brushes Facilitator 08/08/15	4,049.40
		Beyond Carpentry		
EFT37257	04.09.2015	Contracting	Clarkson Way - Repair Screen Doors	371.80
EFT37258	04.09.2015	Karratha Smash Repairs	Plant Repairs	1,485.00
EFT37259	04.09.2015	Sonic HealthPlus Pty Ltd	Medical Appointments	367.40

Chq/EFT	Date	Name	Description	Amount
EFT37260	04.09.2015	KLB Systems	7 Mile Waste - Thermal Receipt Printer Paper	594.00
EFT37261	04.09.2015	Universal Pictures International Australasia Pty Ltd	Moonrise Cinema - Screening Minions 17/07/15	2,178.24
EFT37262	04.09.2015	Karratha Timber & Building Supplies (Formerly Versatile)	General Hardware Items - Various	463.86
FFT37363	04.09.2015	Village Roadshow Pty	Moonrise Cinema - Screening Magic Mike XXL	4 457 50
EFT37263 EFT37264	04.09.2015	Ltd Woolworths (WA) Ltd	07/08/15 WRP and Youth Shed - Café Stock, Catering	1,457.50 861.72
EFT37265	04.09.2015	Yakka Pty Ltd	Uniforms	2,159.43
EFT37266	01.09.2015	Landmark Products Ltd	Skate Park Shade Structures - RFT 18-14/15 Progress Claim #2	204,830.01
EFT37267	02.09.2015	Horizon Power	Electricity Usage Charges	42,665.17
EFT37268	04.09.2015	Landgate	Valuation Services	768.55
		Ť	KLP - Annual Class Web Access Fee and Annual Group Fitness Kiosk Access Fee 01/07/15 to	
EFT37269	04.09.2015	Links Modular Solutions	30/06/16	4,158.00
EFT37270	04.09.2015	Label Image	Label Rolls For Printers	411.77
EFT37271	04.09.2015	LGIS Insurance Broking	2015/16 Insurance Premiums	4,895.79
EFT37272	04.09.2015	SITA Medi-Collect	Stock	218.99
	04.00.0015	MM Electrical		0.007.07
EFT37273	04.09.2015	Merchandising	Pro Tag Elite - Printer / Scanner Plus Soft Ware.	8,305.00
EFT37274	04.09.2015	M & M Masonary	Footpath and Kerb Maintenance	8,635.00
EFT37275	04.09.2015	Marketforce	Advertising	296.36
EFT37276	04.09.2015	MAK Industrial Water Solutions Pty Ltd Morpho Australasia Pty	KTA Airport - Waste Water Treatment Plant Service & Operations Transport Jul 15	1,191.55
EFT37277	04.09.2015	Ltd	Stock	276.43
EFT37278	04.09.2015	NW Communications & IT Specialists North West Tree	Kta Airport - 32GB USB Cards For Vehicle Dash Cams	799.00
EFT37279	04.09.2015	Services	Tree & Shrub Pruning - Various	11,335.30
EFT37280	04.09.2015	Neverfail Springwater Pty Ltd - 7 Mile Waste Account	15 Litre Spring Water Refills	207.05
EFT37281	04.09.2015	Neils Reticulation And Landscaping	Reticulation Repairs	1,257.78
		Ooh! Media Retail Pty	Cossack Art Awards 2015 - Shopalite Booking Jul	
EFT37282	04.09.2015	Ltd Oral History Association	15 Conference Fees Oral History Association of Australia National Conference - Perth 9-12	5.51
EFT37283	04.09.2015		September 2015	625.00
EFT37284	04.09.2015	Pilbara Distributors	Cancelled Cheque	0.00
EFT37285	04.09.2015	Pilbara Motor Group	Plant Repairs	38.37
EFT37286	04.09.2015	Pilbara Copy Service	Photocopier Charges	901.60
EFT37287	04.09.2015	Paramount Pictures Australia	Moonrise Cinema - Terminator Genesis 19/07/15	549.51
EFT37288	04.09.2015	Prompt Fencing Pty Ltd	Supply And Install New Safety Fence To Drainage Culvert Stickney Way Baynton	8,833.00
EFT37289	04.09.2015	PrintSync Norwest Business Solutions	Photocopier Charges	3,226.68
EFT37290	04.09.2015	Pilbara Water & Gas	Gas Bottle Refills	150.00
EFT37291	04.09.2015	Quicksmart Industries	REAF 2015 - Banner Mesh	595.86
EFT37292	04.09.2015	Repco Auto Parts	Stock	1,315.77
EFT37293	04.09.2015	Roebourne Dingo Hire	Removal Of Abandoned Vehicles	484.00
		Rider Levett Bucknall WA	Effluent Reuse Scheme - Surveying & Cost	
EFT37294	04.09.2015	Pty Ltd	Management Services	21,787.30
EFT37295	04.09.2015	Reece Pty Ltd	Stock	472.49
EFT37296	04.09.2015	Statewide Bearings	Stock Youth Services Eastern Corridor - Regular	21.93
EFT37297	04.09.2015	Kmart Karratha	Programming Items	87.00
EFT37298	04.09.2015	Speedo Australia Pty Ltd	KLP - Merchandise For On sale At Pro Shop	1,040.60
EFT37299	04.09.2015	Decor8 Australia Pty Ltd	18A Richardson Way - Painting Works	7,073.00
EFT37300	04.09.2015	Broometown Holdings T/A Subway Karratha	ERS Project Contractors Meeting	56.00

Chq/EFT	Date	Name	Description	Amount
EFT37301	04.09.2015	Sage Consulting	Footpath Lighting - Review Of Drawings For Re- Positioning Of Pole On The Millars Well Footpath	880.00
EF13/301	04.09.2015	Engineers Pty Ltd Sanders Turner Ellick	KTA Airport - To Progress And Complete Third	880.00
EFT37302	04.09.2015	Architects (STEA)	Stop/Go Point Of Terminal Project RFT01-12/13	3,782.65
EFT37303	04.09.2015	P Shah	Reimbursement - Study Assistance 2015	3,177.24
EFT37304 EFT37305	04.09.2015 04.09.2015	Seatadvisor Pty Ltd Scope Business Imaging	Moonrise Cinema - Ticketing Sales Jul 15 Photocopier Charges	847.55 1,622.48
LF137303	04.09.2013	Sidameneo (456)pty Ltd	MSES Agreement 2012 - Travel Allowance Due	1,022.40
EFT37306	04.09.2015	T/A Karratha Medical	For Participating MSES GPs	13,200.00
EFT37307	04.09.2015	Skilled Group Limited	Labour Hire	3,669.25
EFT37308	04.09.2015	Scott Printers Pty Ltd	Cossack Art Awards 2015 - Printing of Catalogues, Flyers, Signs, Posters, Invites	5,315.20
EFT37309	04.09.2015	Teagan Brown T/A Starstruck Drama Workshops	Cancelled Cheque	0.00
EFT37310	04.09.2015	Site Environmental and Remediation Services Pty Ltd	Cancelled Cheque	0.00
EFT37311	04.09.2015	Swimming Australia Limited	Refund For Overpayment Of Invoice 93952	23.80
EFT37312	04.09.2015	Tox Free (Australia) Pty Ltd	Kta Airport - MGB Rental July 2015	19.14
		State Library of WA		
EFT37313	04.09.2015	(Office of Shared Services)	KTA Library Lost/Domogod State Library Itoma	152.00
EF137313	04.09.2015	20th Century Fox Film	KTA Library - Lost/Damaged State Library Items	152.90
EFT37314	04.09.2015	Distributors Pty Ltd	Moonrise Cinema - Spy 19/06/15	663.60
EFT37315	04.09.2015	Trisleys Hydraulic Services Pty Ltd	KLP - Major Service Of Plant Room And Chlorination System	18,136.80
FFT37346	04.00.2015	Taniwha Security	Casage Art Awards 2015 - Security 17, 19/07/15	1 090 00
EFT37316 EFT37317	04.09.2015	Services Pty Ltd Turf Whisperer	Cossack Art Awards 2015 - Security 17-18/07/15 Golf Course Redevelopment - Consultancy Fees	<u>1,980.00</u> 11,975.39
EFT37318	04.09.2015	Opening The Book Limited	Kta Arts Precinct - Supply Operational Layout And Recommended Zones	7,760.00
LI 137310	04.03.2013	Joy Legge - Legge		7,700.00
EFT37319	02.09.2015	Family Trust	Artwork Valuation Services	7,012.65
EFT37320	04.09.2015	Diane Campbell	Sale of Artwork 2015 Cossack Art Awards	1,087.50
EFT37321	04.09.2015	Maudie Jerrold	Sale of Artwork 2015 Cossack Art Awards	4,350.00
EFT37322 EFT37323	04.09.2015	Lori Pensini John Pearson	Sale of Artwork 2015 Cossack Art Awards Sale of Artwork 2015 Cossack Art Awards	2,320.00
EFT37323 EFT37324	04.09.2015	Emily Sandy	Sale of Artwork 2015 Cossack Art Awards	870.00
EFT37325	04.09.2015	Jennifer Alliss	Sale of Artwork 2015 Cossack Art Awards	181.25
EFT37326	04.09.2015	Kate Anderson	Sale of Artwork 2015 Cossack Art Awards	217.50
EFT37327	04.09.2015	Jacqueline A'Court	Sale of Artwork 2015 Cossack Art Awards	493.00
EFT37328	04.09.2015	Justin Arnold	Sale of Artwork 2015 Cossack Art Awards	18.12
EFT37329	04.09.2015	Roslyn Blackburn	Sale of Artwork 2015 Cossack Art Awards	717.75
EFT37330	04.09.2015	Peter Blasgund	Sale of Artwork 2015 Cossack Art Awards	870.00
EFT37331	04.09.2015	Deborah Bonar	Sale of Artwork 2015 Cossack Art Awards	3,987.50
EFT37332	04.09.2015	Lyn Blasgund	Sale of Artwork 2015 Cossack Art Awards	326.25
EFT37333	04.09.2015	Emma Blyth	Sale of Artwork 2015 Cossack Art Awards	2,755.00
EFT37334	04.09.2015	Katherine Brown	Cossack Art Awards 2015 - People's Choice Award	500.00
EFT37335	04.09.2015	Ben Brennan	Sale of Artwork 2015 Cossack Art Awards	935.25
EFT37336	04.09.2015	Ashleigh Badenoch	Sale of Artwork 2015 Cossack Art Awards	870.00
EFT37337	04.09.2015	Shane Bullivant	Sale of Artwork 2015 Cossack Art Awards	348.00
EFT37338	04.09.2015	Tahlia Banks	Sale of Artwork 2015 Cossack Art Awards	870.00
EFT37339	04.09.2015	Linda Barnard	Sale of Artwork 2015 Cossack Art Awards	174.00
EFT37340	04.09.2015	Sue Codee	Sale of Artwork 2015 Cossack Art Awards	1,087.50
EFT37341	04.09.2015	Jacqueline Copeman	Sale of Artwork 2015 Cossack Art Awards	471.25
EFT37342	04.09.2015	Dee Credaro	Cancelled Cheque	0.00
EFT37343	04.09.2015	Rebecca Cameron	Sale of Artwork 2015 Cossack Art Awards	290.00
EFT37344	04.09.2015	Deborah Crookes	Sale of Artwork 2015 Cossack Art Awards	580.00
EFT37345 EFT37346	04.09.2015	Vanessa Curley Michael Doherty	Sale of Artwork 2015 Cossack Art Awards Sale of Artwork 2015 Cossack Art Awards	507.50 3,262.50
	1 04 09 2015			

Chq/EFT	Date	Name	Description	Amount
EFT37348	04.09.2015	Rosaline Diamond	Sale of Artwork 2015 Cossack Art Awards	572.75
EFT37349	04.09.2015	Julie Ford	Cancelled Cheque	0.00
EFT37350	04.09.2015	Annabella Flatt	Sale of Artwork 2015 Cossack Art Awards	1,015.00
EFT37351	04.09.2015	Matthew Gaskin	Sale of Artwork 2015 Cossack Art Awards	253.75
EFT37352	04.09.2015	Lorienne Gannon	Sale of Artwork 2015 Cossack Art Awards	108.75
EFT37353	04.09.2015	Christine Hingston	Sale of Artwork 2015 Cossack Art Awards	4,930.00
EFT37354	04.09.2015	Tracey Harvey	Sale of Artwork 2015 Cossack Art Awards	1,305.00
EFT37355	04.09.2015	George Hayward	Sale of Artwork 2015 Cossack Art Awards	1,305.00
EFT37356	04.09.2015	Peter Hiosan	Sale of Artwork 2015 Cossack Art Awards	181.25
EFT37357	04.09.2015	Trevor Hotten	Sale of Artwork 2015 Cossack Art Awards	616.25
EFT37358	04.09.2015	Kayesha Hicks	Sale of Artwork 2015 Cossack Art Awards	580.00
EFT37359	04.09.2015	Sadie James	Sale of Artwork 2015 Cossack Art Awards	543.75
EFT37360	04.09.2015	Claudia Kraus	Sale of Artwork 2015 Cossack Art Awards	1,595.00
EFT37361	04.09.2015	Jeanie King	Sale of Artwork 2015 Cossack Art Awards	145.00
EFT37362	04.09.2015	Billy King	Sale of Artwork 2015 Cossack Art Awards	145.00
EFT37363	04.09.2015	Tuesday Lockyer	Sale of Artwork 2015 Cossack Art Awards	870.00
EFT37364	04.09.2015	Nicole Leuchter	Sale of Artwork 2015 Cossack Art Awards	232.00
EFT37365	04.09.2015	Anne Muller	Sale of Artwork 2015 Cossack Art Awards	427.75
EFT37366	04.09.2015	Jaquelyn McCaskie	Sale of Artwork 2015 Cossack Art Awards	543.75
EFT37367	04.09.2015	Carrie McDowell	Sale of Artwork 2015 Cossack Art Awards	217.50
EFT37368	04.09.2015	Rachael Middlebrook	Sale of Artwork 2015 Cossack Art Awards	290.00
EFT37369	04.09.2015	Matthew McAlpine	Sale of Artwork 2015 Cossack Art Awards	435.00
EFT37370	04.09.2015	Elizabeth Marruffo	Cancelled Cheque	0.00
EFT37371	04.09.2015	Amanda Marsh	Sale of Artwork 2015 Cossack Art Awards	1,196.25
EFT37372	04.09.2015	Arran McOscar	Sale of Artwork 2015 Cossack Art Awards	362.50
EFT37373	04.09.2015	Marie Novak	Sale of Artwork 2015 Cossack Art Awards	870.00
EFT37374	04.09.2015	Jan Naylor	Sale of Artwork 2015 Cossack Art Awards	1,450.00
EFT37375	04.09.2015	Neil Nicholson	Sale of Artwork 2015 Cossack Art Awards	1,305.00
EFT37376	04.09.2015	Karyn Nelson	Sale of Artwork 2015 Cossack Art Awards	785.17
EFT37377	04.09.2015	Elle Oliver	Sale of Artwork 2015 Cossack Art Awards	362.50
EFT37378	04.09.2015	Karen Petrovski	Sale of Artwork 2015 Cossack Art Awards	1,595.00
EFT37379	04.09.2015	Treinaya Philips	Sale of Artwork 2015 Cossack Art Awards	1,087.50
EFT37380	04.09.2015	Karyn Riordan	Sale of Artwork 2015 Cossack Art Awards	217.50
EFT37381	04.09.2015	Betty Rupe	Sale of Artwork 2015 Cossack Art Awards	471.25
EFT37382	04.09.2015	Daniel Romaine	Sale of Artwork 2015 Cossack Art Awards	2,138.75
EFT37383	04.09.2015	Corrine Rapley	Sale of Artwork 2015 Cossack Art Awards	2,066.25
EFT37384	04.09.2015	Ivana St John	Sale of Artwork 2015 Cossack Art Awards	1,015.00
EFT37385	04.09.2015	Margaret Smith	Sale of Artwork 2015 Cossack Art Awards	398.75
EFT37386	04.09.2015	Vicki Sangster	Sale of Artwork 2015 Cossack Art Awards	2,320.00
EFT37387	04.09.2015	Kimberley Slattery	Sale of Artwork 2015 Cossack Art Awards	978.75
EFT37388	04.09.2015	Samantha Smith	Sale of Artwork 2015 Cossack Art Awards	416.87
EFT37389	04.09.2015	Caitlin Skinner	Sale of Artwork 2015 Cossack Art Awards	217.50
EFT37390	04.09.2015	Petrina Sladen	Sale of Artwork 2015 Cossack Art Awards	253.75
EFT37391	04.09.2015	Go Suga	Sale of Artwork 2015 Cossack Art Awards	1,051.25
EFT37392	04.09.2015	Leah Tournay	Sale of Artwork 2015 Cossack Art Awards	326.25
EFT37393	04.09.2015	Justina Willis	Sale of Artwork 2015 Cossack Art Awards	3,625.00
EFT37394	02.09.2015	City of Karratha Australian Taxation	Payroll deductions	5,925.78
EFT37395	02.09.2015	Office	Payroll deductions	280,740.00
EFT37395 EFT37396	02.09.2015	Child Support Agency	Payroll deductions	1,972.40
LI 10/080	02.03.2013	Karratha Senior High	Refund - Bond Venue Hire - KLP Main Function	1,372.40
EFT37397	02.09.2015	School	Room 22/08/15	250.00
LI 10/00/	02.00.2010		Travel Assistance Trust Withdrawal - A. F.	200.00
EFT37398	02.09.2015	A Christensen	Christensen	2,000.00
			Refund - Library Travellers Membership (#500805	,
EFT37399	02.09.2015	Michael Cowburn	24/07/2015) M. Cowburn	50.00
EFT37400	03.09.2015	A Christensen	Cancelled Cheque	0.00
			Travel Assistance Trust Withdrawal - A. F.	
EFT37401	04.09.2015	A Christensen	Christensen (Balance)	6,800.00
EFT37402	04.09.2015	Pivot Way Pty Ltd	Refund - Verge Bond	6,000.00
		Children's Book Council	Kta Library - Purchase Of Merchandise For	
EFT37403	10.09.2015	Of Australia (WA)	Children's Book Week	169.00
		Staples Australia		
EFT37404	10.00.0015	(Formerly Corporate	Stationery Items - Various, 4 x Screens for Kta	
	10.09.2015	Express)	Airport	12,776.44

Chq/EFT	Date	Name	Description	Amount
	10.00.0015	Transmanifia Classes	Kta Airport - 10 X Confidential Disposal Bags	005.00
EFT37405	10.09.2015	Transpacific Cleanaway	17/08/15	625.90
EFT37406	10.09.2015	Chandler Macleod	Labour Hire	10,376.96
EFT37407	10.09.2015	Signature Music Pty Ltd	Moonrise Cinema - Screening of Productionist July 2015	12,906.30
EFT37407	10.09.2015	Hart Sport	WRP - Pump Bars And Weights	3,248.60
EF137400	10.09.2015	Karratha Senior High	WRF - Fullip Bars And Weights	3,240.00
EFT37409	10.09.2015	School	Refund For Dance Floor - 22nd August 2015	126.00
		Karratha Earthmoving &		
EFT37410	10.09.2015	Sand Supplies	Cemetery Maintenance - 30 X Tonne Sand	1,760.00
		Best Western Karratha		
EFT37411	10.09.2015	Central Apartments Karratha Netball	Accommodation - For Auditors 31/08 To 03/09/15	2,268.00
EFT37412	10.09.2015	Association	KidSport Payments	2,035.00
LI 10/412	10.03.2013	Les Mills Aerobics		2,000.00
EFT37413	10.09.2015	Australia	Fitness Class Fees	1,891.75
EFT37414	10.09.2015	WALGA	WALGA Annual Subscription 2015/16	35,523.10
		Ngarliyarndu Bindirri		-
EFT37415	10.09.2015	Aboriginal Corp.	Cossack Family Day - Labour Hire For Deinstall	211.86
EFT37416	10.09.2015	North West Realty	Rates refund for A77895	5,237.96
EFT37417	10.09.2015	Poolmart Karratha	KLP - Test Tablets For Pool	430.00
		Pilbara Iron Company		
		(Services) Pty Ltd (Rio		
EFT37418	10.09.2015	Tinto)	Electricity Charges 28/04 To 29/07/15	1,994.01
	40.00.0045	St John Ambulance-		1 000 00
EFT37419	10.09.2015	Karratha	Health & Safety - Leisure First Aid Kit	1,083.80
EET07400	40.00.0045	Signswest Stick With Us	WDD Asserts I Osfatis O'mus	700.40
EFT37420	10.09.2015	Sign Studio	WRP - Assorted Safety Signs	708.40
EFT37421	10.09.2015	Te Wai Manufacturing	Uniforms	142.80
FFT27422	10.00.2015	Royal Life Saving Society	WPD Deel Operatore Training Course	1 270 00
EFT37422 EFT37423	10.09.2015		WRP - Pool Operators Training Course	1,370.00
	-	TNT Express	Freight	736.50
EFT37424	10.09.2015	The Retic Shop	Stock	690.71
EFT37425	10.09.2015	Worksense Safety & Workwear	Stock - Clinical Waste Yellow Bags	299.07
EFT37425 EFT37426	10.09.2015	Atom Supply	Stock - Clinical Waste Fellow Bags	<u>299.07</u> 98.47
EF13/420	10.09.2015		SIUCK	90.47
EFT37427	10.09.2015	J Blackwood & Son Pty Limited	Stock	248.69
EFT37428	10.09.2015	Onyx (Aust) Pty Ltd	Catering	450.00
EFT37420	10.09.2015	Protector Alsafe	Safety Work Boots	311.74
EFT37429	10.09.2015	Apprenticeships Australia	Apprentice Management Fee - August 2015	366.67
EFT37430	10.09.2015	Airport Security Pty Ltd	Kta Airport - 28 x Printing Of ASIC Cards	1,120.00
LI 13/431	10.03.2013		· · · · · · · · · · · · · · · · · · ·	1,120.00
EFT37432	10.09.2015	Arts Hub Australia Pty Ltd	Cossack Art Awards - 12 Month Membership For Arts Hub Facebook	352.00
EFT37433	10.09.2015	Bunzl Ltd	Stock	2,560.77
EFT37434	10.09.2015	Beaurepaires	Plant Repairs	17,012.89
EFT37434	10.09.2015	L McGlenchy	Reimbursement - 40 Mile Caretakers Fuel	200.00
1 [] .) / 4.3.3				-00.00
				70.00
EFT37435 EFT37436	10.09.2015	Beacon Equipment	Stock	70.00
				70.00 117.60
EFT37436	10.09.2015	Beacon Equipment Bodyscience	Stock KLP - Protein Drinks Protein Bars	
EFT37436	10.09.2015	Beacon Equipment Bodyscience	Stock	
EFT37436 EFT37437	10.09.2015 10.09.2015	Beacon Equipment Bodyscience International	Stock KLP - Protein Drinks Protein Bars Land Matters - Consulting Work For The Future	117.60
EFT37436 EFT37437	10.09.2015 10.09.2015	Beacon Equipment Bodyscience International Steven John Burgess	Stock KLP - Protein Drinks Protein Bars Land Matters - Consulting Work For The Future Management Of Heritage Sites	117.60
EFT37436 EFT37437 EFT37438	10.09.2015 10.09.2015 10.09.2015	Beacon Equipment Bodyscience International Steven John Burgess Wouter Botes T/A The	Stock KLP - Protein Drinks Protein Bars Land Matters - Consulting Work For The Future Management Of Heritage Sites Youth Services Eastern Corridor - Music And	117.60 525.00
EFT37436 EFT37437 EFT37438 EFT37439	10.09.2015 10.09.2015 10.09.2015 10.09.2015	Beacon Equipment Bodyscience International Steven John Burgess Wouter Botes T/A The Giggaboyz	Stock KLP - Protein Drinks Protein Bars Land Matters - Consulting Work For The Future Management Of Heritage Sites Youth Services Eastern Corridor - Music And Karaoke 25/07/15 Wickham	117.60 525.00 360.00
EFT37436 EFT37437 EFT37438 EFT37439	10.09.2015 10.09.2015 10.09.2015 10.09.2015	Beacon Equipment Bodyscience International Steven John Burgess Wouter Botes T/A The Giggaboyz UDLA	Stock KLP - Protein Drinks Protein Bars Land Matters - Consulting Work For The Future Management Of Heritage Sites Youth Services Eastern Corridor - Music And Karaoke 25/07/15 Wickham	117.60 525.00 360.00
EFT37436 EFT37437 EFT37438 EFT37439	10.09.2015 10.09.2015 10.09.2015 10.09.2015	Beacon Equipment Bodyscience International Steven John Burgess Wouter Botes T/A The Giggaboyz UDLA Karratha Timber &	Stock KLP - Protein Drinks Protein Bars Land Matters - Consulting Work For The Future Management Of Heritage Sites Youth Services Eastern Corridor - Music And Karaoke 25/07/15 Wickham	117.60 525.00 360.00
EFT37436 EFT37437 EFT37438 EFT37439 EFT37440	10.09.2015 10.09.2015 10.09.2015 10.09.2015 10.09.2015 10.09.2015	Beacon Equipment Bodyscience International Steven John Burgess Wouter Botes T/A The Giggaboyz UDLA Karratha Timber & Building Supplies	Stock KLP - Protein Drinks Protein Bars Land Matters - Consulting Work For The Future Management Of Heritage Sites Youth Services Eastern Corridor - Music And Karaoke 25/07/15 Wickham Updating Cossack Visioning Report	117.60 525.00 360.00 1,001.00
EFT37436 EFT37437 EFT37438 EFT37439 EFT37440	10.09.2015 10.09.2015 10.09.2015 10.09.2015 10.09.2015 10.09.2015	Beacon Equipment Bodyscience International Steven John Burgess Wouter Botes T/A The Giggaboyz UDLA Karratha Timber & Building Supplies (Formerly Versatile) Village Roadshow Pty Ltd	Stock KLP - Protein Drinks Protein Bars Land Matters - Consulting Work For The Future Management Of Heritage Sites Youth Services Eastern Corridor - Music And Karaoke 25/07/15 Wickham Updating Cossack Visioning Report General Hardware Items - Various	117.60 525.00 360.00 1,001.00
EFT37436 EFT37437 EFT37438 EFT37439 EFT37440 EFT37441 EFT37442	10.09.2015 10.09.2015 10.09.2015 10.09.2015 10.09.2015 10.09.2015 10.09.2015	Beacon Equipment Bodyscience International Steven John Burgess Wouter Botes T/A The Giggaboyz UDLA Karratha Timber & Building Supplies (Formerly Versatile) Village Roadshow Pty Ltd Westrac Equipment Pty	Stock KLP - Protein Drinks Protein Bars Land Matters - Consulting Work For The Future Management Of Heritage Sites Youth Services Eastern Corridor - Music And Karaoke 25/07/15 Wickham Updating Cossack Visioning Report General Hardware Items - Various Moonrise Cinema - Screening Fee For Mad Max Fury 12/06/15	117.60 525.00 360.00 1,001.00 818.82 980.05
EFT37436 EFT37437 EFT37438 EFT37439 EFT37440 EFT37441	10.09.2015 10.09.2015 10.09.2015 10.09.2015 10.09.2015 10.09.2015	Beacon Equipment Bodyscience International Steven John Burgess Wouter Botes T/A The Giggaboyz UDLA Karratha Timber & Building Supplies (Formerly Versatile) Village Roadshow Pty Ltd	Stock KLP - Protein Drinks Protein Bars Land Matters - Consulting Work For The Future Management Of Heritage Sites Youth Services Eastern Corridor - Music And Karaoke 25/07/15 Wickham Updating Cossack Visioning Report General Hardware Items - Various Moonrise Cinema - Screening Fee For Mad Max Fury 12/06/15 Stock	117.60 525.00 360.00 1,001.00 818.82
EFT37436 EFT37437 EFT37438 EFT37439 EFT37440 EFT37441 EFT37442 EFT37443	10.09.2015 10.09.2015 10.09.2015 10.09.2015 10.09.2015 10.09.2015 10.09.2015 10.09.2015	Beacon Equipment Bodyscience International Steven John Burgess Wouter Botes T/A The Giggaboyz UDLA Karratha Timber & Building Supplies (Formerly Versatile) Village Roadshow Pty Ltd Westrac Equipment Pty Ltd	Stock KLP - Protein Drinks Protein Bars Land Matters - Consulting Work For The Future Management Of Heritage Sites Youth Services Eastern Corridor - Music And Karaoke 25/07/15 Wickham Updating Cossack Visioning Report General Hardware Items - Various Moonrise Cinema - Screening Fee For Mad Max Fury 12/06/15 Stock Youth Shed & WRP - Café Supplies, Catering,	117.60 525.00 360.00 1,001.00 818.82 980.05 3,005.64
EFT37436 EFT37437 EFT37438 EFT37439 EFT37440 EFT37441 EFT37442	10.09.2015 10.09.2015 10.09.2015 10.09.2015 10.09.2015 10.09.2015 10.09.2015	Beacon Equipment Bodyscience International Steven John Burgess Wouter Botes T/A The Giggaboyz UDLA Karratha Timber & Building Supplies (Formerly Versatile) Village Roadshow Pty Ltd Westrac Equipment Pty	Stock KLP - Protein Drinks Protein Bars Land Matters - Consulting Work For The Future Management Of Heritage Sites Youth Services Eastern Corridor - Music And Karaoke 25/07/15 Wickham Updating Cossack Visioning Report General Hardware Items - Various Moonrise Cinema - Screening Fee For Mad Max Fury 12/06/15 Stock	117.60 525.00 360.00 1,001.00 818.82 980.05

Chq/EFT	Date	Name	Description	Amount
	10.00.0015	A 147 - 1	Reimbursement - Utilities as per Employment	
EFT37446	10.09.2015	A Ward	Contract REAF 2015 - Recovery Markets And Furniture	80.00
			Supplies Event Management Services (50%	
EFT37447	10.09.2015	Wrapped Creations	Deposit)	3,258.50
			Youth Services - Indoor Play/Cafe Ad Artwork	
EFT37448	10.09.2015	WT Design Studio	Required For Story Time	1,072.50
EFT37449	10.09.2015	Yakka Pty Ltd	Uniforms	1,553.72
EFT37450	10.09.2015	Centurion Transport Co Pty Ltd	Freight	278.26
EFT37451	10.09.2015	Coates Hire Operations	Kta Main Admin - Hire Of EWP 11/08/15	207.90
		Coca-Cola Amatil		
EFT37452	10.09.2015	(Holdings) Ltd	Youth Shed - Cafe Drinks And Coffee	573.10
		Covs Parts Pty Ltd		
EFT37453	10.09.2015	(formerly Coventry Group Ltd)	Plant Repairs	122.27
EFT37454	10.09.2015	Chemform	Stock	475.20
21107101	10.00.2010		PBFC - Alarm Rectifications, Kta Airport - Video	
			Wall Troubleshooting, Intercom and Radio Line	
EFT37455	10.09.2015	Command IT Services	Testing	8,110.39
	10.00.2015	C & K Kirkham Trust T/a	Eastern Corridor Youth Services - Climbing Wall &	1 080 00
EFT37456	10.09.2015	Radrock Mobile Climbing CS Legal (The Pier	Bungee Hire	1,980.00
EFT37457	10.09.2015	Group Pty Ltd t/as)	Debt Recovery	6,188.63
21 101 101	10.00.2010		Marketing - Design And Production of Video,	0,100.00
		Ed Knox T/A The Design	Timetables, Newsletters, Rio Tinto Awards	
EFT37458	10.09.2015	Co-Operative Ltd	Submissions, Public Notices	8,456.25
		Development		
		Cartographics (The Trustee for The Beal		
EFT37459	10.09.2015	Family Trust)	Land Matters - Modify Parking Plan	20.63
		Double R Equipment		
EFT37460	10.09.2015	Repairs	Plant Repairs	3,287.09
EFT37461	10.09.2015	Elliotts Irrigation Pty Ltd	Stock	2,257.20
EET07400	10.00.0015	Ensystex Australasia Pty	Charle	4 705 00
EFT37462	10.09.2015	Ltd	Stock	1,705.00
EFT37463	10.09.2015	H Eaton	Reimbursement Of Utilities as per Employment Contract	1,119.10
21 107 100	10.00.2010	Espresso Essential WA	Kta Library - Coffee Supplies and Replacement	1,110.10
EFT37464	10.09.2015	Pty Ltd	Base Plates for Coffee Machine	195.15
		Fortesque Bus Service	Cossack Family Day - Shuttle Bus Services	
EFT37465	10.09.2015	Pty Ltd	Throughout The Day	2,640.00
EFT37466	10.09.2015	Grace Removals Group	Staff Relocation - 17/08/15	1,472.01
	10.00.2015	Gym Care Commercial	WRP - Antibacterial Wipes	1 296 05
EFT37467 EFT37468	10.09.2015 10.09.2015	Fitness Specialists Greenway Enterprises	Street Tree Maintenance	1,286.95 1,244.05
EFT37469	10.09.2015	Home Hardware Karratha	General Hardware Items - Various	988.92
EFT37470	10.09.2015	B Hogan	Cancelled Cheque	0.00
EFT37471	10.09.2015	J Hood	Reimbursement Of Flights For Relocation	829.00
EFT37472	10.09.2015	Ibis Styles Karratha	REAF Accommodation - For Performers	1,644.00
EFT37473	10.09.2015	Jason Signmakers	Bridge Works - Witches Hats, Signage	1,243.00
			Moonrise Cinema Signage - Visitors Centre	
EFT37474	10.09.2015	J G Graphix	Update Of Days / Phone Number	209.00
EFT37475	10.09.2015	JSS Logistics Pilbara	Transport - Grader to Workshop 13/08 & 17/08/15	2,145.00
EFT37476	10.09.2015	JP Promotions	KLP - Promotional Products	565.40
EFT37477	10.09.2015	Jolly Good Auto Electrics Jojo's Entertainment	Plant Repairs REAF Launch - 3 x Stilt Walkers Glow Bears	198.00
EFT37478	10.09.2015	Agency	18/09/15	1,308.63
		Beyond Carpentry	Kta Main Admin - Modifications To The Reception	
EFT37479	10.09.2015	Contracting	Counter	1,029.60
EFT37480	10.09.2015	Keyspot Services	FBCC - Supply And Cut 4 Keys	32.00
EFT37481	10.00.2015	Karratha Veterinary	Animal Control	67.00
EFT37481 EFT37482	10.09.2015	Hospital Kott Gunning	Conveyancing Services	67.00 3,246.95
	10.03.2013	Komatsu Australia Pty		3,240.80
		Komatsu Australia Ptv		1

Chq/EFT	Date	Name	Description	Amount
-			Annual Travel Allowance As Per MSES	
EFT37484	10.09.2015	Sonic HealthPlus Pty Ltd	Agreement	8,800.00
EFT37485	10.09.2015	Karratha Environmental Crushing Pty Ltd	7 Mile Waste Removal Of Recycled Class	41.36
LF137403	10.09.2013	Karratha Apartments Pty	7 Mile Waste - Removal Of Recycled Glass Cossack Art Awards 2015 - Curator	41.30
EFT37486	10.09.2015	Ltd	Accommodation	1,800.00
			SLIP Subscription Services Annual Charge From	
EFT37487	10.09.2015	Landgate	01/08/15. Licensing Fee	2,461.80
EFT37488	10.09.2015	Lift Equipt Pty Ltd	WA Ballet 2015 - Delivery/Pickup Forklift Hearson's Cove 02/06/15 to 09/06/15	352.00
LF137400	10.09.2013	Leading Edge Aviation	Tiedisoff's Cove 02/00/13 to 03/00/13	332.00
		Holdings Pty Ltd T/A	KTA Airport - AIMM Aerodrome Movements Dual	
EFT37489	10.09.2015	Aerodrome IT Systems	System Trial	2,163.33
		Macdonald Johnston		
EET07400	40.00.0045	Engineering (Bucher		000.05
EFT37490	10.09.2015	Municipal Pty Ltd)	Stock	322.85
EFT37491	10.09.2015	Modern Teaching Aids Pty Ltd (MTA)	WRP - Play Program Equipment Set Up	887.40
			Seniors Cossack Art Tour & High Tea - Bus Hire	
EFT37492	10.09.2015	RAW Hire	28/07/2015	148.50
EFT37493	10.09.2015	Marketforce	Advertising - Various	318.01
EFT37494	10.09.2015	Elizabeth Marruffo	Sale of Artwork - 2015 Cossack Art Awards	1,232.50
EFT37495	10.09.2015	Peter Mann	Refund For Lost Ticket Fee	160.00
EFT37496	10.09.2015	A McDonald	Reimbursement For Cost Of Fuel For Relocation	104.85
EFT37497	10.09.2015	North West Tree Services	Footpath Lighting Upgrade - Tree Trimming For Millars Well	1,064.80
EI 10/40/	10.03.2013	Octvices	Accommodation - 05-07/08/15 Book Exchange	1,004.00
EFT37498	10.09.2015	Novotel Perth Langley	And PLWA Meeting Perth	331.25
EFT37499	10.09.2015	Nickol Bay Hospital	First And Final Medical 18/08/15	245.00
		Neverfail Springwater Pty		
EFT37500	10.09.2015	Ltd - 7 Mile Waste Account	7 Mile Waste - 5 Litre Spring Water	148.25
LF137300	10.09.2013	Neils Reticulation And		140.23
EFT37501	10.09.2015	Landscaping	WRP - Excavation And Repair Of Main Line Valve	1,697.60
EFT37502	10.09.2015	Pilbara Distributors	Re-stock Councillor Fridge 12/08/15	280.00
EFT37503	10.09.2015	Pilbara Institute	Training - Microsoft Excel Intro 23/07/15	233.40
EFT37504	10.09.2015	Pilbara Copy Service	Photocopier Charges	176.98
E ETOZEOE	40.00.0045	Dillo and De site of Oscardil	Australia China Business Council WA National	000.00
EFT37505	10.09.2015	Pilbara Regional Council	Day Dinner 17/09/15	620.60
EFT37506	10.09.2015	Peter Dhu - Public Speaking Events	How to Have Difficult Conversations Workshop - 24/08/15	3,740.00
			Wickham Transfer Station - Investigate And Repair	-,
EFT37507	10.09.2015	Prompt Fencing Pty Ltd	Broken Barrier	1,550.00
		PrintSync Norwest		
EFT37508	10.09.2015	Business Solutions	Photocopier Charges	3,740.00
EFT37509	10.09.2015	Point Parking Pty Ltd	Kta Airport - Carpark Management & Monitoring Fee August 2015	4,643.21
LI 137303	10.03.2013	Pilbara Ice Machines WA		4,043.21
EFT37510	10.09.2015	Pty Ltd	Kta SES - Neo 240 Full Dice Ice Machine	5,082.00
			REAF - 1 X Banner For Sponsors Stage Signage	
EFT37511	10.09.2015	Quicksmart Industries	REAF Events	311.11
EFT37512	10.09.2015	Repco Auto Parts	Plant Repairs	1,822.18
EFT37513	10.09.2015	Red Dot Stores	Youth Shed - Girls Crew Program Protective Behaviours Arts And Crafts	24.05
EFT37513	10.09.2015	Roebourne Dingo Hire	Removal Of Abandoned Vehicles	24.95 1,320.00
20.014	10.00.2010		WRP - Play Room Set Up Baby Toys & Safety	1,020.00
EFT37515	10.09.2015	Kmart Karratha	Equipment	818.00
			Roebourne Community Centre - Painting,	
EFT37516	10.09.2015	Decor8 Australia Pty Ltd	Wickham Entry Statement - Painting	10,780.00
EFT37517	10.09.2015	Seek Limited	HR - Seek Job Ad Pack	2,255.00
EFT37518	10.09.2015	St. John Ambulance Wickham	Cossack Family Day 2015 - Ambulance Standby 19/08/15	561.00
	10.03.2015	Shire Of Wyndham-East		001.00
EFT37519	10.09.2015	Kimberley	Certification Of Plans	165.00
			Kta Airport - Preventive Maintenance Agreement	-
		Designa Sabar Pty Ltd	21/08 To 20/09/15	3,905.60

Chq/EFT	Date	Name	Description	Amount
EFT37521	10.09.2015	Securepay Pty Ltd	Moonrise - Seat Advisor May 2015	324.89
EFT37522	10.09.2015	Scope Business Imaging	Photocopier Charges	2,131.58
		Sirva Pty Ltd T/A Allied		
		Pickfords - Dandenong		
EFT37523	10.09.2015	South	Staff Relocation	5,500.00
EFT37524	10.09.2015	Triangle Filtration	Karratha Golf Works - Filterworx Cover Lid	607.20
E E TOZEOE	40.00.0045	Tox Free (Australia) Pty	7 Mile Waste, KLP, Cossack - Supply & Collect	4 74 4 00
EFT37525	10.09.2015	Ltd	Bins	4,714.60
FFT07500	40.00.0045	Trisleys Hydraulic	KLP - Extra Parts For Major Service Cl2 Drum	100.00
EFT37526	10.09.2015	Services Pty Ltd The Entertainers	Regulator	406.00
		Australia (M Burgan & T	Cossack Art Awards - Travel Expenses For	
EFT37527	10.09.2015	Burgan T/A)	Cossack MC	86.00
EFT37528	10.09.2015	Tensens Group Pty Ltd	KLP - Horizontal Wall Mount Baby Change Station	566.56
			Skate Park Shade Structures - RFT 18-14/15	
EFT37529	10.09.2015	Landmark Products Ltd	Progress Claim #3	102,240.38
			Wickham Entry Statement - Kerb Footpath, Pads and Asphalt, Street Maintenance, Bobcat Profile	
EFT37530	10.09.2015	Supercivil Pty Ltd	and Sweeper	202,353.26
EFT37531	10.09.2015	Telstra Corporation Ltd	Phone Charges	10,600.29
EFT37532	10.09.2015	Horizon Power	Electricity Charges	121,676.50
EFT37533	11.09.2015	Karratha Contracting Pty Ltd	Kta Airport - Floodlight Tower Apron, Kta Depot - Design/Construct New Staircase, Playground Maintenance - Various Sites, KLP - Distribution Board Works, Air Con Maintenance	112,970.96
EFT37534	11.09.2015	Karratha Contracting Pty	KLP - Emergency And Exit Lilghting and Replace Faulty Sensor Lights, Oval Retic Maintenance - Various, Wickham Entry Statement - Backflow Prevention Device, Nickol Park - Retic Repairs, Kta Airport - Replace Oil Pump and Filter	65,528.12
	-	City of Karratha	Payroll deductions	
EFT37535	14.09.2015	T Swetman	Home Ownership Allowance FE 09.09.2015	3,133.67
EFT37536	14.09.2015			555.00
EFT37537 EFT37538	14.09.2015 14.09.2015	A Dorning L Gan	Home Ownership Allowance FE 09.09.2015 Home Ownership Allowance FE 09.09.2015	1,000.00
EFT37539	14.09.2015	P Heekeng	Home Ownership Allowance FE 09.09.2015	1,470.90
EFT37540	14.09.2015	Maxxia Pty Ltd	Payroll deductions	9,038.21
EFT37541	14.09.2015	S Wacher	Home Ownership Allowance FE 09.09.2015	1,394.17
EFT37542	17.09.2015	Australia Post	Postage	6,313.03
EFT37543	17.09.2015	LFA First Response	KLP - Exam Bed for First Aid Room	404.25
EFT37544	17.09.2015	Pilbara Bakeries T/A BT's Bakery	KLP - Cake For One Million Visits Celebration	88.00
EFT37545	17.09.2015	Karratha First National Real Estate	Rates refund for A34427	6,759.96
		Staples Australia		
		(Formerly Corporate	Kta Airport - Screen Brackets For The KATU	
EFT37546	17.09.2015	Express)	Project, Stationery Items	8,551.38
EFT37547	17.09.2015	Transpacific Cleanaway	Supply Secure Document Disposal Bags X 12	751.08
EFT37548	17.09.2015	Chandler Macleod	Labour Hire	9,433.60
EFT37549	17.09.2015	Garrards Pty Ltd	Stock	579.13
EFT37550	17.09.2015	Hathaway's Lubricants	Stock	130.90
EFT37551	17.09.2015	ITVision	Model/Billing To Raise Rates For 2015/16, Software Upgrade	10,362.00
EFT37552	17.09.2015	lspx	ADSL2+ Data Services For Dampier & Wickham Library 06/09 To 05/10/15	122.50
EFT37553	17.09.2015	Karratha Districts Junior Soccer Association Midalia Steel T/A	Cancelled Cheque	0.00
EFT37554	17.09.2015	Onesteel	Fencing - 24 Wire Rope Grips	147.97
EFT37555	17.09.2015	WALGA	Opening Welcome Reception For Councillor	60.01
	11.00.2010	Ngarliyarndu Bindirri	Labour Hire For Cossack Art Awards Bump In -	00.01
EFT37556	17.09.2015	Aboriginal Corp.	16/07/15	423.72
EFT37557	17.09.2015	Poolmart Karratha	KLP - Box Of Phenol Red For Pooltest Kit	926.00
EFT37558	17.09.2015	Parry's Merchants	Stock	220.85
EFT37559	17.09.2015	Perth Irrigation Centre	Stock	376.00
	11.00.2010	St John Ambulance-	KLP - Stock To Resupply First Aid Cabinets	57 0.00
EFT37560	17.09.2015	Karratha	Throughout KLP	31.10

Chq/EFT	Date	Name	Description	Amount
EFT37561	17.09.2015	BP Australia - Bulk Fuel (Reliance Petroleum)	Bulk Fuel - Unleaded Petrol	1,777.73
LI 137301	17.09.2013	Helloworld North West		1,777.75
		Karratha (Aspen View		
EFT37562	17.09.2015	Pty Ltd)	REAF 2015 - Flights For Performers	34,417.00
EFT37563 EFT37564	17.09.2015	TNT Express	Freight	98.01
EF137564	17.09.2015	The Retic Shop Worksense Safety &	Retic Stock	1,605.27
EFT37565	17.09.2015	Workwear	Protective Work Boots	607.01
EFT37566	17.09.2015	Atom Supply	Stock	1,675.96
EFT37567	17.09.2015	Auslec	WRP - Light Globes For Rugby Light Post	759.00
EFT37568	17.09.2015	Australasian Performing Right Assoc (APRA)	KLP - Music License For Fitness Centre And Group Fitness Classes 01/09 To 31/11/15	1,444.74
EFT37569	17.09.2015	AEC Group Ltd	Business Case Review Economic & Social Impact Analysis National Stronger Regions Fund Application For The Kta Arts & Community Precinct Project	4,197.60
EFT37570	17.09.2015	Civica Pty Ltd	Kta Library - Training On Stock Rotation For All Libraries	55.00
EFT37571	17.09.2015	BOC Limited	Stock	524.99
EFT37572	17.09.2015	Bunzl Ltd	Stock	1,197.42
EFT37573	17.09.2015	BC Lock & Key	Lock Change	653.71
EFT37574	17.09.2015	L McGlenchy Bodyscience	40 Mile Beach Caretaker - Fuel And Gas Reimbursement	137.80
EFT37575	17.09.2015	International	KLP - Protein Drinks Protein Bars	79.20
EFT37576	17.09.2015	BMT JFA Consultants Pty Ltd	Back Beach Feasibility Study	8,803.08
EFT37577	17.09.2015	Centurion Transport Co Pty Ltd	Freight	437.26
EFT37578	17.09.2015	Covs Parts Pty Ltd (formerly Coventry Group Ltd)	Parts for Repairs	309.84
EFT37579	17.09.2015	Chemform	Stock	1,042.80
EFT37580	17.09.2015	Concept Audio Visual	KLP - 1x Grandview Scissor Lift Screen	772.99
EFT37581	17.09.2015	Commander Centre	Professional IT Services - Investigate, Fault Find and Rectify WRP - Hire Of EWP, Labour Hrs to Realign	363.00
EFT37582	17.09.2015	Coral Coast Electrical	Floodlights	3,989.17
EFT37583	17.09.2015	CS Legal (The Pier Group Pty Ltd t/as)	Legal Costs - Debt Recovery	758.41
EFT37584	17.09.2015	Data#3 Limited	CCT GOV Lvl 1 Renewal 12 Mths	4,261.16
EFT37585	17.09.2015	Pro AV Solutions WA	Kta Airport - Vogel PFW6870 Video Wall Pop-Out Module	16,034.48
EFT37586	17.09.2015	Aus Media TV Pty Ltd	Rio Tinto Partnership Video Filming And Editing - 2015	5,200.00
EFT37587	17.09.2015	Firedam Civil Pty Ltd	Kta Airport - Hydraulic Upgrade Supply And Installation Of Valve	5,280.00
EFT37588	17.09.2015	Feel Creative Pty Ltd	Updates To Airport Parking Calculations	165.00
		Global Scaffold	Cemetery Maintenance - Aluminium Scaffolding Boards For Cemetery Grave Activities	961.40
EFT37589 EFT37590	17.09.2015 17.09.2015	Home Hardware Karratha	General Hardware Items - Various	<u>961.40</u> 119.31
	11.00.2010	Harvey Norman Karratha		110.01
EFT37591	17.09.2015	(Karrathavit Pty Ltd t/as)	Police Barracks Backpackers - Microwave Oven KTA Airport - Building Code Of Australia	338.00
EFT37592	17.09.2015	lan Lush & Associates	Compliance Audit	1,763.19
EFT37593	17.09.2015	Jason Signmakers	Traffic Control Equipment - No Parking on Road Verge Signs	1,057.65
EFT37594	17.09.2015	James Bennett Pty Limited	Library - New Resources	164.41
EFT37595	17.09.2015	Karratha Veterinary Hospital	Animal Control	438.25
EFT37596	17.09.2015	Kwik Kopy Printing Centre	Preparation And Printing Of 5000 Mechanical Job Cards	812.50
EFT37597	17.09.2015	Kott Gunning Komatsu Australia Pty	Legal Advice	366.52
EFT37598	17.09.2015	Ltd	Parts for Repairs	32.27

Chq/EFT	Date	Name	Description	Amount
		Rikker Holdings Pty Ltd		
FFT07500	17.00.0015	T/A Karratha Tilt Tray		0 005 50
EFT37599	17.09.2015	And Towing Karratha Automotive	Removal/Disposal Of Abandoned Vehicles	2,095.50
EFT37600	17.09.2015	Group	Supply And Fit Nudge Bar	1,860.00
		•	Reimbursement For Taxis & Meals 23-26/08/15	
EFT37601	17.09.2015	A Kett	RASC & RICM Meetings	248.37
		Leethall Constructions	7 Mile Waste - Supply And Install 2 New Shade	
EFT37602	17.09.2015	Pty Ltd	Sails Posts And Footings	7,964.00
		Steven Lutey - Public Trustee Act As Trustee		
EFT37603	17.09.2015	For Steven Lutev	Rates refund for A52227	2,380.89
			Reimbursement For Accommodation WARCA	_,000100
EFT37604	17.09.2015	J MacDonagh	Econ Analysis Training 02-06/09/15	430.40
		NW Communications &		
EFT37605	17.09.2015	IT Specialists	Supply And Fit UHF Unit	892.05
			Millars Well Primary - Storm Water Drain Tree	
			Removal And Clean Up, Wickham Entry	
		North West Tree	Statement - Transplant Palms, Bulgarra Oval - Remove Stump, Baynton - Stormwater Drain Tree	
EFT37606	17.09.2015	Services	Removal, Hospital Rd - Tree Pruning	24,179.80
EFT37607	17.09.2015	Nickol Bay Hospital	Medical Appointments	245.00
		Neverfail Springwater Pty		
EFT37608	17.09.2015	Ltd - 7 Mile Waste Account	15 Litre Spring Water Refills	162.05
EF137000	17.09.2015	Neverfail Springwater Pty		162.95
		Ltd - Wickham Transfer		
EFT37609	17.09.2015	Station	15 Litre Spring Water Refills	15.95
		Neils Reticulation And		
EFT37610	17.09.2015	Landscaping	Investigate And Repair Reticulation In Gardens	703.12
EFT37611 EFT37612	17.09.2015	Pilbara Motor Group Pilbara Institute	Parts for Repairs Microsoft Excel Intermediate - 28/08/15	31.33
EF13/012	17.09.2015	PaperCut Software	Microsoft Excer intermediate - 26/08/15	304.05
EFT37613	17.09.2015	International Pty Ltd	Papercut 1 Year Upgrade Assurance And Support	294.80
		Paramount Pictures	Moonrise Cinema - Screening Fee Mission	
EFT37614	17.09.2015	Australia	Impossible 5 - Rogue Nation 29/8/15	422.40
			WRP - Supply And Install Stainless Steel Wire And	
EFT37615	17.09.2015	Prompt Fencing Pty Ltd	Stainless Steel Bolts To Fencing	5,769.50
	17.00.0015	Michael Goldberg T/A	KI D. Do positional A2 Dedactal Standa	716 40
EFT37616	17.09.2015	Poster Passion	KLP – Re positional A3 Pedestal Stands Fujitsu ScanSnap SV600 Overhead Scanner (A3)	716.43
EFT37617	17.09.2015	Proscan Australia Pty Ltd	For Local History	1,065.00
EFT37618	14.09.2015	Repco Auto Parts	Parts for Repairs	695.73
EFT37619	14.09.2015	Roebourne Dingo Hire	Removal/Disposal Of Abandoned Vehicles	220.00
EFT37620	14.09.2015	Statewide Bearings	Parts for Repairs	44.00
			WRP - Play Program Toys Dvd Player Aux Leads	
EFT37621	14.09.2015	Kmart Karratha	Furniture, Youth Shed - Laminator, Program Supplies	578.00
		Shelf Cleaning Services	WRP - Industrial Strip & Seal Wickham	010100
EFT37622	14.09.2015	Pty Ltd	Community Hall	1,392.00
EFT37623	14.09.2015	Seatadvisor Pty Ltd	Moonrise Cinema - Ticket Sales For August	1,087.90
EFT37624	14.09.2015	Scope Business Imaging	Photocopier Charges	2,956.70
EFT37625	14.09.2015	Skilled Group Limited	Labour Hire	2,379.28
	14.00.0045	Snakes Harmful and	Wickham Transfer Station - Standard Snake	407.00
EFT37626	14.09.2015	Harmless	Catching Kit	187.00
		Site Environmental and Remediation Services		
EFT37627	14.09.2015	Pty Ltd	Refund For Over Payment Of Invoices	1,863.53
EFT37628	14.09.2015	STP Consultants	Kta Airport - Inspection Of Foundation Detail	3,884.34
		-	Kta Airport Terminal Upgrade - IT Works, Wireless	,
			Access Points, SmartZone Licenses, 4G USB	
			Modem and SMA adaptors. 12 months Access.	
		Technical Services	Pre-Configuration of Equipment, Remote Support, Monitoring with Proactive Maintenance Visit - May	
EFT37629	14.09.2015	Group Pty Ltd	2016	16,738.70
			UNIFLEET Fleet Management System Fee -	
EFT37630	14.09.2015	Uniqco (WA) Pty Ltd	September 2015	4,290.00

Chq/EFT	Date	Name	Description	Amount
		Karratha Timber &		
		Building Supplies		
EFT37631	14.09.2015	(Formerly Versatile)	General Hardware Items - Various	942.97
EFT37632	14.09.2015	VCC Draduata Dtv/ Ltd	KLP - Bona Cleaner Refresher And Remover Indoor Court Maintenance	E04 E4
EFT37632 EFT37633	14.09.2015	VCS Products Pty Ltd Woolworths (WA) Ltd	Youth Shed & WRP - Cafe Stock	584.54 542.85
EF137033	14.09.2015	Wormald Australia Pty	Foull Shed & WRF - Cale Slock	542.65
EFT37634	14.09.2015	Ltd	KLP - Portable Fire Extinguishers Repairs/Defects	1,241.90
		Waste Management		
EFT37635	14.09.2015	Association Of Aust	Advertising - Employment Opportunities	880.00
EFT37636	14.09.2015	Wurth Australia Pty Ltd	Parts for Repairs	1,551.45
FFT07007	44.00.0045	A 14/	Reimbursement - Utilities as per Employment	
EFT37637	14.09.2015	A Wear WT Design Studio	Contract Computers For Communities Advertisement	93.90
EFT37638 EFT37639	14.09.2015 14.09.2015	Yakka Pty Ltd	Uniforms	792.00
EF13/039	14.09.2015	Australian Taxation	Uniforms	1,095.05
EFT37640	16.09.2015	Office	Payroll deductions	345,970.00
EFT37641	16.09.2015	Child Support Agency	Payroll deductions	1,863.77
			Member Contributions To The Pilbara Regional	,
EFT37642	17.09.2015	Pilbara Regional Council	Council - Quarter 1 FY 15/16	60,500.00
EFT37643	17.09.2015	Telstra Corporation Ltd	Telephone Charges	44.95
EFT37644	17.09.2015	Water Corporation	Water Usage Charges	28,356.66
EFT37645	17.09.2015	Water Corporation	Water Usage Charges	4,179.47
		Karratha First National		
EFT37646	18.09.2015	Real Estate	Lease Payments	8,147.32
EFT37647	18.09.2015	North West Realty	Lease Payments	8,255.95
EFT37648	18.09.2015	Pilbara Real Estate	Lease Payments	9,650.00
EFT37649	18.09.2015	Ray White Real Estate	Lease Payments	6,433.33
EFT37650	18.09.2015	Finbar Karratha Pty Ltd	Lease Payments	4,333.33
		T F Woollam & Son Pty Ltd T/A Woollam	Karratha Airport Tarminal Ungrado Draiaat PET	
EFT37651	17.09.2015	Constructions	Karratha Airport Terminal Upgrade Project RFT 27-13/14 - Progress Claim	719,268.52
EFT37652	21.09.2015	D Blanket	Travel Assistance Trust Withdrawal	1,680.00
EFT37653	21.09.2015	S Mcewan	Travel Assistance Trust Withdrawal	15,160.00
EFT37654	21.09.2015	C Carlow	Refund - ASIC Bond	50.00
EFT37655	24.09.2015	Avis Australia Car Hire	Kta Airport - 07-09/09/15 Electrical ATI Car Rental	213.86
EFT37656	24.09.2015	Chefmaster Australia	Stock	1,722.75
		Staples Australia		· ·
		(Formerly Corporate		
EFT37657	24.09.2015	Express)	Stationery items - Various	1,646.66
		Childrens Services Support Unit WA Inc -	Cossack Family Day - Donation For Arts And	
EFT37658	24.09.2015	CSSU	Crafts Stall Face painting And Mask Making	1,000.00
EFT37659	24.09.2015	Chandler Macleod	Labour Hire	9,315.68
			Cossack Family Day - Production For Cossack	0,0.000
EFT37660	24.09.2015	Signature Music Pty Ltd	Family Day 19/07/15	3,798.30
EFT37661	24.09.2015	Department of Transport	Vehicle Search Fees	67.00
		Blue Hat Cleaning		
		Services T/A Damel		
EFT37662	24.09.2015	Cleaning Services	Vacate Clean 22/08/15	2,098.25
EFT37663	24.09.2015	GHD Pty Ltd	Kta Airport - Undertake Bore Monitoring	2,750.00
EFT37664	24.09.2015	Hathaway's Lubricants	Plant Repairs	972.96
		Karratha Districts Junior	Bucks For Bags Donation - Mt Welcome 26/08/15	
EFT37665	24.09.2015	Soccer Association	350+ Bags	4,000.00
FFT07000	04.00.0045	Leisure Institute Of WA	KLP - Conference Fees Attendance at The LIWA	4 0 4 0 0 0
EFT37666	24.09.2015	Aquatics (Inc)	Annual Conference 10-11/08/15	1,240.00
EFT37667	24 00 2015	M Joyce Crano Hiro	Crane Hire - To Lift Tandem Axle Trailer With Generator Load Tester 24/08/15	172 00
LE13/00/	24.09.2015	M Joyce Crane Hire	1 1	173.86
EFT37668	24.09.2015	WALGA	Vendor panel - Equotes For Local Suppliers Silver Licence	13,200.00
	21.00.2010	Tyrepower Karratha /		10,200.00
		North West 4WD (MAC		
EFT37669	24.09.2015	Tyres Pty Ltd)	Plant Repairs	1,324.00
			Teesdale Place - Equipment Check And Cleaning	, -,
	24.09.2015	Poolmart Karratha	Of Cell	1,632.50
EFT37670	24.09.2015	T ooiman Nanama	KLP - Monthly Rental for Water Cooler - Sept 2015	1,052.50

	Date	Name	Description	Amount
EFT37672	24.09.2015	B Pezzali	Reimbursement For Cable Tracer Tone Generator	159.50
EFT37673	24.09.2015	Poinciana Nursery	Kta Airport - Labour To Weed And Tidy Up Garden Beds 09/09/15	322.80
EFT37674	24.09.2015	Roebourne School P&C	Cemetery Conservation Day Catering - Roebourne 2 Mile And Wickham	407.00
EFT37675	24.09.2015	St Lukes College	Donation Towards St Luke's Presentation Evening - Policy CS-06	175.00
		Ŭ	REAF - Venue Hire For Dance Fusion	
EFT37676	24.09.2015	St Pauls Primary School	Performances Rehearsal On 23/09/15	175.00
		Helloworld North West		
EFT37677	24.09.2015	Karratha (Aspen View Pty Ltd)	Flights For REAF - Hegedus Lion Ferris	1,563.93
EFT37678	24.09.2015	TNT Express	Freight	632.27
EFT37679	24.09.2015	Department of Transport	Vehicle Registration	23.35
EFT37680	24.09.2015	Telstra Corporation Ltd	Telephone Charges	5,456.93
EFT37681	24.09.2015	Horizon Power	Electricity Charges	15,702.00
EFT37682	24.09.2015	Water Corporation	Water Usage Charges	10,351.07
		Department Of Fire And Emergency Services		
EFT37683	22.09.2015	(ESL Payments)	2015/16 Emergency Services Levy - 1st Quarter	553,264.20
EFT37684	24.09.2015	Firedam Civil Pty Ltd	Karratha Airport Hydraulics Upgrade - RFT 09- 11/12 - Final Release of Retention	259,709.82
			Kta Airport - Screening And Security Services July	
EFT37685	24.09.2015	MSS Security	2015	264,345.00
		Worksense Safety &		
EFT37686	24.09.2015	Workwear	Safety Boots	182.20
EFT37687	24.09.2015	Atom Supply	Stock	1,130.61
EFT37688	24.09.2015	J Blackwood & Son Pty Limited	Stock	385.00
EFT37689	24.09.2015	Auslec	Stock	769.69
EFT37690	24.09.2015	Onyx (Aust) Pty Ltd	Catering For Citizenship Ceremony 14/07/15	736.50
EFT37691	24.09.2015	Protector Alsafe	Safety Boots	279.75
EFT37692	24.09.2015	Abco Products	Stock	1,209.78
EFT37693	24.09.2015	Assetic Australia Pty Ltd	Perform Close Of Financial Year And Load Revaluation Data In MyData For FY 2015, Generating Required Financial Reports	7,700.00
			Kta Airport - Data Reporting And Billing Services	
EFT37694	24.09.2015	Avdata Australia	For July	1,498.03
EFT37695	24.09.2015	ROL-WA Pty Ltd T/A Allpest WA	Pest Control - Inspections	6,049.40
EFT37696	24.09.2015	Ashdown-Ingram	Parts for Repairs	0445
				64.15
EFT37697	24.09.2015	BOC Limited	KLP - BOC Gas For Klp Programs	64.15 196.17
EFT37697 EFT37698	24.09.2015 24.09.2015	BOC Limited Bunzl Ltd	KLP - BOC Gas For Klp Programs Stock	
				196.17
EFT37698	24.09.2015	Bunzl Ltd	Stock	196.17 191.40
EFT37698 EFT37699 EFT37700	24.09.2015 24.09.2015 24.09.2015	Bunzl Ltd Beaurepaires BC Lock & Key Building Commission	Stock Plant Repairs Roebourne Community Centre - Supply/Recode Locksets And Supply Keys	196.17 191.40 2,417.94 1,903.06
EFT37698 EFT37699 EFT37700 EFT37701	24.09.2015 24.09.2015 24.09.2015 24.09.2015	Bunzl Ltd Beaurepaires BC Lock & Key Building Commission (Building Services Levy)	Stock Plant Repairs Roebourne Community Centre - Supply/Recode Locksets And Supply Keys BSL August 2015 - Building Permits	196.17 191.40 2,417.94 1,903.06 8,880.14
EFT37698 EFT37699 EFT37700	24.09.2015 24.09.2015 24.09.2015	Bunzl Ltd Beaurepaires BC Lock & Key Building Commission	Stock Plant Repairs Roebourne Community Centre - Supply/Recode Locksets And Supply Keys	196.17 191.40 2,417.94 1,903.06
EFT37698 EFT37699 EFT37700 EFT37701	24.09.2015 24.09.2015 24.09.2015 24.09.2015	Bunzl Ltd Beaurepaires BC Lock & Key Building Commission (Building Services Levy) BP Australia Pty Ltd Centurion Transport Co Pty Ltd	Stock Plant Repairs Roebourne Community Centre - Supply/Recode Locksets And Supply Keys BSL August 2015 - Building Permits	196.17 191.40 2,417.94 1,903.06 8,880.14
EFT37698 EFT37699 EFT37700 EFT37701 EFT37702 EFT37703	24.09.2015 24.09.2015 24.09.2015 24.09.2015 24.09.2015 24.09.2015	Bunzl Ltd Beaurepaires BC Lock & Key Building Commission (Building Services Levy) BP Australia Pty Ltd Centurion Transport Co Pty Ltd Coca-Cola Amatil	Stock Plant Repairs Roebourne Community Centre - Supply/Recode Locksets And Supply Keys BSL August 2015 - Building Permits Bulk Diesel Purchase Freight	196.17 191.40 2,417.94 1,903.06 8,880.14 7,070.34 517.28
EFT37698 EFT37699 EFT37700 EFT37701 EFT37702 EFT37703 EFT37704	24.09.2015 24.09.2015 24.09.2015 24.09.2015 24.09.2015 24.09.2015 24.09.2015 24.09.2015	Bunzl Ltd Beaurepaires BC Lock & Key Building Commission (Building Services Levy) BP Australia Pty Ltd Centurion Transport Co Pty Ltd Coca-Cola Amatil (Holdings) Ltd	Stock Plant Repairs Roebourne Community Centre - Supply/Recode Locksets And Supply Keys BSL August 2015 - Building Permits Bulk Diesel Purchase Freight Youth Shed - Cafe Drinks and Coffee	196.17 191.40 2,417.94 1,903.06 8,880.14 7,070.34 517.28 451.74
EFT37698 EFT37699 EFT37700 EFT37701 EFT37702 EFT37703 EFT37704 EFT37705	24.09.2015 24.09.2015 24.09.2015 24.09.2015 24.09.2015 24.09.2015 24.09.2015 24.09.2015 24.09.2015	Bunzl Ltd Beaurepaires BC Lock & Key Building Commission (Building Services Levy) BP Australia Pty Ltd Centurion Transport Co Pty Ltd Coca-Cola Amatil (Holdings) Ltd Chemform	Stock Plant Repairs Roebourne Community Centre - Supply/Recode Locksets And Supply Keys BSL August 2015 - Building Permits Bulk Diesel Purchase Freight Youth Shed - Cafe Drinks and Coffee Stock	196.17 191.40 2,417.94 1,903.06 8,880.14 7,070.34 517.28 451.74 315.92
EFT37698 EFT37699 EFT37700 EFT37701 EFT37702 EFT37703 EFT37704 EFT37705 EFT37706	24.09.2015 24.09.2015 24.09.2015 24.09.2015 24.09.2015 24.09.2015 24.09.2015 24.09.2015 24.09.2015	Bunzl Ltd Beaurepaires BC Lock & Key Building Commission (Building Services Levy) BP Australia Pty Ltd Centurion Transport Co Pty Ltd Coca-Cola Amatil (Holdings) Ltd Chemform Crommelins Machinery	Stock Plant Repairs Roebourne Community Centre - Supply/Recode Locksets And Supply Keys BSL August 2015 - Building Permits Bulk Diesel Purchase Freight Youth Shed - Cafe Drinks and Coffee Stock Stock Reimbursement - Utilities as per Employment	196.17 191.40 2,417.94 1,903.06 8,880.14 7,070.34 517.28 451.74 315.92 40.96
EFT37698 EFT37699 EFT37700 EFT37701 EFT37702 EFT37703 EFT37704 EFT37705 EFT37706 EFT37707	24.09.2015 24.09.2015 24.09.2015 24.09.2015 24.09.2015 24.09.2015 24.09.2015 24.09.2015 24.09.2015 24.09.2015	Bunzl Ltd Beaurepaires BC Lock & Key Building Commission (Building Services Levy) BP Australia Pty Ltd Centurion Transport Co Pty Ltd Coca-Cola Amatil (Holdings) Ltd Chemform Crommelins Machinery M Cameron Clark Tiling Services T/A	Stock Plant Repairs Roebourne Community Centre - Supply/Recode Locksets And Supply Keys BSL August 2015 - Building Permits Bulk Diesel Purchase Freight Youth Shed - Cafe Drinks and Coffee Stock Stock Reimbursement - Utilities as per Employment Contract	196.17 191.40 2,417.94 1,903.06 8,880.14 7,070.34 517.28 451.74 315.92 40.96 180.00
EFT37698 EFT37699 EFT37700 EFT37701 EFT37702 EFT37703 EFT37704 EFT37705 EFT37706	24.09.2015 24.09.2015 24.09.2015 24.09.2015 24.09.2015 24.09.2015 24.09.2015 24.09.2015 24.09.2015	Bunzl Ltd Beaurepaires BC Lock & Key Building Commission (Building Services Levy) BP Australia Pty Ltd Centurion Transport Co Pty Ltd Coca-Cola Amatil (Holdings) Ltd Chemform Crommelins Machinery M Cameron	Stock Plant Repairs Roebourne Community Centre - Supply/Recode Locksets And Supply Keys BSL August 2015 - Building Permits Bulk Diesel Purchase Freight Youth Shed - Cafe Drinks and Coffee Stock Stock Reimbursement - Utilities as per Employment Contract Kta Depot - Replace Tiles With Industrial Vinyl	196.17 191.40 2,417.94 1,903.06 8,880.14 7,070.34 517.28 451.74 315.92 40.96
EFT37698 EFT37699 EFT37700 EFT37701 EFT37702 EFT37703 EFT37704 EFT37705 EFT37706 EFT37707	24.09.2015 24.09.2015 24.09.2015 24.09.2015 24.09.2015 24.09.2015 24.09.2015 24.09.2015 24.09.2015 24.09.2015	Bunzl Ltd Beaurepaires BC Lock & Key Building Commission (Building Services Levy) BP Australia Pty Ltd Centurion Transport Co Pty Ltd Coca-Cola Amatil (Holdings) Ltd Chemform Crommelins Machinery M Cameron Clark Tiling Services T/A Choices Flooring Dee Credaro	Stock Plant Repairs Roebourne Community Centre - Supply/Recode Locksets And Supply Keys BSL August 2015 - Building Permits Bulk Diesel Purchase Freight Youth Shed - Cafe Drinks and Coffee Stock Stock Reimbursement - Utilities as per Employment Contract	196.17 191.40 2,417.94 1,903.06 8,880.14 7,070.34 517.28 451.74 315.92 40.96 180.00
EFT377698 EFT37700 EFT37701 EFT37702 EFT37703 EFT37704 EFT37705 EFT37706 EFT37707 EFT37707	24.09.2015 24.09.2015 24.09.2015 24.09.2015 24.09.2015 24.09.2015 24.09.2015 24.09.2015 24.09.2015 24.09.2015 24.09.2015	Bunzl Ltd Beaurepaires BC Lock & Key Building Commission (Building Services Levy) BP Australia Pty Ltd Centurion Transport Co Pty Ltd Coca-Cola Amatil (Holdings) Ltd Chemform Crommelins Machinery M Cameron Clark Tiling Services T/A Choices Flooring	Stock Plant Repairs Roebourne Community Centre - Supply/Recode Locksets And Supply Keys BSL August 2015 - Building Permits Bulk Diesel Purchase Freight Youth Shed - Cafe Drinks and Coffee Stock Stock Reimbursement - Utilities as per Employment Contract Kta Depot - Replace Tiles With Industrial Vinyl Sale of Artwork 2015 Cossack Art Awards - The	196.17 191.40 2,417.94 1,903.06 8,880.14 7,070.34 517.28 451.74 315.92 40.96 180.00 3,053.60

Chq/EFT	Date	Name	Description	Amount
		Department Of		
EFT37712	24.09.2015	Agriculture	Rates refund for A33968	4,302.56
EFT37713	24.09.2015	Elan Media Partners	Library - New resources	140.72
EFT37714	24.09.2015	Fuel Fix Pty Ltd	Pressure Test Compressor	2,420.00
EFT37715	24.09.2015	Foxtel For Business	WRP - Foxtel Business Package 22/09/15 To 21/06/16	2,459.99
EFT37716	24.09.2015	Julie Ford	Sale of Artwork 2015 Cossack Art Awards - The Meekatharra Job	1,087.50
LITOTTO	24.00.2010	Global Security		1,007.00
EFT37717	24.09.2015	Management (WA) Prime Media Group	KLP Nightly Security Patrols - August 2015	5,626.50
EFT37718	24.09.2015	(GWN7)	Television Campaign CAA July 13-27	5,483.50
EFT37719	24.09.2015	Goldplay Holdings Pty Ltd	7 Mile Waste - Construction of Road to Tip Face 40 Tonne Moxi 08/09/2015	24,640.00
EFT37720	24.09.2015	Cobotoch Pty/Ltd	REAF - Gobo Design And Creation For 4 X Generic Black And White REAF Gobo	852 50
EFT37720 EFT37721	24.09.2015	Gobotech Pty Ltd Home Hardware Karratha	General Hardware Items - Various	852.50 278.93
EFT37722	24.09.2015	The Honda Shop	Stock	68.80
EFT37723	24.09.2015	Harvey Norman Karratha (Karrathavit Pty Ltd t/as)	IT General Expenses - Display Port Cables (2M)	299.25
			Weed Spraying in Roundabouts, Surrounding	
EFT37724	24.09.2015	Handy Hands Pty Ltd	Drains, Bridges and Footpaths	30,202.00
		Arcadis Australia Pacific	Consultancy Work To Review Technical Design	
		Pty Ltd (Formerly Hyder	Alternatives Being Proposed By The ERS	
EFT37725	24.09.2015	Consulting)	Construction Contractor Reimbursement - Cleaverville Beach Caretaker	2,772.00
EFT37726	24.09.2015	B Hogan	Fuel	92.75
		Harrington Jacobs Family		
EFT37727	24.09.2015	Trust T/A Verb Adverting	TVC Production For REAF 2015	2,915.00
EFT37728	24.09.2015	Iron Mountain Australia Pty Ltd	Monthly Storage Of Building Services Archives For August 2015	797.54
EFT37729	24.09.2015	Ibis Styles Karratha	Accommodation - K Miller 31/08 To 1/09 Chemalert Training On 01-02/09/15	518.00
EFT37730	24.09.2015	Isubscribe Pty Ltd	Library - Magazine Subscription Renewals	301.54
EFT37731	24.09.2015	Jason Signmakers	Traffic Control Equipment - Stop Go Batons	499.99
EFT37732	24.09.2015	J G Graphix	Decals And Measure Up	456.50
		•	Transport - Grader From Sherlock Stn Turn-Off To	
EFT37733	24.09.2015	JSS Logistics Pilbara	Wickham Transfer Station	907.50
		James Bennett Pty		
EFT37734	24.09.2015	Limited	Library - New resources	508.59
EFT37735	24.09.2015	Jolly Good Auto Electrics	Plant Repairs	1,604.90
EFT37736	24.09.2015	Beyond Carpentry Contracting	Baynton Oval & Millars Well Oval - Form Up and Raise Concrete in Bbgs Areas	5,414.20
EFT37737	24.09.2015	Karratha Smash Repairs	Plant Repairs	1,668.35
EFT37738	24.09.2015	Keyspot Services	Supply And Cut Keys	70.00
EFT37739	24.09.2015	Karratha Veterinary Hospital	Animal Control	33.50
21101103	27.00.2013	Kwik Kopy Printing	Development Services - Printing Of Dog And Cat	00.00
EFT37740	24.09.2015	Centre	Registrations	850.17
EFT37741	24.09.2015	Komatsu Australia Pty Ltd	Plant Repairs	9,117.89
			Records Management - Monthly Storage	
EFT37742	24.09.2015	Karratha Self Storage	September 2015 Wickham Entry Statement - Supply And Lay	450.00
EFT37743	24.09.2015	KW Civil Pty Ltd	Concrete Garden Kerb Edging	32,742.60
		Rikker Holdings Pty Ltd T/A Karratha Tilt Tray		
EFT37744	24.09.2015	And Towing	Removal Of Abandoned Vehicles	198.00
EFT37745	24.09.2015	Wesfarmers Kleenheat Gas Pty Ltd	KLP - Bulk LPG 13/08/15	1,205.52
		Karratha Panel & Paint		
		(Tunstead Family Trust		
EFT37746	24.09.2015	T/A)	Removal Of Abandoned Vehicles	440.00
EFT37747	24.09.2015	Landgate	Valuation Services - 04/07 To 31/07/15	3,080.13
EFT37748	24.09.2015	Land Surveys NPJS Pty Ltd	7 Mile Waste - Road Pegging Required Out At The Waste Facility	1,452.00

Chq/EFT	Date	Name	Description	Amount
EFT37749	24.09.2015	Modern Teaching Aids Pty Ltd (MTA)	KLP - Crèche Carpet	359.57
EFT37750	24.09.2015	MAK Industrial Water Solutions Pty Ltd	Kta Airport - WWTP Service & Operations Monthly Management For August.	20,259.10
EFT37751	24.09.2015	Marsh Advertising Agencies	Cancelled Cheque	0.00
EFT37752	24.09.2015	Redwave Media Ltd	Robbie & Adam Host Live Show To Launch REAF Program On Lawn At Council Offices	3,300.00
EFT37753	24.09.2015	North West Tree Services	Gap Ridge Industrial Area - Drainage Clean Out	2,129.60
EFT37754	24.09.2015	Neverfail Springwater Pty Ltd - 7 Mile Waste Account	7 Mile Waste - Water Cooler Rental	302.25
EFT37755	24.09.2015	Neils Reticulation And Landscaping	Replace Reticulation Box And Reset Watering Timer	739.70
EFT37756	24.09.2015	North West Waste Alliance	Kta Street Sweeping For August 2015	39,405.36
EFT37757	24.09.2015	Nielsen Liquid Waste Services Pty Ltd	Cleaverville Beach - Pump Sullage Tanks	2,446.00
EFT37758	24.09.2015	Outback Labour Services Pty Ltd T/A Capricorn Fuel Distributors	Bulk Diesel Purchase	17,311.68
EFT37759	24.09.2015	Pilbara Institute	Moonrise Cinema - Booking Of Venue For April Screenings	3,710.00
EFT37760	24.09.2015	Prompt Fencing Pty Ltd	Kta Airport - Supply & Install Pallet Racking System With Storages Cages Rated To 2400kg Per Bay	6,842.00
EFT37761	24.09.2015	Initial Hygiene	Purchase of Metal Lockable Sharps Surrounds - Karratha Airport	2,915.00
EFT37762	24.09.2015	Pacer Legal Pty Ltd	Legal Advice	990.00
EFT37763	24.09.2015	Quick Corporate Australia Pty Ltd	Kta Airport - Recycled Plastic High Chairs	629.31
EFT37764	24.09.2015	Repco Auto Parts	Stock	618.05
EFT37765	24.09.2015	State Law Publisher	Development Services - Amendment 36 Gazetted	85.50
EFT37766	24.09.2015	Statewide Bearings	Plant Repairs	500.85
EFT37767	24.09.2015	Kmart Karratha	KLP - Stationery Leonard Way - Patch And Paint Ceilings To Bed	110.50
EFT37768 EFT37769	24.09.2015 24.09.2015	Decor8 Australia Pty Ltd Soundgear Australia	Kitchen And Dining Rooms WRF - Supply/Deliver GF Audio Equipment	<u>1,870.00</u> 6,515.00
EFT37709	24.09.2015	Securepay Pty Ltd	Moonrise Cinema - Securepay August 2015	134.64
EFT37771	24.09.2015	SMC Building Pty Ltd	Streetscape - Melaleuca 35L Roebourne Street	2,560.00
EFT37772	24.09.2015	Scope Business Imaging	Photocopier Charges	397.61
EFT37773	24.09.2015	Skilled Group Limited	Labour Hire	2,407.94
EFT37774	24.09.2015	Scott Printers Pty Ltd	REAF Programs And Collateral Printing Gap Ridge Waste Plant - Supply Electric Control	3,342.24
EFT37775	24.09.2015	Triangle Filtration Tradelink Plumbing	Assembly	224.40
EFT37776	24.09.2015	Supplies	Parts for Repairs	102.40
EFT37777	24.09.2015	Total Eden Pty Ltd	Stock	252.75
EFT37778	24.09.2015	Turf Whisperer	Golf Course Superintendent - Golf Course Redevelopment Fees	5,872.02
EFT37779	24.09.2015	Technical Services Group Pty Ltd	IT - Ruckus Zone planner Software Electronic Copy	607.20
EFT37780	24.09.2015	Karratha Timber & Building Supplies (Formerly Versatile)	General Hardware Items - Various	864.51
EFT37781	24.09.2015	Vicki Long & Associates (Astron Engineering Pty Ltd)	Yaburara Heritage Trail - Weeding Eradication Program	440.00
EFT37782	24.09.2015	Woolworths (WA) Ltd	Youth Shed - Cafe Stock, KLP Crèche - Nappies Wipes, Catering	1,494.12
EFT37783	24.09.2015	Wormald Australia Pty Ltd	Routine Maintenance Inspections Of Fire Equipment	8,057.50
EFT37784	24.09.2015	Wrapped Creations	Event Management And Staffing Of Da Vinci Machines Exhibition 50% Deposit	29,820.75
EFT37785	24.09.2015	WT Design Studio	REAF - Artwork For Dance Fusion T-shirt Design	660.00

Chq/EFT	Date	Name	Description	Amount
F FT07700	04.00.0045	West Australian	A durantiziana - Maniana	0.000.00
EFT37786	24.09.2015	Newspapers Limited Water Infrastructure	Advertising - Various	8,023.20
		Science and Engineering	Kta Airport - Quarterly Review Of Waste Water	
EFT37787	24.09.2015	P/L	Treatment Plant Operations & Consumables	814.00
		Xelerator Pty Ltd t/a	RFT 15-14/15 - Supply And Installation Of	
EFT37788	24.09.2015	KBSS Engineering	Footpath Lighting Bulgarra & Millars Well	40,178.90
EFT37789	24.09.2015	Yakka Pty Ltd	Uniforms	222.76
EFT37790	28.09.2015	Garry Bailey	Sitting Fee - September 2015	2,791.67
EFT37791	28.09.2015	John Lally	Sitting Fee - September 2015	4,562.50
EFT37792	28.09.2015	Evette Smeathers	Sitting Fee - September 2015	2,791.67
EFT37793	28.09.2015	Fiona White-Hartig	Sitting Fee - September 2015	2,741.67
EFT37794	28.09.2015	David Hipworth	Sitting Fee - September 2015	2,791.67
EFT37795	28.09.2015	Geoffrey Harris	Sitting Fee - September 2015	2,791.67
EFT37796	28.09.2015	Peter Long	Sitting Fee - September 2015	11,125.00
EFT37797	28.09.2015	Janine Miller	Sitting Fee - September 2015	2,791.67
EFT37798	28.09.2015	Michael Benjamin Saylor	Sitting Fee - September 2015	2,791.67
EFT37799	28.09.2015	Robin Vandenberg	Sitting Fee - September 2015	2,791.67
77040	44.00.0045	Vodafone Hutchison	Concelled Charus	470.70
77913	11.06.2015	Australia Pty Limited	Cancelled Cheque	-170.76
77988	24.07.15	Vodafone Hutchison Australia Pty Limited	Cancelled Cheque	-176.09
78041	28.08.2015	City of Karratha	Payroll deductions	1,408.46
78041	28.08.2015	City of Karratha	Payroll deductions	222.00
70042	20.00.2013	Australian Services		222.00
78043	28.08.2015	Union (ASU/MEU Div.)	Payroll deductions	870.80
78044	28.08.2015	Lgrceu	Payroll deductions	102.52
10044	20.00.2010	Dept Of Planning &		102.02
78045	04.09.2015	Infrastructure - Plates	City Of Karratha Plates - 77K	200.00
		Dept Of Planning &		
78046	10.09.2015	Infrastructure - Plates	Cancelled Cheque	0.00
78047	10.09.2015	City Of Stirling	Kta Library - Lost Item Fee	8.80
		Fines Enforcement		
		Registry (Dept Of	Fines - Lodgement Of FERS Enforcement	
78048	17.09.2015	Attorney General)	Certificate Unpaid Fines	2,704.00
78049	17.09.2015	Brooke Giles	Refund - Building Application Fee #150315	156.65
78050	17.09.2015	Ken Morrison	Refund - Building Application Fee #150132	132.50
78051	14.09.2015	Target Australia Pty Ltd	WRP - Ipod For Play Program	221.50
		Building And		
70050	24.00.2015	Construction Industry	DOITE Dessints August 2015	0 705 04
78052	24.09.2015	Training Fund (BCITF)	BCITF Receipts - August 2015	9,725.81
78053	24.09.2015	Dept Of Planning & Infrastructure - Plates	C of Kta Plates - 602K	200.00
10000	24.03.2013		Airport Carparking Paystation Float - September	200.00
78054	24.09.2015	City of Karratha	Quarter 2015	10,905.00
78055	25.09.2015	City of Karratha	Petty Cash	1,176.55
		WA Super (Formerly		.,
DD23738.1	26.08.2015	WALGSP)	Superannuation contributions	113,158.07
DD23738.10	26.08.2015	Essential Super - Tuck	Superannuation contributions	478.71
DD23738.11	26.08.2015	Strategy Oasis	Superannuation contributions	265.64
DD23738.12	26.08.2015	Australian Super	Superannuation contributions	5,026.50
		Local Government		
		Superannuation -		
DD23738.13	26.08.2015	BRISBANE	Superannuation contributions	1,851.51
		AMP Super Directions		
DD23738.14	26.08.2015	Fund	Superannuation contributions	467.05
DD23738.15	26.08.2015	AMP SignatureSuper	Superannuation contributions	562.35
DD23738.16	26.08.2015	NGS Superannuation	Superannuation contributions	590.54
DD23738.17	26.08.2015	OnePath Masterfund	Superannuation contributions	550.62
DD23738.18	26.08.2015	Sunsuper Pty Ltd	Superannuation contributions	1,075.06
DD23738.19	26.08.2015	MLC Nominees Pty Ltd	Superannuation contributions	978.58
DD23738.2	26.08.2015	First State Super	Superannuation contributions	276.71
DD23738.20	26.08.2015	J & S Pryor Super Fund	Superannuation contributions	491.18
DD23738.21	26.08.2015	Cbus	Superannuation contributions	763.82
DD23738.22	26.08.2015	Statewide Super	Superannuation contributions	744.51

Chq/EFT	Date	Name	Description	Amount
DD23738.23	26.08.2015	Rest Superannuation	Superannuation contributions	4,657.53
		MLC Masterkey		
DD23738.24	26.08.2015	Superannuation	Superannuation contributions	1,092.17
DD23738.25	26.08.2015	VicSuper	Superannuation contributions	588.38
DD23738.26	26.08.2015	JR Superannuation Fund	Superannuation contributions	488.22
		Colonial First State Investments Limited		
DD23738.27	26.08.2015	(Super)	Superannuation contributions	484.33
<u>BB20100.21</u>	20.00.2010	CBA Superannuation		101.00
DD23738.28	26.08.2015	Savings Account	Superannuation contributions	266.43
		Club Plus	•	
DD23738.29	26.08.2015	Superannuation Scheme	Superannuation contributions	848.93
		AMP Flexible Lifetime		
DD23738.3	26.08.2015	Superannuation Fund	Superannuation contributions	1,255.67
		Commonwealth		
DD00700.00	00.00.0045	Superannuation Savings		457.00
DD23738.30	26.08.2015	- Bradshaw Prime Super	Superannuation contributions	157.23
DD23738.31	26.08.2015		Superannuation contributions	71.17
DD23738.32	26.08.2015	Jacqueline & Theresa Super Fund	Superannuation contributions	385.11
0023130.32	20.00.2013	Kym Davies		300.11
DD23738.33	26.08.2015	Superannuation Fund	Superannuation contributions	592.84
0020100.00	20.00.2010	Colonial First State		002.01
DD23738.34	26.08.2015	Firstchoice Super	Superannuation contributions	1,424.72
DD23738.35	26.08.2015	AvSUPER FUND	Superannuation contributions	442.74
DD23738.36	26.08.2015	AMP Superleader	Superannuation contributions	247.68
		Superwrap Personal		
DD23738.37	26.08.2015	Super Plan	Superannuation contributions	590.14
		AMP Retirement Trust -		
DD23738.38	26.08.2015	BATT	Superannuation contributions	875.63
DD23738.39	26.08.2015	BT Super For Llfe	Superannuation contributions	1,389.50
DD23738.4	26.08.2015	AXA Generations	Superannuation contributions	738.02
DD23738.40	26.08.2015	Hesta Superannuation	Superannuation contributions	3,091.73
DD00700 44	00.00.0045	Macquarie Super -	Company sting contributions	500.00
DD23738.41	26.08.2015	Hounsham (Jewkes)	Superannuation contributions	523.99
DD23738.5	26.08.2015	ANZ Smart Choice Super	Superannuation contributions	1,440.65
DD23738.6	26.08.2015	Mercer Superannuation (Australia) Pty Ltd	Superannuation contributions	382.97
DD23738.7	26.08.2015	HostPlus Superannuation	Superannuation contributions	4,186.90
222010011	2010012010	Local Government		.,
		Superannuation-		
DD23738.8	26.08.2015	SYDNEY	Superannuation contributions	1,274.05
		100F Lifetrack Personal		
DD23738.9	26.08.2015	Superannuation	Superannuation contributions	478.71
DD00077 4	00.00.0045	WA Super (Formerly	Company sting contributions	45.44
DD23877.1	26.08.2015 03.09.2015	WALGSP)	Superannuation contributions Superannuation contributions	45.41
DD23800.1	03.09.2015	Strategy Oasis	Superannuation contributions	132.02
DD23800.2	03.09.2015	WA Super (Formerly WALGSP)	Superannuation contributions	102.57
DD20000.2	00.00.2010	WA Super (Formerly		102.01
DD23855.1	09.09.2015	WALGSP)	Superannuation contributions	112,471.60
		Local Government		,
		Superannuation -		
DD23855.10	09.09.2015	Brisbane	Superannuation contributions	1,851.51
DD00055 11	00.00.2015	AMP Super Directions	Superennuction contributions	467.05
DD23855.11 DD23855.12	09.09.2015 09.09.2015	Fund Australian Super	Superannuation contributions Superannuation contributions	467.05 5,035.89
DD23855.13	09.09.2015	AMP SignatureSuper	Superannuation contributions	562.35
DD23855.13	09.09.2015	NGS Superannuation	Superannuation contributions	601.79
DD23855.14	09.09.2015	OnePath Masterfund	Superannuation contributions	470.95
DD23855.16	09.09.2015	Sunsuper Pty Ltd	Superannuation contributions	1,195.25
DD23855.17	09.09.2015	ANZ Smart Choice Super	Superannuation contributions	1,064.36
DD23855.18	09.09.2015	MLC Nominees Pty Ltd	Superannuation contributions	978.58
	09.09.2015	J & S Pryor Super Fund	Superannuation contributions	471.09
DD23855.19 DD23855.2	09.09.2015 09.09.2015	First State Super	Superannuation contributions	276.71

Cheffert Date Name Description Amou D023855.21 09.09.2015 Statewide Super Superannuation contributions 1744.4 D023855.22 09.09.2015 Rest Superannuation Superannuation contributions 4.590.4 D023855.23 09.09.2015 Kest Superannuation Superannuation contributions 6.253.4 D023855.24 09.09.2015 Using First State Superannuation contributions 6.263.4 D023855.25 09.09.2015 Superannuation Superannuation contributions 4.854.4 D023855.26 09.09.2015 Superannuation Scheme Superannuation contributions 2.90.5 D023855.27 09.09.2015 Superannuation Scheme Superannuation contributions 8.01.6 D023855.29 09.09.2015 Superannuation Scheme Superannuation contributions 1.01.71.1 D023855.20 09.09.2015 Superannuation Contributions 1.02.1 D023855.30 09.09.2015 Find State Superannuation contributions 1.02.1 D023855.31 09.09.2015 Koavies Fund Superannuation contri
DD23855.22 09.09.2015 Superannuation Superannuation contributions 1,075.5 DD23855.24 09.09.2015 VicSuper Superannuation contributions 623.8 DD23855.24 09.09.2015 VicSuper Superannuation contributions 623.8 DD23855.26 09.09.2015 Superannuation Superannuation contributions 623.4 DD23855.26 09.09.2015 Superannuation Superannuation contributions 485.4 DD23855.26 09.09.2015 Superannuation Superannuation contributions 290.5 DD23855.20 09.09.2015 Superannuation Savings Superannuation contributions 127.6 DD23855.20 09.09.2015 Superannuation Savings Superannuation contributions 11.17.1 DD23855.31 09.09.2015 Superannuation Savings Superannuation contributions 1.11.1 DD23855.31 09.09.2015 Superannuation Superannuation contributions 1.14.1 DD23855.31 09.09.2015 KD Super Fund Superannuation contributions 1.94.2 DD23855.32 09.09.2015 KD Super Fund <td< td=""></td<>
DD23855.2 09.09.2015 Rest Superannuation Superannuation contributions 4.590.4 DD23855.2 09.09.2015 JR Superannuation Fund Superannuation contributions 523.5 DD23855.2 09.09.2015 JR Superannuation Superannuation contributions 523.5 DD23855.26 09.09.2015 Superannuation Superannuation contributions 485.4 DD23855.26 09.09.2015 Superannuation Superannuation contributions 290.5 DD23855.27 09.09.2015 Superannuation Scheme Superannuation contributions 801.6 DD23855.29 09.09.2015 Fardshaw Superannuation contributions 117.14 DD23855.30 09.09.2015 Fradshaw Superannuation contributions 1.114.7 DD23855.30 09.09.2015 Superannuation contributions 1.114.7 DD23855.30 09.09.2015 Superannuation contributions 1.114.7 DD23855.30 09.09.2015 Super Fund Superannuation contributions 1.92.2 DD23855.31 09.09.2015 Super Fund Superannuation contributions 1.92.2<
DD23855.26 09.09.2015 VIcSuper Superannuation contributions 5232 DD23855.25 09.09.2015 JR Superannuation Fund Superannuation contributions 507.2 DD23855.26 09.09.2015 Colonial First State Investments Limited Superannuation contributions 485.4 DD23855.27 09.09.2015 CBA Superannuation Superannuation contributions 290.5 DD23855.28 09.09.2015 Superannuation Scheme Superannuation contributions 801.6 DD23855.29 09.09.2015 -Bradshaw Superannuation contributions 1127.6 DD23855.30 09.09.2015 Superannuation Superannuation contributions 1,114.7 DD23855.31 09.09.2015 Firmé Super Superannuation contributions 592.6 DD23855.31 09.09.2015 Avsuper Fund Superannuation contributions 592.6 DD23855.33 09.09.2015 Avsuper Fund Superannuation contributions 592.6 DD23855.34 09.09.2015 Avsuper Fund Superannuation contributions 592.6 DD23855.34 09.09.2015 Avsuper Fund Superann
DD23855.25 09.09.2015 JK Superannuation Fund Superannuation contributions 507.2 DD23855.26 09.09.2015 Siguper State Investments Limited Investments L
Colonial First State Investments Limited Superanuation contributions 485.4 DD23855.26 09.09.2015 (Super) Superanuation contributions 290.5 DD23855.27 09.09.2015 Savings Account Superanuation contributions 290.5 DD23855.28 09.09.2015 Superanuation Savings Superanuation contributions 801.6 DD23855.29 09.09.2015 Faradshaw Superanuation contributions 127.6 DD23855.30 09.09.2015 Superanuation Fund Superanuation contributions 111.4 DD23855.31 09.09.2015 Super Fund Superanuation contributions 34.7 DD23855.31 09.09.2015 Fund Super rund Superanuation contributions 592.6 DD23855.32 09.09.2015 Fund Superanuation contributions 592.6 DD23855.33 09.09.2015 AsSuper Tund Superanuation contributions 592.6 DD23855.34 09.09.2015 AMP Superleader Superanuation contributions 1.866.1 DD23855.34 09.09.2015 AMP Retirement Tust - Superanuation contributions </td
DD2385.26 09.09.2015 Superanuation Superanuation contributions 485.4 DD2385.27 09.09.2015 Savings Account Superanuation contributions 290.5 DD2385.28 09.09.2015 Superanuation Scheme Superanuation contributions 801.6 DD2385.29 09.09.2015 Superanuation Savings Superanuation contributions 111.1 DD2385.29 09.09.2015 Finashiae Superanuation contributions 127.6 DD2385.30 09.09.2015 Prime Super Superanuation contributions 102.1 DD2385.30 09.09.2015 Prime Super Superanuation contributions 102.1 DD2385.31 09.09.2015 Prime Super Superanuation contributions 104.7 DD2385.33 09.09.2015 Fund Superanuation contributions 142.7 DD2385.33 09.09.2015 Fund Superanuation contributions 142.7 DD2385.34 09.09.2015 Fund Superanuation contributions 1436.1 DD2385.35 09.09.2015 Super Feondl Superanuation contributions 136.8
DD23855.27 09.09.2015 Savings Account Superannuation contributions 290.5 DD23855.28 09.09.2015 Superannuation Scheme Superannuation contributions 801.6 DD23855.29 09.09.2015 Superannuation Savings 50.6<
DD23855.27 09.09.2015 Savings Account Superannuation contributions 290.5 DD23855.28 09.09.2015 Superannuation Scheme Superannuation contributions 801.6 DD23855.29 09.09.2015 Superannuation Savings Superannuation contributions 127.6 DD23855.30 09.09.2015 Superannuation Fund Superannuation contributions 1,114.7 DD23855.31 09.09.2015 Prime Super Superannuation contributions 102.1 DD23855.31 09.09.2015 Fund Superannuation contributions 344.7 DD23855.32 09.09.2015 Fund Superannuation contributions 442.7 DD23855.34 09.09.2015 Fund Superannuation contributions 442.7 DD23855.34 09.09.2015 Super Piscola Superannuation contributions 1,366.1 DD23855.35 09.09.2015 Super Piscola Superannuation contributions 247.6 DD23855.36 09.09.2015 Batt Superannuation contributions 1,373.4 DD23855.37 09.09.2015 Hest Superannuation contributions <t< td=""></t<>
DD23855.28 09.09.2015 Superannuation Scheme Superannuation contributions 801.6 DD23855.29 09.09.2015 Superannuation Savings Superannuation contributions 127.6 DD23855.29 09.09.2015 Superannuation Fund Superannuation contributions 1114.7 DD23855.30 09.09.2015 Prime Super Superannuation contributions 102.1 DD23855.31 09.09.2015 Fund Superannuation contributions 344.7 DD23855.31 09.09.2015 Fund Superannuation contributions 592.6 DD23855.31 09.09.2015 AvSuper Fund Superannuation contributions 442.7 DD23855.33 09.09.2015 AvSuper Fund Superannuation contributions 1,366.1 DD23855.34 09.09.2015 AMP Retirement Trust - Superannuation contributions 608.5 DD23855.39 09.09.2015 Batt Super For Life Superannuation contributions 675.6 DD23855.39 09.09.2015 Batt Superannuation Superannuation contributions 1,373.4 DD23855.39 09.09.2015 Heat Superannua
DD23855.28 09.09.2015 Superannuation Scheme Superannuation contributions 801.6 DD23855.29 09.09.2015 - Bradshaw Superannuation Savings 127.6 DD23855.30 09.09.2015 Superannuation Fund Superannuation contributions 1.114.7 DD23855.31 09.09.2015 Firme Super Superannuation contributions 102.1 DD23855.31 09.09.2015 Fund Superannuation contributions 344.7 DD23855.32 09.09.2015 Fund Superannuation contributions 592.6 DD23855.32 09.09.2015 Fund Superannuation contributions 442.7 DD23855.35 09.09.2015 Fund Superannuation contributions 1.366.1 DD23855.36 09.09.2015 AMP Superleader Superannuation contributions 608.6 DD23855.36 09.09.2015 BT Super For LIfe Superannuation contributions 608.6 DD23855.37 09.09.2015 BT Super For LIfe Superannuation contributions 1.374.4 DD23855.30 09.09.2015 BT Super For LIfe Superannuation contribut
DD23855.29 09.09.2015 Superannuation Savings DD23855.30 09.09.2015 Prime Super Superannuation contributions 1.114.7 DD23855.30 09.09.2015 Prime Super Superannuation contributions 1.02.1 DD23855.31 09.09.2015 Prime Super Superannuation contributions 1.02.1 DD23855.33 09.09.2015 Fund Superannuation contributions 3.44.7 DD23855.33 09.09.2015 Fund Superannuation contributions 5.92.6 DD23855.33 09.09.2015 AvSuper Fund Superannuation contributions 1.366.1 DD23855.35 09.09.2015 AVSuper Fund Superannuation contributions 1.366.1 DD23855.35 09.09.2015 AVM Psuperleader Superannuation contributions 1.373.4 DD23855.36 09.09.2015 Batt Superannuation contributions 1.373.4 DD23855.30 09.09.2015 Batt Superannuation contributions 1.373.4 DD23855.40 09.09.2015 Batt Superannuation contributions 1.374.3 DD23855.40
DD23855.29 Superanuation Savings Superanuation contributions 127.6 DD23855.30 09.09.2015 Superanuation Fund Superanuation contributions 1,114.7 DD23855.31 09.09.2015 Frime Super Superanuation contributions 102.1 DD23855.32 09.09.2015 Fund Superanuation contributions 344.7 DD23855.32 09.09.2015 Fund Superanuation contributions 592.6 DD23855.33 09.09.2015 Fund Superanuation contributions 592.6 DD23855.34 09.09.2015 Fund Superanuation contributions 442.7 DD23855.35 09.09.2015 First State Superanuation contributions 1.366.1 DD23855.36 09.09.2015 AMP Super Plan Superanuation contributions 608.5 DD23855.36 09.09.2015 Batt Superanuation contributions 1.373.4 DD23855.36 09.09.2015 Hesta Super For Life Superanuation contributions 1.373.4 DD23855.36 09.09.2015 Hesta Super annuation Superanuation contributions 1.373.4
DD23855.29 09.09.2015 - Bradshaw Superannuation contributions 127.6 DD23855.3 09.09.2015 Superannuation Fund Superannuation contributions 10.1 DD23855.3 09.09.2015 Prime Super Superannuation contributions 102.1 DD23855.31 09.09.2015 Super Fund Superannuation contributions 344.7 DD23855.32 09.09.2015 Fund Superannuation contributions 442.7 DD23855.33 09.09.2015 Avsives Super Fund Superannuation contributions 1,366.1 DD23855.33 09.09.2015 First State Superannuation contributions 1,366.1 DD23855.33 09.09.2015 Super Plesonal Superannuation contributions 600.5 DD23855.33 09.09.2015 Batt Retirement Trust - Superannuation contributions 3,419.3 DD23855.33 09.09.2015 Batt Super annuation Superannuation contributions 3,419.3 DD23855.40 09.09.2015 AMP Retirement Trust - Superannuation contributions 3,419.3 DD23855.40 09.09.2015 Avs Generations<
DD23855.3 09.09.2015 Superannuation Fund Superannuation contributions 1,114.7 DD23855.30 09.09.2015 Prime Super Superannuation contributions 102.1 DD23855.31 09.09.2015 Super Fund Superannuation contributions 344.7 DD23855.32 09.09.2015 Avelges Fund Superannuation contributions 592.6 DD23855.33 09.09.2015 AvSuper Fund Superannuation contributions 442.7 DD23855.33 09.09.2015 AvSuper Fund Superannuation contributions 1,366.1 DD23855.33 09.09.2015 AvSuper Faund Superannuation contributions 1,366.1 DD23855.36 09.09.2015 Super Plan Superannuation contributions 608.5 DD23855.36 09.09.2015 Batt Superannuation contributions 1,373.4 DD23855.40 09.09.2015 Batt Superannuation contributions 1,374.9 DD23855.40 09.09.2016 AXA Generations Superannuation contributions 1,373.4 DD23855.40 09.09.2015 Macquarie Super - Superannuation
DD23855.30 09.09.2015 Prime Super Jacqueline & Theresa Super Fund Superannuation contributions 102.1 DD23855.31 09.09.2015 Super Fund Superannuation Optimized Super Fund Superannuation contributions 344.7 DD23855.32 09.09.2015 AvSuper Fund Superannuation contributions 442.7 DD23855.32 09.09.2015 AvSuper Fund Superannuation contributions 442.7 DD23855.33 09.09.2015 AMP Superleader Superannuation contributions 1,366.1 DD23855.34 09.09.2015 Super Provide Super Superannuation contributions 608.5 DD23855.36 09.09.2015 BMP Retirement Trust - Super Plan Superannuation contributions 875.6 DD23855.30 09.09.2015 Batt Superannuation contributions 1,373.4 DD23855.4 09.09.2015 Hesta Superannuation Superannuation contributions 7.86.2 DD23855.4 09.09.2015 Hoursham Superannuation contributions 43.08.2 DD23855.6 09.09.2015 Hustralia Pty Ltd Superannuation contributions 43.08.2 DD2385
DD23855.31 09.09.2015 Jacqueline & Theresa Super Fund Superannuation contributions 344.7 DD23855.32 09.09.2015 Fund Superannuation contributions 592.6 DD23855.33 09.09.2015 AvSuper Fund Superannuation contributions 442.7 DD23855.34 09.09.2015 Firstchoice Super Superannuation contributions 1,366.1 DD23855.35 09.09.2015 AMP Superleader Superannuation contributions 247.6 DD23855.36 09.09.2015 Batt Super Plan Supermane Personal Superannuation contributions 608.5 DD23855.37 09.09.2015 Batt Superannuation contributions 1,373.4 DD23855.40 09.09.2015 Hast Regregation Superannuation contributions 3,419.3 DD23855.40 09.09.2015 Hast Superannuation Superannuation contributions 3,419.2 DD23855.50 09.09.2015 Mercer Superannuation Superannuation contributions 430.6 DD23855.61 09.09.2015 Hoursham Superannuation contributions 430.6 DD23855.70
DD23855.31 09.09.2015 Super Fund Superannuation contributions 344.7 DD23855.32 09.09.2015 Fund Superannuation contributions 592.6 DD23855.33 09.09.2015 AvSuper Fund Superannuation contributions 442.7 DD23855.34 09.09.2015 AvSuper Fund Superannuation contributions 1,366.1 DD23855.35 09.09.2015 AMP Superleader Superannuation contributions 247.6 DD23855.36 09.09.2015 Super Pran Superannuation contributions 608.5 DD23855.37 09.09.2015 Batt Superannuation contributions 1,373.4 DD23855.39 09.09.2015 Batt Super For LIfe Superannuation contributions 1,373.4 DD23855.39 09.09.2015 Hesta Superannuation Superannuation contributions 738.0 DD23855.40 09.09.2015 Hoursham Superannuation contributions 523.5 DD23855.40 09.09.2015 Hoursham Superannuation contributions 430.6 DD23855.7 09.09.2015 Houreannuation Superannuation contributio
DD23855.32 09.09.2015 Fund Superannuation 592.6 DD23855.33 09.09.2015 Firstchoice Super Superannuation contributions 442.7 DD23855.34 09.09.2015 Firstchoice Super Superannuation contributions 1,366.1 DD23855.35 09.09.2015 AMF Superleader Superannuation contributions 247.6 DD23855.36 09.09.2015 Superleader Superannuation contributions 608.5 DD23855.37 09.09.2015 Busperleader Superannuation contributions 875.6 DD23855.39 09.09.2015 BT Super For Life Superannuation contributions 1,373.4 DD23855.39 09.09.2015 Hest Super For Life Superannuation contributions 3,419.3 DD23855.40 09.09.2015 Hest Super annuation Superannuation contributions 738.0 DD23855.6 09.09.2015 Hoursham Superannuation contributions 430.8 DD23855.6 09.09.2015 Hoursham Superannuation contributions 430.6 DD23855.6 09.09.2015 Superannuation Superannuation c
DD23855.32 09.09.2015 Fund Superannuation contributions 592.6 DD23855.33 09.09.2015 AvSuper Fund Superannuation contributions 442.7 DD23855.34 09.09.2015 Firstchoice Super Superannuation contributions 1,366.1 DD23855.35 09.09.2015 Supervarp Personal Supervarp Personal 608.5 DD23855.36 09.09.2015 Batt Superannuation contributions 608.5 DD23855.37 09.09.2015 Batt Superannuation contributions 875.6 DD23855.39 09.09.2015 Hesta Superannuation Superannuation contributions 1,373.4 DD23855.4 09.09.2015 AX Generations Superannuation contributions 738.0 DD23855.4 09.09.2015 AX Generations Superannuation contributions 738.2 DD23855.5 09.09.2015 AXA Generations Superannuation contributions 430.6 DD23855.6 09.09.2015 HostPlus Superannuation Superannuation Superannuation DD23855.7 09.09.2015 Superannuation Superannuation
DD23855.33 09.09.2015 AvSuper Fund Superannuation contributions 442.7 DD23855.34 09.09.2015 Firstchoice Super Superannuation contributions 1,366.1 DD23855.35 09.09.2015 AMP Superleader Superannuation contributions 247.6 DD23855.36 09.09.2015 Super Personal Superannuation contributions 247.6 DD23855.37 09.09.2015 Batt Super Parannuation contributions 608.5 DD23855.39 09.09.2015 Batt Superannuation contributions 875.6 DD23855.40 09.09.2015 Hest Superannuation Superannuation contributions 3,419.3 DD23855.40 09.09.2015 Hax Generations Superannuation contributions 523.5 DD23855.5 09.09.2015 Macquarie Super - Superannuation contributions 523.6 DD23855.6 09.09.2015 Hoursham Superannuation contributions 430.6 DD23855.7 09.09.2015 Hoursham Superannuation contributions 4,148.1 DD23855.8 09.09.2015 SyDPNEY Superannuation contri
DD23855.3409.09.2015Colonial First State First Choice SuperSuperannuation contributions1,366.1DD23855.3509.09.2015AMP SuperleaderSuperannuation contributions247.6DD23855.3609.09.2015Super PlanSuperannuation contributions608.5DD23855.3709.09.2015BattSuperannuation contributions875.6DD23855.3909.09.2015BattSuperannuation contributions1,373.4DD23855.3909.09.2015AXA GenerationsSuperannuation contributions1,373.4DD23855.4009.09.2015AXA GenerationsSuperannuation contributions3,419.3DD23855.4009.09.2015HounshamSuperannuation contributions788.6DD23855.509.09.2015HounshamSuperannuation contributions430.8DD23855.609.09.2015HostPlus SuperannuationSuperannuation contributions430.8DD23855.609.09.2015HostPlus SuperannuationSuperannuation contributions430.8DD23855.709.09.2015SyptemanuationSuperannuation contributions478.7DD23855.809.09.2015Essential Super - TuckSuperannuation contributions478.7DD23855.909.09.2015Essential Super - TuckSuperannuation contributions478.7DD23855.909.09.2015Essential Super - TuckSuperannuation contributions478.7DD23855.909.09.2015Essential Super - TuckSuperannuation contributions478.7DD23855.909.09.2015Essential S
DD23855.3409.09.2015Firstchoice SuperSuperannuation contributions1,366.1DD23855.3509.09.2015AMP SuperleaderSuperannuation contributions247.6DD23855.3609.09.2015Super PlanSuperannuation contributions608.5DD23855.3709.09.2015BattSuperannuation contributions875.6DD23855.3809.09.2015BT Super For LIfeSuperannuation contributions1,373.4DD23855.3909.09.2015Hesta SuperannuationSuperannuation contributions3,419.3DD23855.4009.09.2015AXA GenerationsSuperannuation contributions738.6DD23855.5009.09.2015HourshamSuperannuation contributions430.6DD23855.609.09.2015HostPlus SuperannuationSuperannuation contributions430.6DD23855.709.09.2015HostPlus SuperannuationSuperannuation contributions4,148.1DD23855.709.09.2015SyDPREYSuperannuation contributions1,227.7DD23855.809.09.2015SuperannuationSuperannuation contributions478.7DD23855.909.09.2015Essential Super - TuckSuperannuation contributions478.7DD23857.109.09.2015Essential Super - TuckSuperannuation contributions478.7DD23857.109.09.2015WALGSP)Cancelled Cheque-800.6WA Super (FormerlyDD23857.109.09.2015WALGSP)Superannuation contributions478.7DD23865.117.09.2015OnePath MasterfundSuper
DD23855.35 09.09.2015 AMP Superleader Superannuation contributions 247.6 DD23855.36 09.09.2015 Super Plan Superannuation contributions 608.5 DD23855.37 09.09.2015 Batt Superannuation contributions 875.6 DD23855.38 09.09.2015 BT Super For LIfe Superannuation contributions 3.419.3 DD23855.39 09.09.2015 AXA Generations Superannuation contributions 738.0 DD23855.4 09.09.2015 AXA Generations Superannuation contributions 738.0 DD23855.5 09.09.2015 Hoursham Superannuation contributions 523.5 DD23855.5 09.09.2015 Hoursham Superannuation contributions 430.6 DD23855.7 09.09.2015 Hoursham Superannuation contributions 4,148.1 DD23855.8 09.09.2015 Superannuation Superannuation contributions 478.7 DD23855.9 09.09.2015 Superannuation Superannuation contributions 478.7 DD23855.1 09.09.2015 Essential Super - Tuck Superannuation contr
DD23855.3609.09.2015Super PlanSuper annuation contributions608.5DD23855.3709.09.2015BattSuperannuation contributions875.6DD23855.3909.09.2015BT Super For LIfeSuperannuation contributions1,373.4DD23855.3909.09.2015Hesta SuperannuationSuperannuation contributions3,419.3DD23855.409.09.2015Hesta SuperannuationSuperannuation contributions738.0DD23855.4009.09.2015Macquarie Super - HourshamSuperannuation contributions523.5DD23855.509.09.2015(Australia) Pty LtdSuperannuation contributions430.6DD23855.609.09.2015HostPlus SuperannuationSuperannuation contributions4,148.1DD23855.709.09.2015SYDNEYSuperannuation contributions4,148.1DD23855.809.09.2015SYDNEYSuperannuation contributions4,78.7DD23855.909.09.2015Essential Super - TuckSuperannuation contributions478.7DD23855.909.09.2015WA Super (Formerly WALGSP)Cancelled Cheque-800.6DD23867.109.09.2015WALGSP)Superannuation contributions175.5DD23906.117.09.2015OnePath MasterfundSuperannuation contributions175.5DD23906.117.09.2015WALGSP)Superannuation contributions126.7DD23906.217.09.2015WALGSP)Superannuation contributions126.7DD23906.317.09.2015WALGSP)Superannuation contributions
DD23855.36 09.09.2015 Super Plan Superannuation contributions 608.5 DD23855.37 09.09.2015 Batt Superannuation contributions 875.6 DD23855.38 09.09.2015 BT Super For Life Superannuation contributions 1,373.4 DD23855.40 09.09.2015 Hesta Superannuation Superannuation contributions 3,419.3 DD23855.40 09.09.2015 AXA Generations Superannuation contributions 738.0 DD23855.40 09.09.2015 AXA Generations Superannuation contributions 738.0 DD23855.5 09.09.2015 Macquarie Super - Hounsham Superannuation contributions 523.9 DD23855.5 09.09.2015 HostPlus Superannuation Superannuation contributions 430.6 DD23855.7 09.09.2015 HostPlus Superannuation Superannuation contributions 4,148.1 DD23855.7 09.09.2015 SyDEY Superannuation contributions 4,78.7 DD23855.7 09.09.2015 Superannuation Superannuation contributions 478.7 DD23855.8 09.09.2015 Superannuati
DD23855.37 09.09.2015 Batt Superannuation contributions 875.6 DD23855.38 09.09.2015 BT Super For LIfe Superannuation contributions 1,373.4 DD23855.39 09.09.2015 Hesta Superannuation Superannuation contributions 3,419.3 DD23855.4 09.09.2015 Housta Super - Hoursham Superannuation contributions 738.0 DD23855.4 09.09.2015 Hoursham Superannuation contributions 523.9 DD23855.5 09.09.2015 Hoursham Superannuation contributions 430.6 DD23855.6 09.09.2015 HostPlus Superannuation Superannuation contributions 430.6 DD23855.6 09.09.2015 HostPlus Superannuation Superannuation contributions 4,148.1 DD23855.7 09.09.2015 SVDNEY Superannuation contributions 4,78.7 DD23855.9 09.09.2015 Essential Super - Tuck Superannuation contributions 478.7 DD23855.9 09.09.2015 Essential Super (Formerly Superannuation contributions 478.7 DD23857.1 09.09.2015 WALGSP)<
DD23855.3809.09.2015BT Super For LIfeSuperannuation contributions1.373.4DD23855.3909.09.2015Hesta SuperannuationSuperannuation contributions3,419.3DD23855.409.09.2015AXA GenerationsSuperannuation contributions738.0DD23855.4009.09.2015HounshamSuperannuation contributions523.9DD23855.509.09.2015HourshamSuperannuation contributions430.8DD23855.609.09.2015HostPlus SuperannuationSuperannuation contributions430.8DD23855.609.09.2015HostPlus SuperannuationSuperannuation contributions4,148.1DD23855.709.09.2015HostPlus SuperannuationSuperannuation contributions4,148.1DD23855.709.09.2015SYDNEYSuperannuation contributions1,227.7DD23855.809.09.2015SuperannuationSuperannuation contributions478.7DD23855.909.09.2015Essential Super - TuckSuperannuation contributions478.7DD23857.109.09.2015WA Super (Formerly WALGSP)Cancelled Cheque-800.8DD23867.109.09.2015WA Super (Formerly WALGSP)Superannuation contributions175.5DD23906.117.09.2015OnePath MasterfundSuperannuation contributions204.3DD23906.217.09.2015OnePath MasterfundSuperannuation contributions116.3DD23906.317.09.2015Ruper For LifeSuperannuation contributions182.3DD23906.317.09.2015Ruper
DD23855.3909.09.2015Hesta SuperannuationSuperannuation contributions3,419.3DD23855.409.09.2015AXA GenerationsSuperannuation contributions738.0DD23855.4009.09.2015Macquarie Super - HounshamSuperannuation contributions523.9DD23855.509.09.2015Mercer SuperannuationSuperannuation contributions430.6DD23855.609.09.2015HostPlus SuperannuationSuperannuation contributions4,148.1DD23855.709.09.2015HostPlus SuperannuationSuperannuation contributions1,227.7DD23855.809.09.2015SyDNEYSuperannuation contributions4,78.7DD23855.909.09.2015SuperannuationSuperannuation contributions478.7DD23855.909.09.2015Essential Super - TuckSuperannuation contributions478.7DD23855.909.09.2015WA Super (Formerly WALGSP)Cancelled Cheque-800.8DD23872.109.09.2015WALGSP)Superannuation contributions175.5DD23906.117.09.2015OnePath MasterfundSuperannuation contributions204.3DD23906.317.09.2015OnePath MasterfundSuperannuation contributions102.3DD2396.3.123.09.2015Essential Super - TuckSuperannuation contributions126.3DD23906.317.09.2015OnePath MasterfundSuperannuation contributions126.3DD23906.317.09.2015WALGSP)Superannuation contributions126.3DD23906.317.09.2015Dese
DD23855.409.09.2015AXA GenerationsSuperannuation contributions738.0DD23855.4009.09.2015Macquarie Super - HounshamSuperannuation contributions523.9DD23855.509.09.2015(Australia) Pty LtdSuperannuation contributions430.8DD23855.609.09.2015HostPlus SuperannuationSuperannuation contributions4,148.1DD23855.709.09.2015HostPlus SuperannuationSuperannuation contributions1,227.7DD23855.809.09.2015SyDNEYSuperannuation contributions1,227.7DD23855.909.09.2015SuperannuationSuperannuation contributions478.7DD23855.909.09.2015Essential Super - TuckSuperannuation contributions478.7DD23857.109.09.2015WA Super (Formerly WALGSP)Cancelled Cheque-800.8DD23872.109.09.2015WALGSP)Superannuation contributions800.8DD23906.117.09.2015OnePath MasterfundSuperannuation contributions175.5DD23906.217.09.2015OnePath MasterfundSuperannuation contributions204.3DD23963.123.09.2015Essential Super - TuckSuperannuation contributions182.3DD23963.123.09.2015OnePath MasterfundSuperannuation contributions124.3DD23963.123.09.2015Essential Super - TuckSuperannuation contributions111.494.4DD23963.123.09.2015Essential Super - TuckSuperannuation contributions478.7DD23963.123.09.2
DD23855.4009.09.2015Macquarie Super - HounshamSuperannuation contributions523.9DD23855.509.09.2015Mercer Superannuation (Australia) Pty LtdSuperannuation contributions430.8DD23855.609.09.2015HostPlus Superannuation Superannuation- Superannuation- Superannuation-Superannuation contributions4,148.1DD23855.709.09.2015SYDNEYSuperannuation contributions1,227.7DD23855.809.09.2015SyperannuationSuperannuation contributions478.7DD23855.909.09.2015Essential Super - TuckSuperannuation contributions478.7DD23855.109.09.2015WA Super (Formerly WA Super (FormerlyCancelled Cheque-800.8DD23857.109.09.2015WALGSP)Superannuation contributions800.8DD23872.109.09.2015WA Super (Formerly WALGSP)Superannuation contributions175.5DD23906.117.09.2015OnePath MasterfundSuperannuation contributions204.3DD23963.123.09.2015BT Super For LlfeSuperannuation contributions182.3DD23963.123.09.2015Essential Super - TuckSuperannuation contributions111.494.4DD23963.123.09.2015Essential Super - TuckSuperannuation contributions478.7Local Government SuperannuationSuperannuation contributions111.494.4DD23963.123.09.2015Essential Super - TuckSuperannuation contributions478.7Local Government Superannuation -Superannuation
DD23855.4009.09.2015HounshamSuperannuation contributions523.5DD23855.509.09.2015Mercer Superannuation (Australia) Pty LtdSuperannuation contributions430.6DD23855.609.09.2015HostPlus SuperannuationSuperannuation contributions4,148.1DD23855.709.09.2015SYDNEYSuperannuation contributions1,227.7DD23855.809.09.2015SyperannuationSuperannuation contributions478.7DD23855.909.09.2015Essential Super - TuckSuperannuation contributions478.7DD23855.909.09.2015WA Super (Formerly WALGSP)Cancelled Cheque-800.8DD23872.109.09.2015WALGSP)Superannuation contributions800.6DD23906.117.09.2015OnePath MasterfundSuperannuation contributions204.3DD23906.317.09.2015BT Super For LlfeSuperannuation contributions175.5DD23906.317.09.2015BT Super For LlfeSuperannuation contributions204.3DD23963.123.09.2015Essential Super - TuckSuperannuation contributions182.3DD23963.123.09.2015MA Super (Formerly WALGSP)Superannuation contributions175.5DD23963.123.09.2015BT Super For LlfeSuperannuation contributions182.3DD23963.123.09.2015Essential Super - TuckSuperannuation contributions478.7Local Government Superannuation -Superannuation contributions478.7
DD23855.509.09.2015Mercer Superannuation (Australia) Pty LtdSuperannuation contributions430.8DD23855.609.09.2015HostPlus SuperannuationSuperannuation contributions4,148.1Local Government Superannuation-Superannuation contributions1,227.7DD23855.709.09.2015SYDNEYSuperannuation contributions1,227.7DD23855.809.09.2015SuperannuationSuperannuation contributions478.7DD23855.909.09.2015Essential Super - TuckSuperannuation contributions478.7DD23857.109.09.2015WA Super (Formerly WALGSP)Cancelled Cheque-800.8DD23872.109.09.2015WALGSP)Superannuation contributions800.8DD23906.117.09.2015OnePath MasterfundSuperannuation contributions175.5DD23906.217.09.2015BT Super For LifeSuperannuation contributions182.3DD23963.123.09.2015Essential Super - TuckSuperannuation contributions111.494.4DD23963.123.09.2015Essential Super - TuckSuperannuation contributions111.494.4DD23963.123.09.2015Essential Super - TuckSuperannuation contributions478.7DD23963.123.09.2015Essential Super - TuckSuperannuation contributions478.7DD23963.123.09.2015Essential Super - TuckSuperannuation contributions478.7DD23963.1023.09.2015Essential Super - TuckSuperannuation contributions478.7Local Government<
DD23855.509.09.2015(Australia) Pty LtdSuperannuation contributions430.8DD23855.609.09.2015HostPlus SuperannuationSuperannuation contributions4,148.1Superannuation-Superannuation-Superannuation contributions1,227.7DD23855.709.09.2015SYDNEYSuperannuation contributions1,227.7DD23855.809.09.2015SuperannuationSuperannuation contributions478.7DD23855.909.09.2015Essential Super - TuckSuperannuation contributions478.7DD23857.109.09.2015WA Super (Formerly WALGSP)Cancelled Cheque-800.8DD23872.109.09.2015WA Super (Formerly WALGSP)Superannuation contributions800.8DD23906.117.09.2015OnePath MasterfundSuperannuation contributions175.5DD23906.217.09.2015DnePath MasterfundSuperannuation contributions204.3DD23963.123.09.2015WA Super (Formerly WALGSP)Superannuation contributions111.494.4DD23963.123.09.2015Essential Super - TuckSuperannuation contributions111.494.4DD23963.1023.09.2015Essential Super - TuckSuperannuation contributions478.7Local Government SuperannuationSuperannuation contributions111.494.4DD23963.1023.09.2015Essential Super - TuckSuperannuation contributions478.7Local Government Superannuation -Superannuation contributions478.7
DD23855.609.09.2015HostPlus SuperannuationSuperannuation contributions4,148.1DD23855.709.09.2015SYDNEYSuperannuation contributions1,227.7DD23855.809.09.2015SyperannuationSuperannuation contributions1,227.7DD23855.909.09.2015Essential Super - TuckSuperannuation contributions478.7DD23857.109.09.2015Essential Super - TuckSuperannuation contributions478.7DD23857.109.09.2015WA Super (Formerly WALGSP)Cancelled Cheque-800.8DD23906.117.09.2015WALGSP)Superannuation contributions800.8DD23906.217.09.2015OnePath MasterfundSuperannuation contributions175.5DD23906.317.09.2015BT Super For LlfeSuperannuation contributions182.3DD23963.123.09.2015WALGSP)Superannuation contributions111,494.4DD23963.1023.09.2015Essential Super - TuckSuperannuation contributions478.7DD23963.1023.09.2015Essential Super - TuckSuperannuation contributions111,494.4DD23963.1023.09.2015Essential Super - TuckSuperannuation contributions478.7DD23963.1023.09.2015Essential Super - TuckSuperannuation contributions478.7DD23963.1023.09.2015Essential Super - TuckSuperannuation contributions478.7DD23963.1023.09.2015Essential Super - TuckSuperannuation contributions478.7DD23963.1023.09.20
DD23855.709.09.2015Superannuation- SYDNEYSuperannuation contributions1,227.7DD23855.809.09.2015SuperannuationSuperannuation contributions478.7DD23855.909.09.2015Essential Super - TuckSuperannuation contributions478.7DD23857.109.09.2015Essential Super - TuckSuperannuation contributions478.7DD23857.109.09.2015WA Super (Formerly WALGSP)Cancelled Cheque-800.8DD23872.109.09.2015WA Super (Formerly WALGSP)Superannuation contributions800.8DD23906.117.09.2015WALGSP)Superannuation contributions175.5DD23906.217.09.2015OnePath MasterfundSuperannuation contributions204.3DD23906.317.09.2015BT Super For LlfeSuperannuation contributions182.3DD23906.123.09.2015Essential Super - TuckSuperannuation contributions111,494.4DD23963.123.09.2015Essential Super - TuckSuperannuation contributions478.7DD23963.1023.09.2015Essential Super - TuckSuperannuation contributions478.7 <t< td=""></t<>
DD23855.709.09.2015SYDNEYSuperannuation contributions1,227.7DD23855.809.09.2015SuperannuationSuperannuation contributions478.7DD23855.909.09.2015Essential Super - TuckSuperannuation contributions478.7DD23857.109.09.2015WA Super (Formerly WALGSP)Cancelled Cheque-800.8DD23872.109.09.2015WALGSP)Superannuation contributions800.8DD23872.109.09.2015WALGSP)Superannuation contributions800.8DD23906.117.09.2015WALGSP)Superannuation contributions204.3DD23906.217.09.2015OnePath MasterfundSuperannuation contributions204.3DD23906.317.09.2015BT Super For LifeSuperannuation contributions182.3DD23963.123.09.2015WA Super (Formerly WALGSP)Superannuation contributions111,494.4DD23963.1023.09.2015Essential Super - TuckSuperannuation contributions478.7DD23963.1023.09.2015Essential Super - TuckSuperannuation contributions478.7DD23963.1023.09.2015Essen
DD23855.809.09.2015SuperannuationSuperannuationSuperannuationDD23855.909.09.2015Essential Super - TuckSuperannuation contributions478.7DD23855.909.09.2015Essential Super - TuckSuperannuation contributions478.7DD23857.109.09.2015WALGSP)Cancelled Cheque-800.8DD23872.109.09.2015WALGSP)Superannuation contributions800.8DD23872.109.09.2015WALGSP)Superannuation contributions800.8DD23906.117.09.2015WALGSP)Superannuation contributions175.5DD23906.217.09.2015OnePath MasterfundSuperannuation contributions204.3DD23906.317.09.2015BT Super For LlfeSuperannuation contributions182.3DD23963.123.09.2015WALGSP)Superannuation contributions111,494.4DD23963.1023.09.2015Essential Super - TuckSuperannuation contributions478.7Local Government Superannuation -Local Government Superannuation -Superannuation contributions478.7
DD23855.809.09.2015SuperannuationSuperannuation contributions478.7DD23855.909.09.2015Essential Super - TuckSuperannuation contributions478.7DD23857.109.09.2015WA Super (Formerly WALGSP)Cancelled Cheque-800.8DD23872.109.09.2015WA Super (Formerly WALGSP)Superannuation contributions800.8DD23872.109.09.2015WA Super (Formerly WALGSP)Superannuation contributions800.8DD23906.117.09.2015WA Super (Formerly WALGSP)Superannuation contributions175.5DD23906.217.09.2015OnePath MasterfundSuperannuation contributions204.3DD23906.317.09.2015BT Super For LlfeSuperannuation contributions182.3DD23963.123.09.2015WA Super (Formerly WALGSP)Superannuation contributions111.494.4DD23963.1023.09.2015Essential Super - TuckSuperannuation contributions478.7Local Government Superannuation -Local Government Superannuation -Superannuation contributions478.7
DD23855.909.09.2015Essential Super - TuckSuperannuation contributions478.7DD23857.109.09.2015WA Super (Formerly WALGSP)Cancelled Cheque-800.8DD23872.109.09.2015WALGSP)Superannuation contributions800.8DD23906.117.09.2015WALGSP)Superannuation contributions175.5DD23906.217.09.2015OnePath MasterfundSuperannuation contributions204.3DD23906.317.09.2015BT Super For LlfeSuperannuation contributions182.3DD23963.123.09.2015WALGSP)Superannuation contributions111,494.4DD23963.1023.09.2015Essential Super - TuckSuperannuation contributions478.7Local Government Superannuation -Superannuation contributions478.7
DD23857.109.09.2015WA Super (Formerly WALGSP)Cancelled Cheque-800.8DD23872.109.09.2015WA Super (Formerly WALGSP)Superannuation contributions800.8DD23906.117.09.2015WA Super (Formerly WALGSP)Superannuation contributions175.5DD23906.217.09.2015OnePath MasterfundSuperannuation contributions204.3DD23906.317.09.2015BT Super For LlfeSuperannuation contributions182.3DD23963.123.09.2015WA Super (Formerly WALGSP)Superannuation contributions111,494.4DD23963.1023.09.2015Essential Super - TuckSuperannuation contributions478.7Local Government Superannuation -Local Government Superannuation -Superannuation contributions478.7
DD23857.109.09.2015WALGSPCancelled Cheque-800.8DD23872.109.09.2015WA Super (Formerly WALGSP)Superannuation contributions800.8DD23906.117.09.2015WA Super (Formerly WALGSP)Superannuation contributions175.5DD23906.217.09.2015OnePath MasterfundSuperannuation contributions204.3DD23906.317.09.2015BT Super For LlfeSuperannuation contributions182.3DD23906.323.09.2015WA Super (Formerly WALGSP)Superannuation contributions111,494.4DD23963.1023.09.2015Essential Super - TuckSuperannuation contributions478.7Local Government Superannuation -Local Government Superannuation -Superannuation contributions478.7
DD23872.109.09.2015WALGSPSuperannuation contributions800.8DD23906.117.09.2015WA Super (Formerly WALGSP)Superannuation contributions175.5DD23906.217.09.2015OnePath MasterfundSuperannuation contributions204.3DD23906.317.09.2015BT Super For LlfeSuperannuation contributions182.3DD23963.123.09.2015WA Super (Formerly WALGSP)Superannuation contributions111,494.4DD23963.1023.09.2015Essential Super - TuckSuperannuation contributions478.7Local Government Superannuation -Local Government Superannuation -Superannuation contributions478.7
DD23906.117.09.2015WA Super (Formerly WALGSP)Superannuation contributions175.5DD23906.217.09.2015OnePath MasterfundSuperannuation contributions204.3DD23906.317.09.2015BT Super For LlfeSuperannuation contributions182.3DD23963.123.09.2015WA Super (Formerly WALGSP)Superannuation contributions111,494.4DD23963.1023.09.2015Essential Super - TuckSuperannuation contributions478.7Local Government Superannuation -Superannuation contributions478.7
DD23906.117.09.2015WALGSPSuperannuation contributions175.5DD23906.217.09.2015OnePath MasterfundSuperannuation contributions204.3DD23906.317.09.2015BT Super For LlfeSuperannuation contributions182.3DD23963.123.09.2015WA Super (Formerly WALGSP)Superannuation contributions111,494.4DD23963.1023.09.2015Essential Super - TuckSuperannuation contributions478.7Local Government Superannuation -Superannuation contributions478.7
DD23906.217.09.2015OnePath MasterfundSuperannuation contributions204.3DD23906.317.09.2015BT Super For LlfeSuperannuation contributions182.3DD23963.123.09.2015WA Super (Formerly WALGSP)Superannuation contributions111,494.4DD23963.1023.09.2015Essential Super - TuckSuperannuation contributions478.7Local Government Superannuation -Local Government Superannuation -Superannuation contributions478.7
DD23906.3 17.09.2015 BT Super For Llfe Superannuation contributions 182.3 DD23963.1 23.09.2015 WA Super (Formerly WALGSP) Superannuation contributions 111,494.4 DD23963.10 23.09.2015 Essential Super - Tuck Superannuation contributions 478.7 Local Government Superannuation - Superannuation - Superannuation contributions 478.7
DD23963.1 23.09.2015 WA Super (Formerly WALGSP) Superannuation contributions 111,494.4 DD23963.10 23.09.2015 Essential Super - Tuck Superannuation contributions 478.7 Local Government Superannuation - Superannuation contributions 478.7
DD23963.1 23.09.2015 WALGSP Superannuation contributions 111,494.4 DD23963.10 23.09.2015 Essential Super - Tuck Superannuation contributions 478.7 Local Government Superannuation - Superannuation contributions 478.7
DD23963.10 23.09.2015 Essential Super - Tuck Superannuation contributions 478.7 Local Government Superannuation -
Local Government Superannuation -
I DD23963.11 L 23.09.2015 L Brisbane L Superannuation contributions 1.851.6
DD23963.12 23.09.2015 Australian Super Superannuation contributions 5,146.1
AMP Super DirectionsDD23963.1323.09.2015FundSuperannuation contributions467.0
DD23963.14 23.09.2015 AMP SignatureSuper Superannuation contributions 562.3
DD23963.15 23.09.2015 NGS Superannuation Superannuation contributions 608.0
DD23963.16 23.09.2015 Sunsuper Pty Ltd Superannuation contributions 1,223.3
DD23963.17 23.09.2015 ANZ Smart Choice Super Superannuation contributions 1,086.1

Chq/EFT	Date	Name	Description	Amount
DD23963.18	23.09.2015	MLC Nominees Pty Ltd	Superannuation contributions	978.58
DD23963.19	23.09.2015	J & S Pryor Super Fund	Superannuation contributions	471.09
		Macquarie Super -		
DD23963.2	23.09.2015	Hounsham	Superannuation contributions	523.99
DD23963.20	23.09.2015	Cbus	Superannuation contributions	643.14
DD23963.21	23.09.2015	Statewide Super	Superannuation contributions	744.51
		MLC Masterkey		
DD23963.22	23.09.2015	Superannuation	Superannuation contributions	1,104.07
DD23963.23	23.09.2015	BT Super For Llfe	Superannuation contributions	1,378.06
DD23963.24	23.09.2015	VicSuper	Superannuation contributions	540.60
DD23963.25	23.09.2015	JR Superannuation Fund	Superannuation contributions	497.73
		Colonial First State		
		Investments Limited		(00.00
DD23963.26	23.09.2015	(Super)	Superannuation contributions	482.02
		Scott G Fitzgerald &		
		Sherry A Fitzgerald ATF		00.40
DD23963.27	23.09.2015	Superannuation Fund	Superannuation contributions	86.10
		CBA Superannuation		
DD23963.28	23.09.2015	Savings Account	Superannuation contributions	266.90
	00.00.0045	Club Plus		704 70
DD23963.29	23.09.2015	Superannuation Scheme	Superannuation contributions	791.72
DD23963.3	23.09.2015	First State Super	Superannuation contributions	276.71
DD23963.30	23.09.2015	OnePath Masterfund	Superannuation contributions	152.47
		Commonwealth		
		Superannuation Savings		
DD23963.31	23.09.2015	- Bradshaw	Superannuation contributions	294.00
DD23963.32	23.09.2015	Prime Super	Superannuation contributions	82.65
	00 00 0045	Jacqueline & Theresa	Our contraction of the time of	044.70
DD23963.33	23.09.2015	Super Fund	Superannuation contributions	344.76
DD23963.34	23.09.2015	Rest Superannuation	Superannuation contributions	6,095.76
	00.00.0045	Kym Davies	Current and the contributions	500.04
DD23963.35	23.09.2015	Superannuation Fund	Superannuation contributions	592.84
DD23963.36	23.09.2015	AvSUPER FUND	Superannuation contributions	442.74
DD23963.37	23.09.2015	AMP Superleader	Superannuation contributions	238.91
DD23963.38	23.09.2015	Telstra Super Pty Ltd	Superannuation contributions	2,931.93
	00.00.0045	Colonial First State	Current and the contributions	4 040 00
DD23963.39	23.09.2015	Firstchoice Super	Superannuation contributions	1,212.90
	00.00.0045	AMP Flexible Lifetime	Current and the sentrihutions	4 4 4 4 7 4
DD23963.4	23.09.2015	Superannuation Fund AMP Retirement Trust -	Superannuation contributions	1,114.71
DD23963.40	23.09.2015	Batt	Superannuation contributions	875.63
BB20000.40	20.00.2010	Superwrap Personal		0/0.00
DD23963.41	23.09.2015	Super Plan	Superannuation contributions	586.70
DD23963.42	23.09.2015	Hesta Superannuation	Superannuation contributions	3,344.23
DD23963.5	23.09.2015	AXA Generations	Superannuation contributions	781.28
5520000.0	20.00.2010	Mercer Superannuation		701.20
DD23963.6	23.09.2015	(Australia) Pty Ltd	Superannuation contributions	294.15
DD23963.7	23.09.2015	HostPlus Superannuation	Superannuation contributions	4,105.79
5520300.1	20.00.2010	Local Government		4,100.79
DD23963.8	23.09.2015	Superannuation-Sydney	Superannuation contributions	1,196.84
5520300.0	20.00.2010	100F Lifetrack Personal		1,130.04
DD23963.9	23.09.2015	Superannuation	Superannuation contributions	478.71
20200000	_0.00.2010	Caporalinaadon	Cape. annual on contributiono	6.767.072.74

6,767,072.74

03.09.2015	City of Karratha	Wages	4,219.09
10.09.2015	City of Karratha	Payroll - F/N Ending 09.09.2015	930,152.44
14.09.2015	City of Karratha	Wages	6,306.94
17.09.2015	City of Karratha	Wages	27,583.00
24.09.2015	City of Karratha	Payroll - F/N Ending 23.09.2015	731,638.79

1,699,900.26

Total Payments 8,466,973.00

10.3 AMENDMENTS TO PURCHASING POLICY AND DELEGATIONS

File No:	FM.1
Responsible Executive Officer:	Director Corporate Services
Reporting Author:	Manager Governance and Organisational Strategy
Date of Report:	7 October 2015
Applicant/Proponent:	Nil
Disclosure of Interest:	Nil
Attachment(s)	1. CG – 12 Purchasing Policy
	2. Delegation 15 – Disposal of Property
	3. Delegation 13 – Awarding Tenders

PURPOSE

To consider the implications of recent amendments to the *Local Government (Functions and General) Regulations 1996* on the CG-12 Purchasing Policy and Delegation 15 – Disposal of Property. Additionally to consider proposed amendments to Delegation 13 – Awarding Tenders to clarify the effect and intent of the delegation.

BACKGROUND

On 1 October 2015 a number of amendments to the *Local Government (Functions and General) Regulations 1996* [F&G Regs] came into effect. The relevant legislative amendments and the consequential amendments proposed to CG-12 Purchasing Policy (attached) are outlined below:

- Purchases in excess of \$150,000 are required to go through a public tender process (F&G Reg 11(1)). The tender threshold was previously \$100,000. For the purchase of goods and services under the threshold, there is a requirement for the purchasing policy to include the minimum number of oral and written quotes that must be received;
- Additional tender exempt organisations have been included for purchases up to the value of \$250,000 (Aboriginal Business Directory WA, Australian Disability Enterprises, Pre-Qualified Supplier Panels) (F&G Reg 11(2));
- The tender anti-avoidance provision has been clarified and strengthened to ensure that contracts are not split for the purposes of avoiding the tender threshold (F&G Reg 12). It is expected that if a local government reasonably believes that the purchase of a good or service from one supplier will exceed the tender threshold of \$150,000 they should publically invite tenders. No timeframe for the tender threshold has been included in the regulations. However, it is common practice that if the tender threshold is likely to be reached within three years, then a public tender is invited for that good or service;
- a contract cannot be varied once a local government has entered into a contract for the supply of goods or services unless:
 - the variation is necessary in order for the goods or services to be supplied and does not change the scope of the contract, or
 - the variation is a renewal or extension of the original term of the contract (F&G Reg 11(2) (j) and 21A).
- Part 4 Division 3 has been inserted into the regulations to introduce the ability for local governments to create a panel of pre-qualified suppliers.

Delegation 15 – Disposal of Property (attached) also requires an amendment to align with the new wording of F&G Reg 30(3) (b) that enables exemption from advertising if disposal proceeds used to acquire a replacement asset is \$75,000 or less.

Additionally, Delegation 13 – Awarding Tenders (attached) requires an amendment, not due to the changes to the regulations, but to clarify that the CEO has the power to both reject and accept tenders.

LEVEL OF SIGNIFICANCE

In accordance with Council Policy CG-8 Significant Decision Making Policy, this matter is considered to be of moderate significance in terms of Council's ability to perform its role.

COUNCILLOR/OFFICER CONSULTATION

No Councillor or Officer consultation is required. Staff have been made aware of legislative changes but are limited in their ability work outside of existing policies until these policies are reviewed to align with legislation.

COMMUNITY CONSULTATION

No community consultation is required.

STATUTORY IMPLICATIONS

Amendments are to align with changes effected within the *Local Government (Functions and General) Regulations 1996*.

POLICY IMPLICATIONS

CG-12 Purchasing Policy is the main policy impacted by legislative change. This is subject to Council's consideration.

FINANCIAL IMPLICATIONS

There are no financial implications.

STRATEGIC IMPLICATIONS

This item is relevant to the Council's approved Strategic Community Plan 2012-2022 and Corporate Business Plan 2012-2016. In particular the Operational Plan 2015-2016 provided for this activity:

Our Program:	4.c.2.3	Develop and/or review Council policies, procedures
		and processes
Our Services:	4.c.2.3.6	Review procurement and disposal functions across
		the organisation

RISK MANAGEMENT CONSIDERATIONS

The level of risk is considered to be Moderate to the City in terms of Financial and Compliance considerations.

IMPACT ON CAPACITY

The changes implemented will have a flow on effect to other internal documents, guidelines, processes, forms and training packages that will require updating for staff to utilise.

RELEVANT PRECEDENTS

Policies are regularly updated to ensure that they remain current and effective for the organisation's use. This policy was reviewed last in April 2015.

VOTING REQUIREMENTS

Absolute Majority.

OPTIONS:

Option 1 As per Officer's recommendation.

Option 2

That Council by ABSOLUTE Majority pursuant to Section 3.57, 3.58, 5.42, 5.43 and 5.44 of the Local Government Act 1995, Regulation 11A and 30 of the Local Government (Functions and General) Regulations 1996 RESOLVES to:

- 1. AMEND Council Policy "CG-12 Purchasing Policy" to align with changes in legislation that took effect as from 1 October 2015 subject to the following:
 - a) _____
 - b) _____
- AMEND Delegation 13 Awarding of Tenders and Delegation 15 Disposal of Property to resolve ambiguity and align with changes in legislation that took effect as from 1 October 2015 subject to the following:
 - a) ______ b)

Option 3

That Council by SIMPLE Majority pursuant to Section 3.18 of the *Local Government Act* 1995 RESOLVES to DEFER consideration of this matter pending further information.

CONCLUSION

The proposed changes to the Purchasing Policy and associated delegation are intended to give effect to recent amendments to the *Local Government Act 1995* and the *Local Government (Functions and General) Regulations 1996* providing greater efficiency in relation to purchasing processes.

OFFICER'S RECOMMENDATION

That Council by ABSOLUTE Majority pursuant to Section 3.57, 3.58, 5.42, 5.43 and 5.44 of the *Local Government Act 1995, Regulation 11A and 30 of the Local Government (Functions and General) Regulations 1996* RESOLVES to APPROVE:

- Updated Council Policy "CG-12 Purchasing Policy" and Delegation 15 Disposal of Property to align with changes in legislation that took effect from 1 October 2015; and
- 2. Updated Delegation 13 Awarding of Tenders and to resolve ambiguity regarding the power of the CEO to reject tenders.

10.4 APPOINTMENTS TO COMMITTEES

File No:	CM.63
Responsible Executive Officer:	Director Corporate Services
Reporting Author:	Manager Governance and Organisational Strategy
Date of Report:	7 October 2015
Applicant/Proponent:	Nil
Disclosure of Interest:	Nil
Attachment(s):	Terms of Reference

PURPOSE

To consider appointments to the Audit & Organisational Risk Committee, Council advisory groups and external organisations that have Council representatives.

BACKGROUND

The following internal and external bodies have representatives from the elected members, staff and/or members of public. Details of the most recently appointed elected members are included for information.

Committees of Council

Audit & Organisational Risk Committee (minimum 3 members required)

, laan a ergameatena rien ee
Elected Member Representation
Cr Hipworth
Cr Lally
Cr Long
Cr Smeathers
Cr White-Hartig
Proxy:
Not applicable

Council Advisory Groups

Karratha Airport Advisory Group					
Elected Member Representation					
Cr Lally					
Cr Long					
Cr Hipworth					
Cr Vandenberg					
Proxy:					
Not applicable					

Cleansweep Taskforce

Elected Member Representation	
Cr Hipworth	
Cr Long	
Proxy:	
Cr Lally	

Waste Services Advisory Grou	ıρ
Elected Member Representation	
Cr Harris	
Cr Lally	
Cr Long	
Cr Vandenberg	
Proxy:	
Not applicable	

Sister City Advisory Group

Elected Member Representation
Cr Harris
Cr Miller
Cr Vandenberg
Cr White-Hartig
Proxy:
Not applicable

Public Art Advisory Group Elected Member Representation Cr Lally Cr Smeathers Proxy: Not applicable

Arts & Community Precinct Working Group
Elected Member Representation
Cr Lally

Cr Long
Cr Miller
Cr Smeathers
Proxy:
Not applicable
Not applicable

Dampier Community Hub Project Reference Group

Elected Member Rep	presentation
Cr Long	
Cr Lally	
Proxy:	
Not applicable	

Tourism Advisory Group Elected Member Representation Vacant Proxy: Not applicable

External Organisations

Roebourne Visitor Centre Committee

Elected Member Representation
Cr Bailey
Cr White-Hartig
Proxy:
Not applicable

Karratha Visitor Centre Committee Elected Member Representation Cr Harris Proxy:

Cr Smeathers

Pilbara Development Assessment Panel

Elected Member Representation
Cr Hipworth
Cr White-Hartig (term ending 26/4/2017)
Proxies:
Cr Long (term ending 26/4/2017)
Cr Lally (term ending 26/4/2017)

Depot Masterplan Project Reference Group

Elected Member Representation	
Cr Long	
Cr Lally	
Proxy:	
Not applicable	

Cossack Advisory Group

Elected Member Representation
Cr Hipworth
Cr White-Hartig
Proxy:
Not applicable

Pilbara Regional Council

Elected Member Representation
Cr Long
Cr White-Hartig
Proxy:
Cr Hipworth

Pilbara Regional Road Group Elected Member Representation Cr White-Hartig Proxy: Not applicable

Pilbara Development Commission Board
Elected Member Representation
Cr White-Hartig
Proxy:
Not applicable

In determining appointments to each of the internal groups listed, consideration should be given as to:

- (a) Whether the committee is still relevant this is not an option when it is required to exist by statute (i.e. Audit & Organisational Risk Committee);
- (b) The number of elected representatives that should sit as voting members;
- (c) The number of deputy representatives (or proxies) that should sit in case a member is unable to attend.

Other matters such as terms of reference (attached), including frequency of meetings, should be discussed at the next meeting of these groups.

In the event that more nominations are received than vacancies on each body, then an election will be necessary (by secret ballot) to fill the available vacancies.

LEVEL OF SIGNIFICANCE

In accordance with Council Policy *CE-8 Significant Decision Making Policy*, this matter is considered to be of moderate significance in terms of parties affected issues and Council's ability to perform its role.

COUNCILLOR/OFFICER CONSULTATION

No Councillor or Officer consultation is required.

COMMUNITY CONSULTATION

No community consultation is required.

STATUTORY IMPLICATIONS

Section 5.8 of the *Local Government Act 1995* provides that a local government may establish committees of 3 or more persons to assist the Council and to exercise the powers and discharge the duties of the local government that can be delegated to committees.

POLICY IMPLICATIONS

There are no policy implications.

FINANCIAL IMPLICATIONS

There are no financial implications. Membership of Council committees, advisory groups and external organisations does not affect the fees paid by Council to elected members.

STRATEGIC IMPLICATIONS

This item is relevant to the Council's approved Strategic Community Plan 2012-2022 and Corporate Business Plan 2012-2016. In particular the Operational Plan 2015-2016 provided for this activity:

Our Program:	4.a.3.1	Provide	civic	leadership	fran	nework	and	support	to	the
		commun	ity.							
Our Services:	4.a.3.1.1	Provide	civic	leadership	at civ	/ic func	tions,	citizensh	ips	and
		council n	neeting	gs.						

RISK MANAGEMENT CONSIDERATIONS

There are no specific risk management considerations applicable.

IMPACT ON CAPACITY

There is no additional impact on capacity or resourcing to carry out the Officer's recommendation.

RELEVANT PRECEDENTS

Appointments to the internal and external bodies have previously been considered by the new Council following each Council election.

DELEGATED AUTHORITY

There are no delegated authorities relevant to this matter.

VOTING REQUIREMENTS

Absolute Majority.

OPTIONS:

Option 1 As per Officers recommendation.

Option 2

That Council by ABSOLUTE Majority pursuant to Section 5.8 of the *Local Government Act 1995* RESOLVES to AMEND the Officers Recommendation by:

- 1. ADDING the following Council representations:
 - a) _____; b) _____; and
- 2. REMOVING the following Council representations:
 - a) _____; b) ______.
 - Page 61

Option 3

That Council by Simple Majority pursuant to Section 5.2 of the Local Government Act 1995 RESOLVES to DEFER the appointments until the November 2015 Council meeting pending further consideration of these groups.

CONCLUSION

Following the recent local government elections, it is necessary for Council to determine appointments to the Audit & Organisational Risk Committee, Council advisory groups and external organisations that have Council representatives.

OFFICER'S RECOMMENDATION

That Council by ABSOLUTE Majority pursuant to Section 5.8 of the Local Government Act 1995 RESOLVES to APPOINT:

- 1. to the Audit & Organisational Risk Committee for a two year term up to 5 Councillors - _____, _____, _____, _____, ____,
- 2. to the Karratha Airport Advisory Group for a two year term 4 Councillors -
- to the Cleansweep Taskforce for a two year term: 3.
 - a) 2 Councillors _____, ____; and b) 1 proxy ____;
- to the Waste Services Advisory Group for a two year term 4 Councillors -4.
- to the Sister City Advisory Group for a two year term 4 Councillors -5. _____, ____, _____, _____, ____, ____,
- 6. to the Public Art Advisory Group for a two year term 2 Councillors - _____, _____;
- 7. to the Arts & Community Precinct Working Group for a two year term 4 Councillors - _____, _____, _____;
- to the Dampier Community Hub Project Reference Group for a two year term 2 8. Councillors - _____, ____;
- 9. as Council representative to the Tourism Advisory Group for a two year term 1 Councillor - ____;
- 10. to the Depot Masterplan Project Reference Group for a two year term 2 Councillors - _____, ____;
- 11. to the Cossack Advisory Group for a two year term 2 Councillors _____,
- 12. as Council representatives to the Roebourne Visitor Centre Committee for a two year term 2 Councillors - _____, ____;

- 13. as Council representatives to the Karratha Visitor Centre Committee for a two year term
 - a) 1 Councillor ____; and b) 1 proxy ____;
- 14. as Council representatives to the Pilbara Development Assessment Panel for a one and a half year term

 - a) 1 Councillor -____;
 b) 1 proxy _____ (if required);
- as Council representatives to the Pilbara Regional Council for a two year term: 15.
 - a) 2 Councillors _____; and b) 1 proxy _____;
- 16. as Council representative to the Pilbara Regional Road Group for a two year term 1 Councillor - ____; and
- as Council representatives to the Pilbara Development Commission Board for 17. up to a three year term up to 2 Councillors - _____, _____,

11 COMMUNITY SERVICES

12 DEVELOPMENT SERVICES

12.1 REQUEST TO SPEND CASH-IN-LIEU OF PUBLIC OPEN SPACE ON KOOKABURRA PARK EXPANSION IN JINGARRI

File No:	P2656; P2665		
Responsible Executive Officer:	Director Development Services		
Reporting Author:	Manager Planning Services		
Date of Report:	13 October 2015		
Applicant/Proponent:	Pindan		
Disclosure of Interest:	Nil		
Attachment(s)	1. Suggested amended concept		
	2. Latest concept plan for extension of Kookaburra Park		

PURPOSE

For the Council to consider making a request to the Minister for Planning to spend \$441,000.00 cash-in-lieu of public open space that the City has received from Pindan on developing the Kookaburra Park extension in the Jingarri Estate.

BACKGROUND

The original Nickol West Development Plan was adopted at 20 March 2006 Ordinary Council Meeting (Resolution No: 13867). The latest version of the Nickol West Development Plan was adopted at 27 August 2013 OCM and endorsed by the Western Australian Planning Commission (WAPC) on 19 November 2013. In relation to public open space (POS), the adopted Development Plan shows the extension of Kookaburra Park as the only additional area of POS to be provided for the Jingarri Estate. All other POS has been developed. The adopted Development Plan document recommends that the reserve can accommodate a senior sized rectangle playing field. It also notes the then Shire's desire for a public art feature fronting Butcherbird Drive.

City Ref	WAPC Ref	Description	Approval date
P2527	144065	93 residential lots	18/11/2011
P2582	144516	10 residential lots	18/11/2011
P2656	144949	109 residential lots	17/2/2012
P2665	145041	17 residential lots	20/2/2012

Four subdivision applications have been approved across the Jingarri Estate:

The WAPC decisions for WAPC Ref 144949 and WAPC Ref 145041 require an area of land at least ten percent of the gross subdivisible area to be shown on the Deposited Plan as a Reserve for Recreation.

The Deposited Plan that created the Kookaburra Park extension shows the Reserve for Recreation covering 1.2288ha. This area represents 5.1% of the 24.0852ha total (gross subdivisible) area. WAPC Policy DC 2.3 states that for residential subdivision, 10% of the gross subdivisible area shall be given up free of cost by the subdivider for POS purposes.

Section 153 of the *Planning and Development Act 2005* provides that, subject to approval by the local government and WAPC, cash payment can be made by a landowner to a local government in lieu of all or part of the POS contribution, with the cash-in-lieu sum representing the value of the portion of land to be given up. Advice Notes on the approval decisions for WAPC Ref 144949 and WAPC Ref 145041 convey the WAPC's approval of a cash-in-lieu contribution for the shortfall in POS provided.

The value of cash-in-lieu must be determined by the Valuer General's Office or a licensed valuer as a percentage of the market value of the en globo land from which the subdivision occurs. The valuation is determined at the time of the WAPC approval letter. On 4 October 2013, Pindan provided a valuation report by Australian Property Consultants to the then Shire of Roebourne that concluded the *en globo* value for Lot 517 at the time was \$9,000,000.00 (ex GST) and that the balance cash-in-lieu of POS contribution (4.9%) was \$441,000.00. The then Shire engaged Independent Valuers of Western Australia to review the APC valuation. The APC valuation was considered reasonable and recommended cash-in-lieu of POS contribution was considered acceptable.

Pindan was invoiced for \$441,000.00 on 5 November 2013 and payment was received on 20 December 2013 and deposited in Trust Account.

Clause 3.6.1 of WAPC Development Control Policy 2.3 does not require a developer to develop POS. Nonetheless, Pindan is committed to developing the extension of Kookaburra Park and has a set budget for this work. In this regard, Pindan provided the City with a concept plan for the Kookaburra Park extension in November 2013. The estimated cost of developing the Kookaburra Park extension in accordance with that concept plan was \$630,023.72 (ex GST).

In April 2015, following City review of Pindan's concept plan, the City provided Pindan with a suggested amended concept (Attachment 1). This plan, while retaining the soccer field, reduces the amount of turf and replaces it with mulched native gardens, which should reduce water use. The suggested amended concept also makes provision for a public art feature entrance fronting Butcherbird Drive and a car park and toilets/change rooms accessed off Kookaburra Parkway and central to the whole park area. The cost of delivering the City's suggested amended concept has not been estimated.

The City's suggested amended concept has been used as the basis for the latest concept plan submitted by Pindan (Attachment 2), although Pindan's latest concept plan is constrained by the budget Pindan has allocated to develop the park. The estimated cost of developing the park extension in accordance with Pindan's latest concept plan is \$591,408.11 (ex GST).

Pindan's budget for development of the park extension has been affected by its December 2014 decision to contribute \$500,000 (ex GST) toward the City's Effluent Reuse Scheme (ERS). Pindan's contribution towards the ERS includes a pro rata contribution towards the cost of tank and pumps for all parks in Nickol West. The benefit to Pindan in making this contribution is that it allows the park extension to be irrigated by the ERS, which will avoid scheme water headworks and greatly reduce service charges for Pindan for the 2 year maintenance period. The benefit to the City in having parks in Nickol irrigated by the ERS is that it will greatly reduce recurrent water supply costs for those parks.

Pindan can deliver the latest concept plan within its budget subject to approval being granted for its cash-in-lieu contribution to be used for that purpose. Pindan's latest plan and estimated costs for delivering a park in accordance with the latest concept plan can be used to support the City's request for the Minister to approve expenditure of cash-in-lieu on development of the park extension.

Development of the Kookaburra Park extension in accordance with Pindan's latest plan will deliver a useable and attractive park area for surrounding residents and the broader community. This space could be enhanced, however, by adding elements included in the City's ultimate concept plan such as a public art feature entrance and a car park and toilets/change rooms.

It is up to Council to decide whether it wishes to:

- 1. accept the latest Pindan concept plan as an initial development outcome, with the ability to add amenity and facilities in the future; or
- 2. obtain a cost estimate for delivering the added elements included in the City's ultimate concept plan, and subject to Council being comfortable with the cost of additional works, allocate additional funding to deliver a higher quality initial development outcome.

Whichever option is decided, the City will work with Pindan and its landscaping contractor to make sure the initial development plans align with and do not compromise longer term plans for Kookaburra Park.

The City is aiming to have the ERS completed by mid-2016. The City will work with Pindan to align development of the park expansion with water becoming available via the ERS. It is noted that there is already an established park in this location.

LEVEL OF SIGNIFICANCE

In accordance with Council Policy CE-8 Significant Decision Making Policy, this matter is considered to be of moderate significance in terms of delivering public parks in a responsible and sustainable way, working with developers and providing a high standard of community services.

COUNCILLOR/OFFICER CONSULTATION

Consultation has taken place between Planning Services, Community Services and Infrastructure Services.

COMMUNITY CONSULTATION

Community consultation is to occur prior to commencing park expansion construction. This will provide an opportunity to show the community the park that will be developed and advise of the timeframe but also to discuss ideas for the public art feature entrance.

STATUTORY IMPLICATIONS

Section 154 of the *Planning and Development Act 2005* provides that cash-in-lieu funds received by the local government must be paid into a separate (trust) account. Under the *Local Government Financial Management Regulations 1996*, the account should clearly set out the purpose for which the money is held, the landholding from which it was obtained and the date on which it was paid to the local government.

POLICY IMPLICATIONS

As is stated above, Clause 3.6.1 of WAPC Development Control Policy 2.3 does not require a developer to develop POS.

According to WAPC Planning Bulletin No.21 (April, 1997) cash-in-lieu funds may, with the approval of the Minister for Planning, be used for the improvement or development as parks, recreation grounds or open spaces generally of any land in the said locality vested or administered by the local government for any of those purposes. Requests to the Minister

for Planning for the expenditure of cash-in-lieu should be submitted to the WAPC and should be accompanied by a map and schedule showing:

- The location and WAPC reference number of the subdivision from which the funds were obtained;
- The dollar value of funds obtained from the subdivision;
- The location of the proposed reserve where the funds are proposed to be expended;
- The nature of the proposed expenditure;
- The program for the expenditure of the funds.

FINANCIAL IMPLICATIONS

Pindan will fully develop the Kookaburra Park expansion in accordance with the latest concept plan. If Council decides to add anything to the development plans, then this will require a Council decision to allocate additional funding. In this respect, it is recommended estimated costs be obtained for delivering the City's ultimate concept plan.

Upon Ministerial approval, the City will be able to allocate the cash-in-lieu funds to Pindan's development of the Park expansion. Funds would only be transferred once there is an agreement in place regarding development of the park.

Upon Ministerial approval to expenditure of cash-in-lieu, Pindan will also transfer \$500,000 (ex GST) to the City towards the ERS. Any agreement should also address this matter.

STRATEGIC IMPLICATIONS

This item is relevant to the Council's approved Strategic Community Plan 2012-2022 and Corporate Business Plan 2012-2016. In particular the Operational Plan 2015-2016 provided for this activity:

Our Program:1.a.3.1Provide open spaces which cater for the communities needsOur Services:1.a.3.1.2Improve open space as per community needs

RISK MANAGEMENT CONSIDERATIONS

Pindan's agreement to contribute to the ERS is conditional on the \$441,000.00 cash-in-lieu funds being approved for expenditure on development of the Kookaburra Park extension. There should be no concern with a request to spend cash-in-lieu funds generated from Jingarri Estate on development of POS in Jingarri Estate.

The level of risk to the City is therefore considered to be Low in terms of gaining approval to expenditure of cash-in-lieu funds. It is envisaged that the recommended agreement would specify the timing and responsibilities for delivering the Kookaburra Park extension. This will of course be closely linked to the program for delivering the ERS.

IMPACT ON CAPACITY

Preparing agreement and managing and administering delivery of park extension.

RELEVANT PRECEDENTS

LandCorp has made a contribution towards the ERS and additional parkland in Baynton West will be developed upon water becoming available via the ERS.

VOTING REQUIREMENTS

Simple Majority

OPTIONS:

Option 1 As per Officer's recommendation.

Option 2

That Council by SIMPLE Majority pursuant to Section 3.18 of the *Local Government Act* 1995 RESOLVES to:

- 1. ADOPT the plan at Attachment 1 to this report as the ultimate concept plan for development of the Kookaburra Park expansion;
- 2. ADOPT the plan at Attachment 2 to this report as the plan for initial development of the Kookaburra Park expansion;
- 3. REQUEST the Minister for Planning's approval to expenditure of the \$441,000.00 cashin-lieu of Public Open Space contribution for the Jingarri Estate on development of the Kookaburra Park expansion;
- 4. FORWARD to the Western Australian Planning Commission for the Minister for Planning's approval, the plan at Attachment 2 and the associated estimated costs to support the request for approval to spend the \$441,000.00 Pindan cash-in-lieu contribution for the Jingarri Estate subdivision on development of the Kookaburra Park expansion; and
- 5. ENTER an agreement with Pindan regarding contribution towards the Effluent Reuse Scheme and development of the Kookaburra Park expansion.

CONCLUSION

It is appropriate to spend cash-in-lieu of public open space funds collected from the developer of Jingarri Estate on developing public open space in Jingarri Estate. Pindan is committed to delivering the Kookaburra Park extension and, in addition to a \$500,000 (ex GST) contribution towards the Effluent Reuse Scheme, is prepared to develop the park extension in accordance with the latest concept plan if expenditure of cash-in-lieu is approved for that purpose.

It is recommended that Council request the Minister for Planning grant approval to expenditure of the \$441,000.00 cash-in-lieu contribution for Jingarri Estate to be used to develop the Kookaburra Park extension in accordance with Pindan's latest concept plan for the park. It is also recommended that indicative costs be obtained for additional works shown on the City's ultimate concept plan for the park expansion (including public art feature entrance, car park and toilets/change rooms) to allow Council to determine whether it wants to fund any additional works as part of the initial development.

It is also recommended that Council authorise the CEO to negotiate arrangements with Pindan for delivery of the park, particularly if Council wishes to fund additional works at that stage, and that an agreement be entered between Pindan and the City to manage and administer the \$500,000.00 (ex GST) Pindan contribution towards the Effluent Reuse Scheme and development of the Kookaburra Park expansion.

OFFICER'S RECOMMENDATION

That Council by SIMPLE Majority pursuant to Section 3.18 of the *Local Government Act 1995* RESOLVES to:

- 1. ADOPT the plan at Attachment 1 to this report as the ultimate concept plan for development of the Kookaburra Park expansion;
- 2. ADOPT the plan at Attachment 2 to this report as the basis for agreeing works to be undertaken by Pindan as part of initial development of the Kookaburra Park expansion;
- 3. SEEK cost estimates for additional works shown on the plan at Attachment 1 (including public art feature entrance, car park and toilets/change rooms) as the basis for Council to consider whether it wishes to add any works to the initial development of the Kookaburra Park expansion;
- 4. REQUEST the Minister for Planning's approval to expenditure of the \$441,000.00 cash-in-lieu of Public Open Space contribution for the Jingarri Estate on development of the Kookaburra Park expansion;
- 5. FORWARD to the Western Australian Planning Commission for the Minister for Planning's approval, the plan at Attachment 2 and the associated estimated costs to support the request for approval to spend the \$441,000.00 Pindan cashin-lieu contribution for the Jingarri Estate subdivision on development of the Kookaburra Park expansion by Pindan;
- 6. AUTHORISE the Chief Executive Officer to negotiate arrangements with Pindan regarding delivery of the initial development of the Kookaburra Park expansion, particularly if Council decides to add works to the initial development; and
- 7. ENTER an agreement with Pindan regarding a \$500,000.00 (ex GST) contribution towards the Effluent Reuse Scheme and development of the Kookaburra Park expansion.

13 STRATEGIC PROJECTS & INFRASTRUCTURE

13.1 KARRATHA BACK BEACH, NAVIGABLE CHANNEL, BOAT RAMP, JETTY AND CAR PARK REBUILD

File No:	CP.815	
Responsible Executive Officer:	Director Strategic Projects & Infrastructure	
Reporting Author:	Manager Infrastructure	
Date of Report:	30 September 2015	
Applicant/Proponent:	Nil	
Disclosure of Interest:	Nil	
Attachment(s)	1. Proposed Channel alignment	
	2. Proposed Ramp alignment	

PURPOSE

This report seeks Council's direction on progressing the redesign and construction of the existing boat ramp, jetty and car park at the Karratha Back Beach and informs the outcomes of the recently completed feasibility study on the proposed construction of a navigable channel.

BACKGROUND

The City of Karratha was successful in securing funding under the Recreational Boating Facilities Scheme (RBFS) Round 19 Planning Application and commissioned BMT JFA Consulting to investigate:

- 1. The feasibility of dredging a navigable channel from the ramp location to deep water;
- 2. The design of the proposed channel alignment;
- 3. The redesign of the boat ramps to address the issue of tidal flooding across the staging area; and
- 4. Replacing the existing finger jetty with a floating jetty to accommodate the new boat ramp design.

On 27 January 2015 Council resolved to:

- 1. Receive the Preliminary Dredging Feasibility Study;
- Proceed with Component 2 of the Karratha Back Beach Feasibility Study to confirm the Preliminary Dredging Feasibility Study and provide sufficient data to inform +/-10% accuracy of cost estimates, inform Environmental Impact Assessments and develop technical specifications (including all drawings) to construct the channel; and
- 3. Undertake further needs analysis to demonstrate the number of users impacted by the construction of a navigable channel.

On 16 February 2015 Council resolved to:

1. Note the scope of works proposed for the Karratha Back Beach Boat Ramp and Jetty upgrade as detailed in this report;

- 2. Endorse the funding application for the Karratha Back Beach Boat Ramp and Jetty Upgrade to the Recreational Boating Facilities Scheme (RBFS) Round 20 Works Funding Application; and
- 3. Consider a total of \$2,378,662 for this project with two thirds funding budgeted as externally sourced income from the Recreational Boating Facilities Scheme in their 2015/16 budget deliberations. The net cost to Council being \$878,662.

The proposed scope of works originally envisaged is provided as an attachment to this report.

On 1 May 2015 the City received advice that the works application lodged under Round 20 of the Recreational Boating Facilities Scheme had been successful.

Before proceeding to construction, additional information had been received which requires consideration, particularly:

Navigable Channel

On 1 September 2015 the City received a Siltation Report compiled by BMT JFA as part of Component 2 – "Detailed design and further investigation of proposed channel alignment". This report provides siltation rates within Nickol Bay, and indicates that, under ambient conditions, the siltation rates within the proposed channel alignment, are in the order of 10cm per month, thus the channel would require maintenance dredging every year.

BMT JFA have indicated the initial construction of the channel would require approximately \$2m with the actual dredging component representing \$1.2m of that sum. Therefore it is reasonable to expect annual dredging of the channel to be in the region of \$1.2m under ambient (normal) conditions.

As Nickol Bay is in Cyclone Region D Category 2 it is also prudent to anticipate cyclonic weather during the months of November – April annually. Depending on the severity and frequency of these storms it is possible the channel may require dredging after each event.

As a result of these findings and following discussions between Council Officers, it is recommended that the cost of dredging and maintaining the channel is prohibitive and as a result the construction of a navigable channel is not recommended to proceed.

Should Council support the recommendation to not proceed with the construction of the navigable channel this has impacts on the scope of works identified in the RBFS funding application as the detailed design of the boat ramp basin provides design levels that corresponded with a dredged channel.

If the Channel does not proceed, then the ramp basin will not need to be dredged to this level. Consequently, the ramps do not need to be shifted back towards the shore to allow sufficient room between the ramps and the groyne under the deeper basin scenario resulting in a reduction in the overall cost of construction.

Floating Pontoon Jetty

The scope of works identified in the RBFS funding application provides for the installation of a floating pontoon jetty. Council Officers have had discussions regarding the economic viability and maintenance costs of a floating pontoon system versus a stepped static finger jetty. Given the opportunity to revise the detailed design, it is also opportune to review the design of the jetty, based on the following:

- The design report compiled by BMT JFA advises that BMT JFA were unable to identify any floating jetty products designed or warranted for the wave heights expected at the site during cyclonic events;
- The cost of removing pontoons in the event of a cyclone is estimated to be in the vicinity of \$6,760 per event (removal/reinstate);
- The removal of the jetty and its reinstatement may occur a number of times depending on the number of cyclone threats in a season;
- Any delays in reinstating the pontoons would result in unsatisfactory levels of service to the public;
- Cost estimates for construction of the floating pontoon jetty are in the region of \$370,000; and
- Cost estimates to construction of a new stepped finger jetty are in the region of \$350,000.

RBFS have been consulted regarding the potential changes to the design as a result of these investigations and confirm they have no objection to the City changing the scope of works and noting the cost of redesign works will be utilised from the approved RBFS funds.

Based on the consensus of Council Officers' opinion, it is proposed to revise the scope of works as follows:

- Modification of existing ramps, designed to reduce inundation during high tides and design to incorporate armour stone to protect sides of the ramps;
- Remove and replace existing static jetty with a new jetty incorporating vertical fenders set at closer spacing's to enhance safety;
- Adjust the layout of the car park to compliment the new ramp and incorporate an asphalt surface; and
- Tie in the new asphalted car park to the end of Mystery Road.

Procurement

It is proposed to call tenders for the rebuild of the facility, with the successful contractor commencing construction works in April, 2016 (following cyclone season).

The following qualitative selection criteria is proposed:

Criteria	Weighting
Relevant Experience	20%
Capacity to Deliver	10%
Methodology	10%
Price	60%

LEVEL OF SIGNIFICANCE

In accordance with Council Policy CE-8 Significant Decision Making Policy, this matter is considered to be of low significance in terms of economic issues as the budget is estimated at 5% or more of the total rates of the City, as shown in the Corporate Business Plan 2012-2016.

COUNCILLOR/OFFICER CONSULTATION

Consultation has taken place between Council Officers and BMT JFA Consulting Pty Ltd. Department of Transport (DoT), RBFS and various industry experts.

Council has been previously advised of the project through previous reports submitted for Council endorsement.

An internal Project Reference Group has been established involving the Director Strategic Projects & Infrastructure with nominated Officers from Infrastructure Services to assist with the technical design and specifications, and evaluation of tenders when called.

COMMUNITY CONSULTATION

No community consultation has occurred at this stage, but will be required through public notification of forward planned works where access to the location will be disrupted during construction period. The public were notified previously of closure and restricted use of ramps during groyne remediation and dredging works to remove the build-up of silt at the front of the ramps in February and March 2015.

STATUTORY IMPLICATIONS

Designs comply with all relevant Australian Standards. Procurement is proposed in accordance with the *Local Government Act 1995* and associated regulations.

POLICY IMPLICATIONS

Procurement implications are applicable as per Council's CG12 Purchasing Policy.

FINANCIAL IMPLICATIONS

Council has allocated \$2,378,662 for this project in its 2015/16 Budget to be offset by \$1.5m, confirmed from the RBFS.

Should Council agree with the Officer's recommendation to revise the scope of works this will result in additional consultant fees of approximately \$30,000, however this will be offset by the anticipated reduction to construction costs. RBFS have confirmed the cost of revising the design can be borne by the Round 20 funding application. It is therefore anticipated there will be little or no financial implications, as the costs for construction works has been included in the 2015/16 Budget adopted by Council on 17 August 2015.

STRATEGIC IMPLICATIONS

This item is relevant to the Council's approved Strategic Community Plan 2012-2022 and Corporate Business Plan 2012-2016. In particular the Operational Plan 2015-2016 provided for this activity:

Our Program:	1.a.2.4	Maintain City infrastructure necessary to meet the
		community needs
Our Services:	1.a.2.4.6	Maintain and renew other community infrastructure
		(i.e. beaches, boat ramps, jetties)

RISK MANAGEMENT CONSIDERATIONS

There are inherent risks with the ramps overtopping during high tide which will be mitigated by rebuilding the ramps. Upgrading the existing static jetty and increasing the number of vertical fenders and decreasing the distance between fenders, will increase public safety and also provide better protection for smaller craft.

IMPACT ON CAPACITY

There is no impact on capacity or resourcing to carry out the Officer's recommendation.

RELEVANT PRECEDENTS

Council has previously considered this project on three occasions as outlined in this report and additionally undertaken improvements to Ramps and staging area at the Dampier Boat ramp in 2014/15 to improve safety and functionality for public use.

VOTING REQUIREMENTS

Simple Majority.

OPTIONS:

Option 1

As per Officer's recommendation.

Option 2

That Council by SIMPLE Majority pursuant to Section 3.57 of the *Local Government Act* 1995 RESOLVES to:

- 1. CONSTRUCT a navigable channel at Karratha Back Beach ramp location and ensure sufficient budget is available each year for maintenance dredging; and.
- 2. ENDORSE the revision of the boat ramp, jetty and car park facility design to include:
 - a) Modification of existing ramps, designed to reduce inundation during high tides. Design to incorporate armour stone to protect sides of the ramp.
 - b) Remove and replace existing static jetty with a new jetty incorporating vertical fenders set at closer spacing's to enhance safety;
 - c) Adjust the layout of the car park to compliment the new ramp and incorporate an asphalt surface; and
 - d) Tie in the new asphalted car park to the end of Mystery Road.

CONCLUSION

The rebuild of the Karratha Back Beach boat ramps, jetty, car park and tie into Mystery Road will provide numerous benefits to the boating community. The original design levels of the boat ramps take into consideration the potential for a navigable channel from the ramp location to deep water, however the findings of the Siltation Report indicate ongoing maintenance dredging costs to be prohibitive, especially when regional conditions are taken into consideration.

The cost of installing a floating jetty is comparable to the cost of installing a stepped static finger jetty, however the operational cost of protecting the floating ramp from cyclonic events could place a significant additional burden on future budgets.

OFFICER'S RECOMMENDATION

That Council by SIMPLE Majority pursuant to Section 3.57 of the *Local Government Act 1995* RESOLVES to:

- 1. NOT construct a navigable channel at Karratha Back Beach ramp location as the proposal will be costly to construct and would deliver increased annual maintenance costs;
- 2. ENDORSE the revision of the boat ramp, jetty and car park facility design to include:
 - a) Modification of existing ramps, designed to reduce inundation during high tides and design to incorporate armour stone to protect sides of the ramp
 - b) Remove and replace existing static jetty with a new jetty incorporating vertical fenders set at closer spacing to enhance safety
 - c) Adjust the layout of the car park to compliment the new ramp and incorporate an asphalt surface
 - d) Tie in the new asphalted car park to the end of Mystery Road;
- 3. AGREE to call tenders for the construction of the car park, jetty and boat ramp upgrades at Karratha Back Beach based on the following qualitative selection criteria:

Criteria	Weighting
Relevant Experience	20%
Capacity to Deliver	10%
Methodology	10%
Price	60%

4. NOTE that Council has allocated \$2,378,662 for this project in its 2015/16 Budget to be offset by \$1.5m, confirmed from the Recreational Boating Facilities Scheme (RBSS).

13.2 ADVERTISE LOT LA 35 FOR LEASE AT KARRATHA AIRPORT

File No:	TT.363
Responsible Executive Officer:	Director Strategic Projects & Infrastructure
Reporting Author:	Airport Commercial Coordinator
Date of Report:	9 November 2013
Applicant/Proponent:	Nil
Disclosure of Interest:	Nil
Attachment(s)	LA 35 Lease Plan

PURPOSE

To seek Council's consideration to advertise the land (known as lot LA 35) on Bayly Avenue at Karratha Airport using a commercial real estate agent to negotiate terms and conditions of a Lease Agreement with aviation related businesses.

BACKGROUND

LA 35 is a 700m² lot that was previously used to house a backup power generator for the airport. As part of the HV/LV upgrade program a new generator was installed to the western end of the airport terminal building. The redundant generator was removed from LA 35 and the building has been used as a storage facility required as part of the airport upgrade. As the upgrade project no longer needs this facility, LA 35 is again available for use.

LA 35 includes an air-conditioned building, enclosed yard, drive and lay away area, and covered porch.

LEVEL OF SIGNIFICANCE

In accordance with Council Policy CE-8 Significant Decision Making Policy, this matter is considered to be of low significance in terms of economic issues in relation to Council's ability to perform its role.

COUNCILLOR/OFFICER CONSULTATION

No Councillor or Officer consultation is required.

COMMUNITY CONSULTATION

No community consultation is required.

STATUTORY IMPLICATIONS

The proposed disposal of property (Lease) will be required to comply with Section 3.58 of the *Local Government Act 1995*.

POLICY IMPLICATIONS

There are no policy implications.

FINANCIAL IMPLICATIONS

If a Lease Agreement is to be negotiated, the officer will firstly obtain quotes to appoint a commercial real estate agent to then market lot LA 35 using the below proposed commercial terms:

Proposed Commercial Terms			
Lease Term	5 Years		
Commercial Rent Developed Area	\$200/m ² Available Area 100m ²	air-conditioned building	\$20,000
Commercial Rent Partially Improved Area	\$10/m ² Available Area 600m ²	enclosed yard, drive and lay away area, and covered porch	\$7,000
Proposed Commercial Rental Amount	Total Annual Revenue		\$27,000

Officer's recommend the use of a commercial real estate agent so as to increase the exposure of potential businesses utilising their relevant marketing techniques.

Suitable commercial tenants may wish to lease all or part of the available space depending on their business requirements.

The Airport Budget will be adjusted to reflect the additional income that could result from the potential lease.

STRATEGIC IMPLICATIONS

This item is relevant with the Council's approved Strategic Community Plan 2012-2022 and Corporate Business Plan 2012-2016. In particular the Operational Plan 2015-2016 provided for this activity:

Our Program:	1.a.2.2	Operate Karratha Airport to achieve a commercial
		outcome
Our Services:	1.a.2.2.5	Manage lease of land, office accommodation and commercial space

RISK MANAGEMENT CONSIDERATIONS

There are no risk management considerations applicable.

IMPACT ON CAPACITY

There is no impact on capacity or resourcing to carry out the Officer's recommendation.

RELEVANT PRECEDENTS

Council has previously set precedence by delegating authority to the Chief Executive Officer to negotiate leases with existing tenants who operate at Karratha Airport.

VOTING REQUIREMENTS

Simple and Absolute Majority

OPTIONS:

Option 1 As per Officer's recommendation.

Option 2

That Council by SIMPLE Majority pursuant to Section 3.58 of the *Local Government Act 1995* RESOLVES to NOT ENDORSE publically advertising the lot LA 35 at the Karratha Airport.

CONCLUSION

Officer's recommend the use of a commercial real estate agent so as to increase the exposure of potential businesses utilising their relevant marketing techniques.

This report seeks Council's approval to advertise the vacant commercial space lot LA 35 at Karratha Airport using a commercial real estate agent to negotiate with prospective tenants / aviation related businesses based on the recommended terms for the purposes of entering into a Lease Agreement.

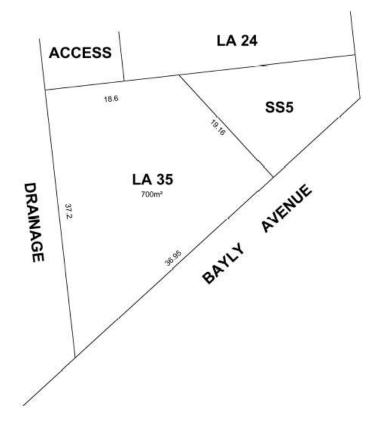
OFFICER'S RECOMMENDATION


1. That Council by SIMPLE Majority pursuant to Section 3.58 of the Local Government Act 1995 RESOLVES to ENDORSE the advertising, marketing and negotiation of all or part of the commercial space - lot LA 35 at Karratha Airport, with aviation related businesses, based on the following proposed terms:

Proposed Commercial Terms			
Lease Term	5 Years		
Commercial Rent Developed Area	\$200/m ² Available Area 100m ²	air-conditioned building	\$20,000
Commercial Rent Partially Improved Area	\$10/m ² Available Area 600m ²	enclosed yard, drive and lay away area, and covered porch	\$7,000
Proposed Commercial Rental Amount	Total Annual Revenue		\$27,000

2. SUBJECT to the above, Council by ABSOLUTE Majority pursuant to Section 5.42 of the *Local Government Act 1995* RESOLVE to DELEGATE Authority to the Chief Executive Officer to publicly advertise the proposed lease of lot LA 35 at Karratha Airport, seek public submissions and subject to no material submissions being received, finalise lease negotiations and authorise the execution of the Lease Agreement(s).

Attachment – LA 35 Lease Plan





13.3 REQUEST FOR TENDER – SHARK CAGE BEACH, STAGE 1 DAMPIER FORESHORE MANAGEMENT PLAN

File No:	LP.270
Responsible Executive Officer:	Director Strategic Projects & Infrastructure
Reporting Author:	Manager Infrastructure
Date of Report:	21 October 2015
Applicant/Proponent:	Nil
Disclosure of Interest:	Nil
Attachment(s)	Design

PURPOSE

To seek Council's endorsement to call tenders for the enhancement of Shark Cage Beach – Stage 1 as identified in the Dampier Town Site and Foreshore Enhancement Plan and to endorse the scope of works and selection criteria.

BACKGROUND

At the Ordinary Meeting held 16 March 2015, Council resolved, in part to endorse Shark Cage Node Enhancement works for the Dampier Foreshore - Stage 1 Works as the first priority from the Dampier Town Site and Foreshore Enhancement Plan.

The design has now been prepared (Refer to Attachment) and include the following items consistent with the scope of works previously presented to Council including:

- a) Widen footpath along the Esplanade adjacent to Shark Cage Beach to approximately 2.5 metres;
- b) Foreshore tree planting to enhance usability and presentation of the Shark Cage Beach area;
- c) Beach access points including stairs or ramps as appropriate, considering universal access capacity;
- d) Upgrade existing beach shade and picnic shelters into planned locations to facilitate meeting points, maintenance and management;
- e) Stabilisation and reinforcement to drainage outlets onto foreshore;
- f) New barbecue and picnic area including shade structures and palm trees to enhance usability and presentation of the foreshore; and
- g) Visual improvements to existing beachside ablutions combined with upgrades to drink fountain and beach shower.

The detailed design drawing and specifications are being finalised by Cardno WA Pty Ltd so Officers now seek Council approval to endorse the scope of works and to proceed to tender.

LEVEL OF SIGNIFICANCE

In accordance with Council Policy CE-8 Significant Decision Making Policy, this matter is considered to be of low significance in terms of economic issues.

COUNCILLOR/OFFICER CONSULTATION

A number of City Officers have provided input into the Dampier Town Site and Foreshore Enhancement Plan and the process for prioritising and implementing priority works for the foreshore areas. Council has previously been presented with updates on the design at Council Briefing Sessions.

COMMUNITY CONSULTATION

A community workshop was held on 11 November 2014 as part of preparation of the Dampier Town Site and Foreshore Enhancement Plan. Once endorsed, Officers will be communicating regular updates to the Dampier and wider community on the design and status of the project.

STATUTORY IMPLICATIONS

Tenders for the works are proposed to be called in accordance with Section 3.57 of the *Local Government Act 1995*. The form of contract related to the tender is proposed to be in accordance with AS 4000—1997 General Conditions of Contract.

POLICY IMPLICATIONS

Council Policy CE13 – Tender Evaluation is applicable.

The proposed evaluation criteria includes:

Criteria	Weighting
Relevant Experience	15%
Capacity to Deliver	15%
Demonstrated Understanding	10%
Price	60%

FINANCIAL IMPLICATIONS

Council has allocated \$3.9m to the Dampier Foreshore Works in its LTFP with \$2m allocated in 2015/16.

The initial cost estimates provide \$1.9m to deliver the proposed works, with a project budget of \$2m (\$796,895 Rio Tinto funding and \$1,203,105 Council funding) for these works. This has been included in the 2015/16 Budget.

STRATEGIC IMPLICATIONS

This item is relevant to the Council's approved Strategic Community Plan 2012-2022 and Corporate Business Plan 2012-2016. In particular the Operational Plan 2015-2016 provided for this activity:

Our Program:	1.a.2.4	Maintain City infrastructure necessary to meet the community needs
Our Services:	1.a.2.4.6	Maintain and renew other community infrastructure (i.e. beaches, boat ramps, jetties)

RISK MANAGEMENT CONSIDERATIONS

A detailed project risk management plan will be prepared with the preferred contractor to address risks associated with the works post contractor appointment.

IMPACT ON CAPACITY

There is no impact on capacity or resourcing to carry out the Officer's recommendation.

RELEVANT PRECEDENTS

Council has previously endorsed the proposed first package of works at its meeting held on 16 March 2015.

VOTING REQUIREMENTS

Simple Majority.

OPTIONS:

Option 1 As per Officer's recommendation.

Option 2

That Council by SIMPLE Majority pursuant to Section 3.57 of the *Local Government Act 1995* RESOLVES to ENDORSE the calling of Tenders for the implementation of works at Shark Cage Beach Stage 1 with an amended scope of works including the following:

a)	
b)	

CONCLUSION

Council has in the past supported the recommendations of the Dampier Town Site and Foreshore Enhancement Plan and identified Shark Cage Beach to be the first priority of works. By implementing the scope of works the amenity of the facilities at Shark Cage Beach will be improved and community enjoyment enhanced.

Council is now required to consider the scope of works, along with the tender evaluation selection criteria, in order to progress the calling of tenders.

OFFICER'S RECOMMENDATION

That Council by SIMPLE Majority pursuant to Section 3.57 of the *Local Government Act 1995* RESOLVES to:

- 1. ENDORSE the calling of Tenders for the implementation of works at Shark Cage Beach Stage 1 including:
 - a) Widen footpath along the Esplanade adjacent to Shark Cage Beach to approximately 2.5 metres;
 - b) Foreshore tree planting to enhance usability and presentation of the Shark Cage Beach area;
 - c) Beach access points including stairs or ramps as appropriate, considering universal access capacity;
 - d) Upgrade existing beach shade and picnic shelters into planned locations to facilitate meeting points, maintenance and management;
 - e) Stabilisation and reinforcement to drainage outlets onto foreshore;
 - f) New barbecue and picnic area including shade structures and palm trees to enhance usability and presentation of the foreshore; and
 - g) Visual improvements to existing beachside ablutions combined with upgrades to drink fountain and beach shower.
- 2. ENDORSE the Tender Selection Evaluation Criteria as follows:

Criteria	Weighting
Relevant Experience	15%
Capacity to Deliver	15%
Demonstrated Understanding	10%
Price	60%

14 ITEMS FOR INFORMATION ONLY

Responsible Officer: Chief Executive Officer

Reporting Author: Minute Secretary

Disclosure of Interest: Nil

PURPOSE

To advise Council of the information items for October 2015.

VOTING REQUIREMENTS Simple Majority.

OFFICER'S RECOMMENDATION

That Council note the following information items:

- 13.1 Register of Documents Stamped with the City's Common Seal
- 13.2 Non-Statutory Donations
- 13.3 Record of Tenders Awarded by the CEO under Delegation 13
- 13.4 Building Statistics
- 13.5 Planning Decisions Issued
- 13.6 Environmental Health Statistics
- 13.7 Ranger Statistics
- 13.8 Economic Development update
- 13.9 Waste Services Data
- 13.10 Community Services update
- 13.11 Roebourne Community Kitchen Update

14.1 REGISTER OF DOCUMENTS STAMPED WITH THE CITY OF KARRATHA COMMON SEAL

Responsible Officer:	Chief Executive Officer
Reporting Author:	EA to CEO & Mayor

Disclosure of Interest: Nil

PURPOSE

To advise Council of documents, as listed below, that have been stamped with the Common Seal of the City of Karratha since the last Council Meeting.

DATE	DOCUMENT
09/09/2015	Lease of part of the Karratha Airport Terminal between the City of Karratha (Lessor) and Qantas Airways (Lessee)
14/09/2015	Lease of Crown Land Lot 7031 on Deposited Plan 403225 between the City of Karratha (Lessor) and Welcome Lotteries House Incorporated (Lessee)

14.2 NON STATUTORY DONATIONS FOR PERIOD ENDING 30 SEPTEMBER 2015

File No:	OCT15
Responsible Officer:	Director Corporate Services
Author Name:	Assistant Management Accountant
Date of Report:	8 October 2015
Disclosure of Interest:	Nil

To provide Council with a summary of Non Statutory Donations made during the specified period. The original budget amounts for 2015/16 were adopted in Council Res No. 153229 Municipal Fund Budget 2015/16.

City of Karratha	Orig	inal Budget	Act	tual YTD	Remaining		
Non Statutory Donations	\$			\$		\$	
For the Period Ending 30 September 2015							
Contribution - Dampier Community Assoc	\$	100,000	\$	-	\$	100,000	
Contribution - Pt Samson Community Assoc	\$	100,000	\$	-	\$	100,000	
Contribution - Roebourne Advisory Group	\$	100,000	\$	12,500	\$	87,500	
Contribution - Wickham Community Assoc	\$	100,000	\$	20,000	\$	80,000	
Contribution - Karratha Community Assoc	\$	100,000	\$	-	\$	100,000	
Ex Gratia Contribution - Dampier Community Assoc	\$	100,000	\$	-	\$	100,000	
Ex Gratia Contribution - Wickham Community Assoc	\$	102,500	\$	-	\$	102,500	
Ex Gratia Contribution - Roebourne Advisory Group	\$	51,250	\$	-	\$	51,250	
Ex Gratia Contribution - Pt Samson Community Assoc	\$	51,250	\$	-	\$	51,250	
St Johns Ambulance (Roebourne)	\$	-	\$	867	-\$	867	
School Awards	\$	1,425	\$	-	\$	1,425	
Walkington Awards	\$	5,500	\$	-	\$	5,500	
Sundry Donations To Community Groups	\$	250,000	\$	-	\$	250,000	
Hampton Harbour - Guy Fawkes Celebration	\$	-	\$	-	\$	-	
Fee Waiver	\$	20,000	\$	5,260	\$	14,740	
St Johns Ambulance (Wickham)	\$	-	\$	271	-\$	271	
	\$	1,081,925	\$	38,899	\$	1,043,026	

CONCLUSION

In accordance with Council Policy CS19 - Annual Community Association Grant Schemes, unspent ex-gratia and Community Association Development Scheme (ACAD) funding will be transferred to the Community Development Reserve. The funds will be held in Reserve for a period of not more than 2 years following the year of allocation. At this time unspent funding is incorporated into the City of Karratha Annual Community Grant for the purposes of being distributed in accordance with Council Policy CS6 - Community Grants & Contributions Scheme.

14.3 RECORD OF TENDERS AWARDED BY THE CHIEF EXECUTIVE OFFICER UNDER DELEGATION 13

File No:	CM.112
Responsible Officer:	Director Corporate Services
Reporting Author:	DAO Corporate Services
Date of Report:	12 October 2015
Disclosure of Interest:	Nil
Attachment(s)	Nil

PURPOSE

To advise Councillors of Tenders that have been awarded by the Chief Executive Officer since the last Ordinary Council Meeting.

BACKGROUND

Under Delegation 13 'Awarding Tenders', the Chief Executive Officer is able to award a Tender where the consideration does not exceed \$300,000.00 (excluding GST) and there is an approved budget. Policy CE-13 'Tender Evaluation Criteria' requires that on each occasion where Delegation 13 is used a report is to be provided to Council at the next ordinary Council meeting that provides the information as detailed below:

Tender No:	25-14/15	\$267,584 (ex GST).				
Tender Title:	Litter Collection Services - Roebourne					
State-wide Advertising Commenced:	Friday 5 June 2015	Wednesday 8 July 2015				
Scope of Works:	The contract works comprise the provision of litter collection services for ca parks, streets, pathways and nominated reserves within the township Roebourne.					
	Price		45%			
Selection Criteria:	Relevant Experience	25%				
Selection Criteria:	Capacity to deliver	20%				
	Methodology	10%				
Submissions Received:	Environmental Industries					
Tender Awarded to:	Ngarluma Yindjibarndi Foundation Ltd					
Contract Value:	\$227,520	5 October 2015				
Contract Term:	2 Years	1 + 1 years				
Note:		•				

Note:

At the Ordinary Council Meeting held on 17 August 2015, Council via Resolution 153224 resolved to:

1. REJECT all Tenders on the grounds of not having provided an acceptable Tender that offer preferred value options to deliver services for Council; and

2. AUTHORISE the Chief Executive Officer to NEGOTIATE with the market to establish a contract within Council's budget.

Following the negotiations with Ngarluma Yindjibarndi Foundation Ltd and the Ngarliyarndu Bindirri Aboriginal Corporation, the CEO has endorsed the recommendation to award the tender to Ngarluma Yindjibarndi Foundation Ltd on the basis that their revised price submission provided the best value option for Council.

14.4 MONTHLY BUILDING STATISTICS

File No:	GR.27
Responsible Executive Officer:	Director Development Services
Reporting Author:	Manager Regulatory Services
Date of Report:	2 October 2015
Disclosure of Interest:	Nil
Attachment(s)	Nil

PURPOSE

To provide Council with the Building Statistics for the period specified.

Ordinary Counci	Meeting – Agenda
-----------------	------------------

Building Statistics 2015													
CATEGORY	JAN	FEB	MAR	APR	MAY	JUN	JUL	AUG	SEP	OCT	NOV	DEC	YTD
Building Permits													
Dwellings	0	0	4	0	0	5	5	0	0				14
Alterations and Additions	1		1	0	13	3	2	2	0				23
Swimming Pools and Spas	3		8	1	7	0	0	2	1				27
Outbuildings (inc signs and shade)	19		26	24	8	23	15	14	17				163
Group Development	0		0		0	0	0	0	0				0
Number sole occpcy units/grp development	0	-	0	-	0	0	0	0	0				0
Commercial	4		8	1	2	1	2	1	0				26
Monthly total	27		47	26	30	32	24	19	18	0	0	0	253
Building Approval Certificates & Demolition C						02							200
Demolition Permits	0	6	4	2	1	5	7	1	0				26
BAC's	0		3		0	0		0	1				7
BAC Strata	0		0		0	0	0	0	0				, 0
Monthly Total	0	-	7	-	1	5			1	0	0	0	33
-	0	/	1	4	1	5	/	1	1	0	0	0	0
Occupancy Permits	5	8	3	9	3	1	3	3	0				35
Occupancy Permits	5				3		3	0	-				
OP Strata	-		0	-	-	0	1	4	0				1
OP Unauthorised	0		0	-	0	0			2				0
Monthly total	5	-	3	9	3	1	4	7	2	0	0	0	42
Total \$'000 Construction Value	40,909	32,572	7,151	589	1,668	6,282	6,117	5,913	286				101,487
Applications Processed for Other Councils													YTD
Shire Of Ashbutron	12	13	8	11	9	21	16	25	16				131
Shire of Wyndham (East Kimberley)	N/A	N/A	5	5	1	1	1	2	0				15
Port Hedland								1	2				
Monthly Totals	12	13	13	16	10	22	17	27	16	0	0	0	146
Building Statistics 2014													
CATEGORY	JAN	FEB	MAR	APR	MAY	JUN	JUL	AUG	SEP	ОСТ	NOV	DEC	YTD
Building Permits													
Dwellings	24	4	17	2	4	0	3	2	2	0	1	1	60
Alterations and Additions	0	3	3	1	1	2	1	0	3	1	2	2	19
Swimming Pools and Spas	7	5	3	4	4	2	4	2	3	7	7	7	55
Outbuildings (inc signs and shade)	18	21	31	34	26	25	24	21	28	12	17	30	287
Group Development	0		5	0	0	0	0	1	1	1	1	0	9
Number sole occpcy units/grp development	0		0		0	0	0	0	0	0	0	0	0
Commercial	2		2		0	6			4	3	6	6	45
Monthly total	51		61	43	35	35	34	34	41	24	34	46	475
Building Approval Certificates & Demolition C		0.1											
Demolition Permits	5	4	1	0	2	0	1	1	2	0	1	1	18
Dwellings	0		0	-	0	0	0	0	1	0	. 1	0	2
Alterations and Additions	0		0		0	0	1	0	0	0	0	0	1
Swimming Pools and Spas	0		1	0	0	0	0	0	0	0	0	1	2
Outbuildings	8		2	-	2	6	0	3	4	3	0	1	33
	0		2		2	0		0	4	0	1	0	33
Group Development	-		-	-	-	0		0	-	0		-	1
Number sole occpcy units/grp development	0		0		0	-		-	0	-	0	0	
Commercial	0	0	0	-	0	0	1	0	0	0	0	0	0
Occupancy Permit				4	2	4	5	2	8	5		1	32
Monthly total	13		4	6	6	10	8	6	15	8	4	4	90
Total \$'000 Construction Value	16,691	14,909	25,481	2,706	4,989	35,351	56,436	25,345	16,301	1,906	8,770	1,431	210,316

14.5 PLANNING DECISIONS ISSUED 01 SEPTEMBER TO 30 SEPTEMBER 2015

File No:	TA/1/1
Responsible Officer:	Director Development Services
Author Name:	Planning Administration Officer
Disclosure of Interest:	Nil

PURPOSE

To advise Council of the following planning decisions issued for the above period.

	STATUS OF CURRENT PLANNING DECISIONS ISSUED									
APP DECISION		OWNER	APPLICANT	ADDRESS	APP TYPE	DEVELOPMENT				
DA15011	APPROVED DELEGATE	SALTWATER WA PTY LTD	PINDARI WA	LOT 205 PT-SAMSON ROEBOURNE ROAD POINT SAMSON	DEV	SEACONTAINER				
DA15109	APPROVED DELEGATE	CITY OF KARRATHA	VISIONSTREAM AUSTRALIA PTY LTD	LOT 262 DAMPIER ROAD BAYNTON	DEV	UTILITY INSTALLATION - TELECOMMUNICATIONS				
DA15141	APPROVED DELEGATE	DAVID MANFRED BAESSLER	DAVID MANFRED BAESSLER	LOT 401 (5) HAMPTON STREET ROEBOURNE	DEV	SEACONTAINER				
DA15144	APPROVED DELEGATE	TRACEY JOAN EVANS	HURLEY ARCHITECTURE & PLANNING	LOT SL2 (12B) SHADWICK DRIVE MILLARS WELL	DEV	ADDITIONS/MODIFICATIONS				
DA15158	APPROVED DELEGATE	WOODSIDE ENERGY LTD	SUSAN VEASEY	LOT 4182 (41) LESLIE LOOP BAYNTON	DEV	OUTBUILDING				
DA15159	APPROVED DELEGATE	WOODSIDE ENERGY LTD	SULING CHEN	LOT 3357 (22) BROOKS WAY NICKOL	DEV	HOME OCCUPATION - PHYSIO				
DA15160	APPROVED DELEGATE	DEPARTMENT OF FIRE & EMERGENCY SERVICES	TRASAN CONTRACTING	LOT 357 WICKHAM DRIVE WICKHAM	DEV	PATIO EXTENTSION				
DA15162	APPROVED DELEGATE	STATE OF WA	WEERIANNA STREET MEDIA	10 KUDJUNA WAY ROEBOURNE	DEV	SHADE STRUCTURE				
DA15173	APPROVED DELEGATE	NORTHWEST PROPERTY PROJECTS PTY LTD	SMC BUILDING PTY LTD	LOT 206 SEABROOK CRESCENT KIE	DEV	LIGHT INDUSTRY USE AND CARETAKERS				

2015	JAN	FEB	MAR	APR	MAY	JUN	JUL	AUG	SEP	OCT	NOV	DEC	YTD
CATEGORIES													
Development	15	14	17	14	14	17	12	11	9				123
R-Codes	2	5	4	4	2	5	2	5	3				32
Strata/Subdivision		1	2	1	0	0	3	0	2				9
Lands	2	5	14	6	11	10	16	2	6				72
Enforcement	1	1	0	0	4	0	1	0	0				7
Scheme Amendments	0	0	1	1	0	0	1	0	0				3
Monthly total	20	26	38	26	31	32	35	18	20	0	0	0	246
Processing Timeframe - Days													
Development Applications	27	33	40	44	30	26	31	36	38				305
2014	JAN	FEB	MAR	APR	MAY	JUN	JUL	AUG	SEP	ОСТ	NOV	DEC	YTD
CATEGORIES													
Development	9	6	9	6	8	11	8	7	9	18	32	28	151
R-Codes	4	4	4	4	2	5	2	4	6	5	2	2	44
Strata/Subdivision	1	0	0	0	1	1	1	2	1	0	0	0	7
Lands	2	0	2	2	6	5	3	10	11	8	6	3	58
Enforcement	1	1	1	1	0	0	0	0	0	0	0	0	4
Scheme Amendments	0	0	1	2	2	0	0	0	0	0	0	0	5
Monthly total	17	11	17	15	19	22	14	23	27	31	40	33	269
Processing Timeframe - Days													
Development Applications	0	41	12	18	11	16	18	28	35	22	20	24	245
APPLICATION FEES	JAN	FEB	MAR	APR	MAY	JUN	JUL	AUG	SEP	ОСТ	NOV	DEC	YTD
2015	\$3,942	\$7,455	\$5,937	\$6,397	\$7,814	\$4,827	\$3,943	\$7,048	\$1,884				\$49,247
2014	\$8,547	\$8,397	\$2,575	\$5,718	\$4,388	\$7,270	\$34,992	\$12,147	\$16,310	\$9,389	\$5,348	\$19,730	\$134,811

PLANNING SERVICES ACTIVITY REPORT



Page 96

14.6 MONTHLY ENVIRONMENTAL HEALTH STATISTICS

File No:	LE.288
Responsible Executive Officer:	Director Development Services
Reporting Author:	Manager Regulatory Services
Date of Report:	1 October 2015
Disclosure of Interest:	Nil
Attachment(s)	Nil

PURPOSE

To provide Annual Environmental Health Statistics for the Council's information.

Environmental Health Statistics	<u>2015</u>													E	nvironme	ntal Hea	alth St	atistics		<u>2014</u>					
CATEGORY	JAN	FEB	MAR	APR	MAY	JUN	JUL	AUG	SEP	ост	NOV	DEC	YTD	2014 - YTD 🔍	JAN FEB	MAR	APR	MAY	JUN	JUL	AUG	SEP	OCT	NOV	DEC
Inspections/reinspections/audits														Inspections/	reinspect	ons/aud	dits								
Food premises inspection/reinspection	20	17	18	13	16	14	7	6	14				125	136	11 1	1 37	14	4	28	17	4	19	14	36	23
Lodging house inspection	0	0	1	6	2	11	6	1	8				35	41	0) 1	17	2	8	3	0	3	5	1	0
Camping/caravan park inspection	0	0	0	0	0	1	0	0	9				10	7	0	0 0	3	1	0	4	0	0	0	0	0
Public building inspection	0	2	4	14	8	9	4	1	13				55	0	0	0 3	27	1	36	6	0	9	1	1	1
Swimming pool inspection	2	0	0	0	0	0	0	0	0				2	28	1	0 C	0	0	0	0	0	0	0	2	18
Hairdressers inspection	0	2	2	1	3	3	0	2	0				13	3	5	0 2	1	0	1	1	0	0	5	1	0
Beauty therapy/skin penetration inspection	0	1	2	1	5	1	0	3	0				13	9	3	1 8	0	0	2	0	0	0	3	3	1
Septic tank inspections	0	0	0	0	0	0	0	0	0				0	0	0	0 1	0	0	0	0	0	0	0	0	0
Closed premises	3	5	2	4	1	0	2	2	1				20	23	8	1 5	2	0	7	5	1	3	4	5	1
Monthly total	25	27	29	39	35	39	19	15	45	0	0	0	273	247	28 1	3 57	64	8	82	36	5	34	32	49	44
Health nuisances/complaints investigated														Health nuisa	ances/con	plaints	invest	tigated							
Air Pollution	0	1	0	0	0	1	1	1	0				4	11	0	0 1	0	1	0	0	3	0	0	0	0
Building & Accommodation	2	4	0	2	2	0	5	0	0				15	26	1	1 5	0	2	1	3	0	0	1	3	1
Effluent & Water Pollution	0	1	0	0	0	2	3	0	0				6	0		3 1	0	0	1	1	0	0	0	1	1
Food Safety	0	1	0	0	0	0	1	1	5				8	44	0	2 0	0	0	2	2	1	2	6	0	0
Noise Pollution	0	1	1	1	3	0	5	3	2				16	37	1	3 0	1	0	5	5	3	0	0	0	0
Nuisance	0	10	2	1	0	0	1	1	1				16	28	3	7 0	3	0	2	0	1	0	0	1	1
Pest Control	0	3	0	0	3	2	0	0	1				9	34	2	4 0	0	0	1	0	0	1	2	0	0
Refuse & Litter	0	0	1	0	0	0	1	2	0				4	10	1	1 0	0	0	1	0	0	0	2	0	0
Skin Penetration	0	3	0	0	0	0	1	1	1				6	2	1	1 0	0	0	1	1	0	0	0	0	0
Stallholders & Traders	0	1	0	0	0	0	0	0	0				1	6	0	2 0	0	0	0	0	0	1	0	1	0
Other	0	0	0	0	0	0	0	0	0				0	66	0	0 0	0	0	0	0	0	0	1	0	0
Monthly total	2	25	4	4	8	5	18	9	10	0	0	0	85	264	11 2	4 7	4	3	14	12	8	4	12	6	3
Notifiable infectious diseases														Notifiable in	fectious	liseases	5								
Ross River Virus (RRV)	6	5	1	0	2	3	2	3	0				22	4	0	2 13	2	3	4	4	1	4	2	4	1
Barmah Forest Virus (BHV)	1	0	0	0	0	0	0	0	0				1	12	0	0 0	0	0	0	1	0	0	0	0	1
Salmonellosis	3	3	1	3	4	0	2	2	1				19	4	2	2 2	3	1	1	4	0	2	0	1	0
Campylobacteriosis	5	4	4	3	1	2	2	1	3				25	1	3	1 3	0	1	0	1	0	1	2	0	1
Cryptosporidiosis	2	4	19	4	2	0	0	0	0				31	3	0	0 1	0	0	0	0	0	0	0	0	1
Other	1	1	1	0	0	0	1	1	0				5	0	0	0 0	0	0	0	0	0	0	0	0	1
Monthly total	18	17	26	10	9	5	7	7	4	0	0	0	103	24	5	3 19	5	5	5	10	1	7	4	5	5
Other health														Other health	ו										
Assess development applications	0	0	0	2	4	9	5	3	8				31	61	3	9 2	3	1	1	2	3	3	12	7	0
Assess building applications	0	0	0	0	0	0	0	0	0				0	3	0	0 0	0	0	0	0	0	0	8	0	0
Respond to swimming pool positive detections	6	14	17	3	2	1	3	1					47	9	3	3 8	1	1	0	4	0	5	4	1	2
Healthy dog day	0	1	0	0	1	0	0	1	0				3	4	0	1 0	0	1	0	0	1	0	0	1	0
Chicken bleeding	2	2	2	2	2	2	2	2	2				18	24	2	2 2	3	2	2	2	2	2	2	2	2
Monthly total	8	17	19	7	9	12	10	7	10	0	0	0	99	101	8 1	5 12	7	5	3	8	6	10	26	11	4

14.7 MONTHLY RANGER STATISTICS

File No:	LE.245
Responsible Officer:	Director Development Services
Author Name:	Manager Regulatory Services
Disclosure of Interest:	Nil

PURPOSE

To advise Council of Ranger matters / statistics update since the last Council Meeting as follows:

	Central Zone (B/PC/MW/KIE)	West Zone (N/NW/B/BW/GRIE/D)	East Zone (R/W/PS/C)	Total
Activities on City Properties	0	0	0	0
Abandoned vehicles	4	5	2	11
Animal (dogs/other)	43	37	33	113
Cats	13	8	10	31
Camping	11	30	0	41
Cyclone	0	0	1	1
Fire	2	2	3	7
Litter	14	6	7	27
Parking	69	21	5	95
Off Road Vehicles	4	3	4	11
Total Action requests	160	112	65	337

There were no "Three Dog Applications" received during the previous month.

For this month there was 62 calls forwarded from our after-hours call centre. Forty (40) of those calls required an immediate after hour response.

Some Emergency Management Statistics are also included in this agenda report.

Inspections/reinspections/audits														Inspections/	reinsp	pectio	ns/au	udits									
Activities on City Properties	4	0	3	0	1	2	6	8	8				32	34	0	0	0	0	2	1	0	0	0	1	7	23	
Abandoned vehicles	13	46	20	11	35	20	38	47	44				274	344	25	56	14	26	15	22	35	20	35	57	19	20	
Animal (dogs/etc)	97	101	147	113	99	123	86	120	100				986	950	62	53	50	53	48	73	71	94	110	124	130	82	
Cats	13	16	35	31	30	22	20	22	28				217	263	30	22	22	20	19	23	21	19	24	30	18	15	
Camping	28	16	44	41	22	30	48	48	13				290	81	0	1	7	4	2	1	3	4	15	13	11	20	
Cyclone	2	6	3	1	0	1	0	0	79				92	258	3	0	0	1	0	0	0	0	57	166	13	18	
Fire	5	6	3	7	11	8	9	4	50				103	146	1	0	0	0	1	3	2	1	61	70	2	5	
Litter	27	47	135	27	41	18	37	25	43				400	220	10	15	31	13	8	11	13	8	34	30	28	19	
Parking	79	72	231	95	106	84	142	84	105				998	436	21	16	9	18	22	38	16	3	47	74	105	67	
Off Road Vehicles	30	30	40	11	34	0	16	13	17				191	59	0	2	2	1	1	1	3	3	8	15	12	11	
Monthly total	298	340	661	337	379	308	402	371	487	0	0	0	3583	2791	152	165	135	136	118	173	164	152	391	580	345	280	
Infringements Issued														Infringemen	ts Issu	led											
Bushfire	0	0	4	0	0	1	2	0	1				8	8	3	1	0	0	0	1	0	0	1	1	1	0	
Activities on City Properties	0	0	0	0	0	0	0	0	0				0	1	0	0	0	0	0	1	0	0	0	0	0	0	
Animal Environment & Nuisance	0	1	24	1	8	7	0	0	1				42	0	0	0	0	0	0	0	0	0	0	0	0	0	
Animal (dogs/cats/etc)	6	13	15	34	38	45	20	11	10				192	115	3	0	3	6	1	18	7	4	12	22	16	23	
Camping	0	0	1	0	0	0	0	2	0				3	14	0	1	1	2	0	4	0	2	4	0	0	0	
Litter	2	3	4	0	0	1	0	0	2				12	27	3	0	2	8	4	1	2	1	4	1	1	0	
Parking	9	14	86	19	77	56	65	33	38				397	180	18	30	7	12	48	12	3	2	8	10	14	16	
Monthly total	17	31	134	54	123	110	87	46	52	0	0	0	654	345	27	32	13	28	53	37	12	9	29	34	32	39	
Infringements														Infringemen	ts												
Infringements Paid							18	5	7				30														
Value of Infringements Paid							2390	800	5254				8444														
Infringements withdrawn							5	3	1				9														
Infringements sent to FER							0	0					0														
Impounded Dogs														Impounded	Dogs												
Central	5	9	6	11	8	12	10	9	7				77	188	16	13	9	12	15	19	15	15	23	18	16	17	
East	0	14	7	8	21	18	2	3	7				80	103	10	4	7	6	4	28	7	8	7	11	10	1	
West	15	8	2	8	16	20	8	6	8				91	146	12	11	9	13	10	17	10	17	14	5	16	12	
Monthly total	20	31	15	27	45	50	20	18	22	0	0	0	248	437	38	28	25	31	29	64	32	40	44	34	42	30	
Released to Owner	10	14	5	18	17	27	15	10	9				125	196	13	14	12	16	10	27	21	14	15	19	16	19	
Rehomed to SAFE	1	6	2	4	15	5	4	0	5				42	118	14	10	7	7	4	13	9	10	14	12	15	3	
Euthanised by Ranger	5	8	0	5	0	17	1	3	6				45	83	10	2	5	6	7	24	1	3	13	0	6	6	
Euthanised by Vet	3	1	0	0	9	0	0	0	0				13	8	1	2	1	0	2	0	1	0	1	0	0	0	
Monthly total	19	29	7	27	41	49	20	13	20	0	0	0	225	405	38	28	25	29	23	64	32	27	43	31	37	28	
Impounded Cats														Impounded	Cats												
Central	10	2	2	6	12	7	3	4	2				48	98	2	17	7	9	10	8	7	12	3	15	5	3	
East	2	0	1	5	1	3	0	2	7				21	138	16	3	19	5	18	26	6	4	2	20	7	12	
West	2	0	3	4	2	3	4	5	4				27	45	5	5	0	7	1	8	3	1	3	4	2	6	
Monthly total	14	2	6	15	15	13	7	11	13	0	0	0	96	281	23	25	26	21	29	42	16	17	8	39	14	21	
Released to Owner	1	0	0	0	0	0	1	0	3				5	9	0	3	0	1	0	0	1	0	1	1	2	0	
Rehomed to SAFE	7	2	2	4	0	1	2	5	7				30	75	4	3	11	10	9	4	10	5	5	6	0	8	
Euthanised by Vet	6	0	2	11	12	5	3	4	3				46	113	6	16	13	10	10	6	5	8	2	13	12	12	
Euthanised by Ranger	0	0	0	0	0	7	1	2	0				10	72	13	3	2	0	0	32	0	3	0	19	0	0	
Monthly total	14	2	4	15	12	13	7	11	13	0	0	0	91	269	23	25	26	21	19	42	16	16	8	39	14	20	
																					-						

YTD

JAN FEB MAR APR MAY JUN JUL AUG SEP OCT NOV DEC

Ordinary Council Meeting - Agenda

Rangers Statistics 2015

Inspections/reinspections/audits

CATEGORY

26 October 2015

Ranger Statistics 2014

Inspections/reinspections/audits

2014 TOTAL JAN FEB MAR APR MAY JUN JUL AUG SEP OCT NOV DEC

Page 100

14.8 ECONOMIC DEVELOPMENT UPDATE

ED.1
Director Development Services
Economic Development Advisor
12 October 2015
Nil
Nil

PURPOSE

To inform Council of economic development activities for the month of September 2015.

BACKGROUND

Council's Strategic Theme Two: Our Economy has as its goal a well-managed and diversified economy to maximise the benefits of growth in the region. The City's response is a range of economic initiatives, projects and partnerships.

REPORT

1. Economic and Demographic information provision

A key component of the City's Economic Development Strategy is the provision of project briefings, facilitated commentary for VIP/investor tours, economic data provision and collaboration with key stakeholders: For the month of September, the Economic Development Advisor has attended:

- KDCCI and Business Centre Pilbara Board Meetings
- Karratha Business Incubator Subcommittee Meeting
- Tourism Advisory Group Meeting
- Tourism Venture Feasibility field visit with AEC Group lead consultants
- Webinar eQuotes Marketplace with WALGA
- Searipple Precinct RFQ Evaluation Panel
- Chinese Consul Civic Event
- 2015 Business Excellence Awards
- Chevron SIMP evaluation meeting for Gorgon/Wheatstone Projects
- Port of Dampier Community Consultation Meeting
- Pilbara Ports Sundowner
- KDCCI function with Deputy PM

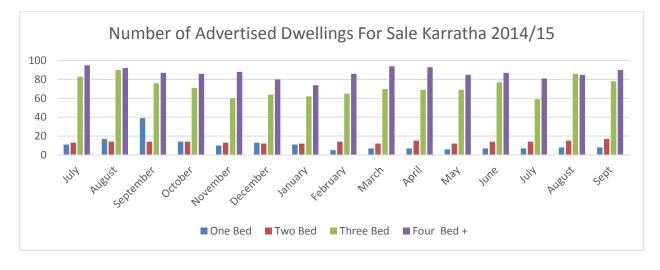
2. Coming Business Events and Workshops

Date	Time	Event	Location	Contact
21 Oct	5:30 pm	Customer Service B2B	Cherratta Lodge	Assistance @businesscentre.org.au 9144 4688
21 Oct	5:30 pm	Business After Hours	Pam Buchanan FC	admin@kdcci.asn.au 9144 1999
22 Oct	8:30 am – 11:30 am	Customer Service Training	Cherratta Lodge	Assistance @businesscentre.org.au 9144 4688

			August					
Location	No.	Min \$	Max \$	Avg \$	No.	Min \$	Max \$	Avg \$
Karratha								
One Bed	8	\$150,000	\$545,000	\$347,500	8	\$140,000	\$545,000	\$342,500
Two Bed	15	\$120,000	\$455,000	\$287,500	17	\$120,000	\$500,000	\$310,000
Three Bed	86	\$259,000	\$738,000	\$498,500	78	\$249,000	\$738,000	\$493,500
Four Bed +	85	\$310,000	\$935,000	\$622,500	90	\$310,000	\$935,000	\$622,500
Total	194				193			
Dampier								
Two Bed	2	\$385,000	\$550,000	\$468,000	2	\$385,000	\$550,000	\$468,000
Three Bed	18	\$435,000	\$750,000	\$592,500	16	\$390,000	\$750,000	\$570,000
Four Bed +	0	n/a	n/a	n/a				
Total	20				18			
Wickham								
Three Bed	2	\$325,000	\$390,000	\$357,500	2	\$325,000	\$325,000	\$325,000
Four Bed	1	\$450,000	\$450,000	\$450,000	1	\$350,000	\$350,000	\$350,000
Total	3				3			
Pt Samson								
Three Bed	0				1	EOI	EOI	EOI
Four Bed +	3	\$700,000	\$700,000	\$700,000	3	\$700,000	\$700,000	\$700,000
Total	3				4			
Roebourne								
Two bed	1	\$290,000	\$290,000	\$290,000	1	\$290,000	\$290,000	\$290,000
Three Bed	1	EOI	EOI	EOI	1	\$270,000	\$270,000	\$270,000
Total	2				2			
City Total	222				220			

Karratha and Districts - Housing and Land Development April Update Residential Homes and Apartments Advertised For Sale

(Courtesy of Realestate.com.au)





3.1.1 Dwelling Asking Sale Price Index for 6714 Postcode for Oct 2 2015

	<i>, .</i>			
Housing	Asking	Change on	12 month %	3 year % change
type	price	previous week	change	
All houses	\$479,900	0.1	-22.5%	-41.9%
3 br houses	\$439,400	0	-14.2%	-41.4%
All units	\$298,400	0	-28.6%	-49.8%
2 br units	\$302,300	-3.3%	-13.6%	-53.6%
			(Courtesy	of SQM research.com.au)

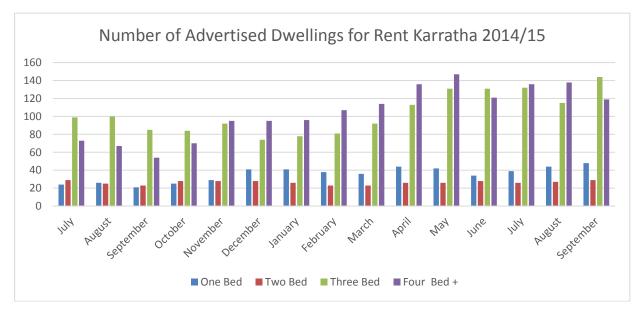
3.1.2 Recent House Sales (As at September 28, 2015)

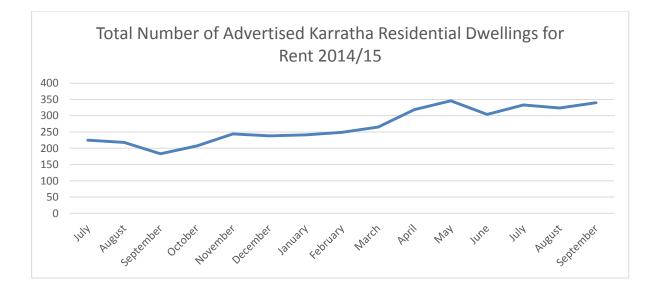
Baynton	Nickol	Millars Well	Pegs Creek	Bulgarra	Dampier					
April 2015 (1	0 total)									
6	1	1	0	2	0					
May 2015 (9	total)	-		·	·					
3	0	1	0	3	2					
June 2015 (17 total)										
6	2	1	2	4	2					
July 2015 (17	7 total)									
4	1	5	1	5	1					
August 2015 (9 total)										
1	1	2	0	3	2					
September 2	015 (5 total)									
3	0	0	0	2	0					
Median Price	e (August)									
\$579,000	\$417,500	\$390,000	\$430,000	\$407,000	\$610,000					
Median Price	e (September)									
\$575,000	\$425,000	\$390,000	\$410,000	\$410,000	\$					
Annual Grow	/th									
Baynton	Nickol	Millars Well	Pegs Creek	Bulgarra	Dampier					
-27.3%	-34.6%	-27.1%	-29.9%	-32.8%	-20.5%					
		-	•		Source: REIW					

3.1.3 Dwellings for Sale Commentary

Averaging 13 property sales per month for last six months. August/September settlements still coming through and will be better reflected in next month's report. Otherwise little change in availability of properties listed for sale.

Karratha		Au	gust 201	5	September					
	No	Min \$	Max \$	Avg \$	No	Min \$	Max \$	Avg \$		
One Bed	44	\$190	\$950	\$570	48	\$190	\$1000	\$580		
Two Bed	27	\$260	\$1200	\$730	29	\$290	\$1200	\$745		
Three Bed	115	\$300	\$1400	\$850	144	\$280	\$1150	\$715		
Four Bed +	138	\$380	\$1350	\$865	119	\$320	\$1200	\$760		
Karratha Total	324				340					





Housing type	Weekly Rents	3 year %
	September	change
All houses	\$850	-43.4%
3 br houses	\$758	-41.7%
All units	\$550	-49.8%
2 br units	\$572	-51.6%

3.2.1 Dwelling Weekly Asking Rent Index for 6714 Postcode October 2 2015

(Courtesy of SQM research.com.au)

3.2.2 Rental Property Commentary

Greater overall availability of rental stock this month especially in three bed market with average asking rental prices continuing to soften. In comparison with the same period in 2015, September 2015 has seen greater availability of 1 bed rentals at 125%, 2 bed rentals at 25%, 3 bed rentals at 75% and 4 bed rentals at 125%.

4. Economic, Demographic and Business News

4.1 Procurement Workshop

The City of Karratha in partnership with The Karratha and Districts Chamber of Commerce and Industry hosted a small business breakfast briefing and Procurement workshop on September 23, 2015. There were approximately 50 participants in attendance to hear a variety of presenters. Mayor Peter Long provided an update on City of Karratha projects and initiatives, especially those which had a direct impact on small business. Phillip Trestrail, Director Corporate Services and Geoff Shoemark Project Manager, Strategic Projects provided an overview of the City of Karratha purchasing and tendering requirements and future tendering opportunities. A representative from Horizon Power provided an overview of their purchasing and tendering requirements.

The City of Karratha's presentations were very relevant on tendering/procurement issues confronting local business and a great segway to David Lunn's Workshop session.

Feedback from the participants has been very positive on the City's involvement and the workshop itself.

Depending on demand, the KDCCI is investigating a running a" Master Class Tendering Workshop" early in 2016, as it is regarded that upskilling in this area is an important strategy in local businesses winning local contracts.

4.2 BHP Billiton Prospective NW Shelf Oil Discovery

BHP Billiton has identified via seismic survey a potential oil find north of Karratha that could contain more than 1.6 billion barrels of oil in the Beagle sub-basin. It is expected that a drilling program will commence in 2018.

4.3 Business Excellence Awards 2015

The City of Karratha sponsored the Best Home Based Business Award at the recent KDCCI Business Excellence Awards which was won by Margaret Bertling's Site Pics. The KDDCI is to be congratulated on another well organised and attended event which was themed around and featured the actual Melbourne Cup for 2016. This sponsorship is part of the City's partnership with the KDCCI to deliver a range of business events and demonstrates Council's commitment to business development and economic diversity in the region.

4.4 LandCorp Success at UDIA Awards for Baynton West

LandCorp's successful delivery of Baynton West Karratha has been rewarded with acknowledgment as the Best Residential Development over 250 lots at the recent Urban Development Institute of Australia (WA) Awards of Excellence. Baynton West is a family-

friendly suburb which contains the City's Pam Buchanan Family Centre and the Baynton West Primary School, making it one of Karratha's most desirable suburbs. It contains a range of affordable housing styles and block sizes providing lifestyle choices into the Karratha community, offering residents a master planned community with a high level of amenity on par with what could be found in the metropolitan area.

4.4 CEDA Conference Karratha

The Committee for Economic Development of Australia (CEDA) hosted the Future of the Pilbara Conference which was held on Wednesday, 7 October 2015, from 8.00am to 4.30pm at the Karratha Leisureplex, Karratha. It was part 6 of a 10 conference State of the Regions Series. The conference was attended by 200 representatives from government (State and Federal), industry, business and commerce.

It commenced with a Welcome by Liz Ritchie State Director, CEDA WA and a Welcome to Country by Pansy Hicks, Ngarluma Elder.

The Introduction was by Chair Terry Hill A/Chief Executive Officer, Pilbara Development Commission who officially launched the Pilbara Regional Investment Blueprint which will guide investment for the future of the Pilbara.

The Hon. Terry Redman MLA WA Minister for Regional Development spoke of the need for economic diversification into tourism, agriculture and energy production. He emphasised the importance of partnerships with the private sector and the "need to recalibrate traditional thinking".

Michael Utsler, Chief Operating Officer, Woodside, spoke of the \$70b investment in NW Shelf Venture and Pluto with around \$1b spent annually on maintenance of which \$400 m is spent locally in the Pilbara. Woodside employ 119 apprentices. Mr Utsler spoke of continued confidence and a bright future with continuing drilling program and \$300-\$500m to be spent of renewal of Karratha Gas Plant. He spoke of the importance of Internet and broadband access, the importance of data analytics and use of advanced technologies.

Mr Nev Power, Chief Executive Officer, Fortescue Metals Group Ltd spoke of FMG achieving exports of 550 million tonnes since commencing operations with a current production rate of 165 mtpa. FMG provide employment for 8000 employees of which around 1000 are indigenous. FMG are providing different family friendly rosters for local employment plus offering DIDO as an alternative to FIFO. He spoke of a "Hands up not hands out" approach needed in the community to sustain future growth.

Dr Ken Leong, from the Bankwest Curtin Economics Centre, provided statistics on economics and demographics of the Pilbara. Dr Leong highlighted the fact that the Pilbara has the highest percentage of working age population (15-64) in WA. Conversely it has amongst the lowest percentage of capacity building (14-23) population which is a concern and highlights the need for appropriate education and training options for the Pilbara.

There was a keynote presentation by the Hon. Mia Davies MLA Minister for Water; Sport and Recreation; Forestry who spoke of plans to double agricultural output by 2050. Minister Davies also spoke of major initiatives such as the Water for Food Program, the Pilbara Soil Study and the PHADI project. She also spoke of Cabinet support for changes to land tenure pathways to facilitate more economic diversity by pastoralists and coined the phrase" This is the real deal and time to make our mark". Frank Tudor Managing Director, Horizon Power described the history to power supply in the Pilbara and Horizon Power's role. He spoke of ongoing gas supply issues beyond 2020. He stressed the importance of dual fired generation and flagged the need of a Pilbara wide grid to make better use of unused capacity.

Roger Johnston Chief Executive Officer, Pilbara Ports Authority gave an overview of the Pilbara Ports and current export levels including \$54 b of iron ore and \$24 b of oil and gas which is expected to increase to 50 mt LNG by 2017/18.

The Hon. Alannah MacTiernan MP Deputy Chair, Joint Select Committee on Northern Australia highlighted the essential need for:

- The NBN for the Pilbara which should be fibre to the home not just fibre to the node. Great potential to enhance business and community;
- "Translate sentiment into resources" and "Unleashing the potential";
- Vertically integrated cattle industry;
- Residential college needed for indigenous students; and
- Devolved decision making in health and education.

Mr Michael Woodley, Chief Executive Officer, Yindjibarndi Aboriginal Corporation spoke of varying models of indigenous support, some of which work well, some of which are well intentioned but don't deliver and others which are not sympathetic to traditional owners. He concluded with the sentiment that the door is always open to enhanced cooperation and collaboration between the resource and indigenous sectors.

Jason Pugh Chief Executive Officer, New Energy highlighted the waste to energy project to be constructed in Port Hedland for which the City of Karratha has signed a 20 year agreement.

Tony Seabrook President, Pastoralists and Graziers Association of Western Australia spoke of the challenges facing the pastoral industry.

Paul Hoffmann Project Director Infrastructure – West Pilbara Infrastructure Project, Aurizon highlighted the West Pilbara Iron Ore Project for which Aurizon will be the infrastructure provider and stated that the project will "Unlock the potential of the West Pilbara Precinct".

Nelson Woss Film Producer, *Red Dog* (2011) and *Blue Dog* gave an update on the progress of the prequel to Red Dog notionally titled Blue Dog which is in production and due to be released on Bocking Day 2016. Will further add to tourism promotion for our region.

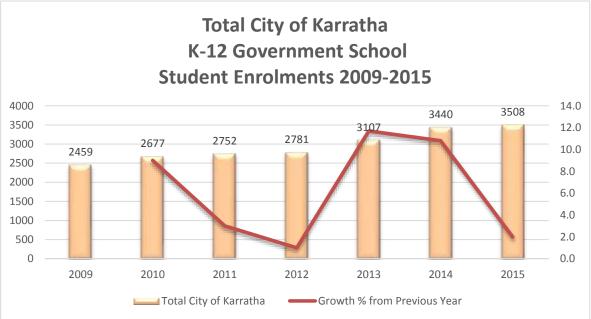
Nicola Forrest Chief Executive Officer, Minderoo Foundation spoke passionately about the potential of the beef industry, indigenous engagement and early childhood education.

Overall the Conference was well organised and attended event which focussed positively on the future of the Pilbara enhanced by economic diversification.

It also highlighted the potential for Karratha to be a regional centre for conferences and expos given the excellent facilities supported by competent local functions and catering businesses, and with increasingly available and affordable accommodation options.

4.5 School numbers continue to grow in the City of Karratha

Recent school census data provided by the Education Department indicate that year on year growth of total school enrolments has continued. Whilst there has been some adjustments from school to school and across first to second semesters 2015, overall the numbers are up 2% from 2015 with over 3,500 students from K-12. This gives confidence to the City that its partnerships with government and industry stakeholders to deliver enhanced community facilities, services and infrastructure are resulting in the continued attraction and retention of residents.

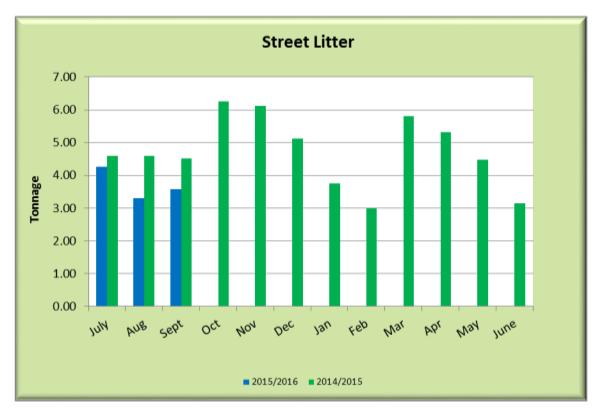


14.9 WASTE SERVICES DATA

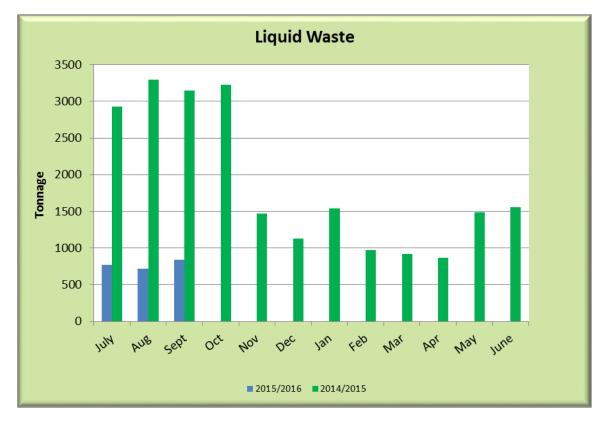
File No:	WM.2
Responsible Executive Officer:	Director Strategic Projects & Infrastructure
Reporting Author:	Waste Services Office Supervisor
Date of Report:	1 October 2015
Disclosure of Interest:	Nil
Attachment(s)	Nil

PURPOSE

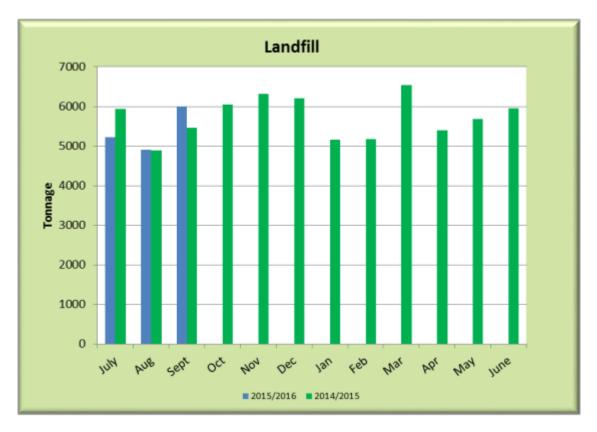
To provide an illustration of Waste Services data collected for the 2015/16 year with comparisons against previous year.



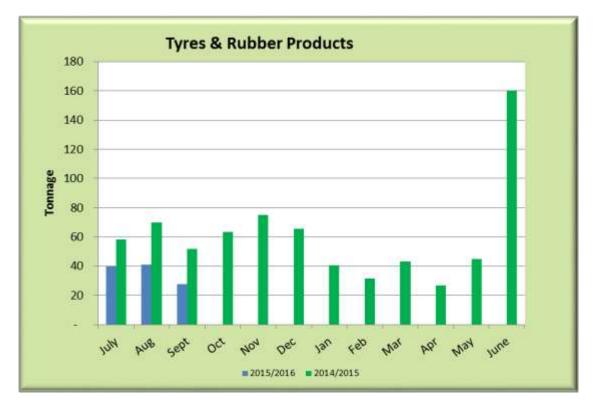
Street Litter collected and delivered to the 7 Mile Waste Facility. Litter Control Budget reduced 2015/16. Less Litter Pickers deployed.



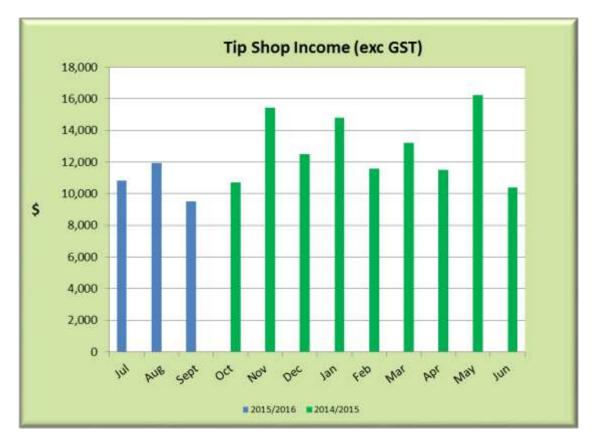
Liquid Waste delivered to the 7 Mile Waste Facility. Significant drop from 2014/15 due to competitor commencing operation of liquid waste ponds and the reduction in camp utilisation.



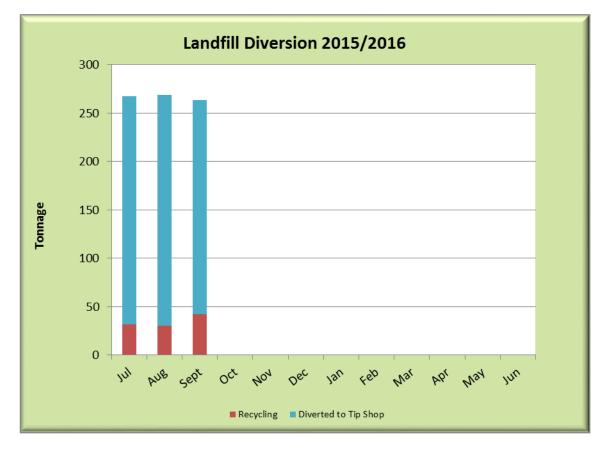
Total waste, excluding liquid waste and clean fill, delivered to the 7 Mile Waste Facility.



Tyres and Rubber products delivered to the 7 Mile Waste Facility. The spike in rubber products in June was due to the large quantity of rubber floating hoses received.



The 7 Mile Waste Facility Tip Shop opened 18 October 2014.



Waste/goods diverted to recycling and the 7 Mile Tip Shop from the Transfer Station.

14.10 COMMUNITY SERVICES UPDATE

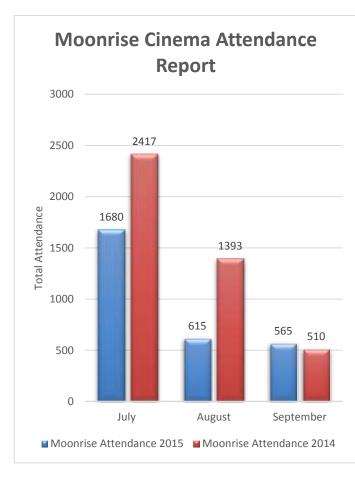
File No:	October 2015
Responsible Executive Officer:	Director Community Services
Reporting Author:	Director Community Services
Date of Report:	30 September 2015
Disclosure of Interest:	Nil
Attachment(s)	Nil

PURPOSE

To provide Council an update on activity for Community Services.

1. LEISURE SERVICES

1.1 Moonrise Cinema

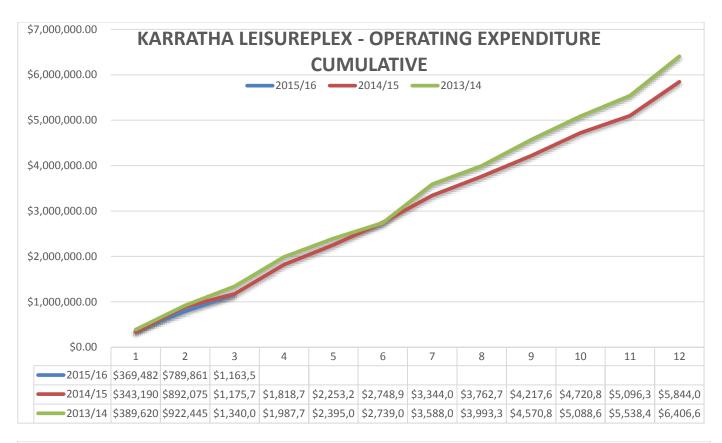


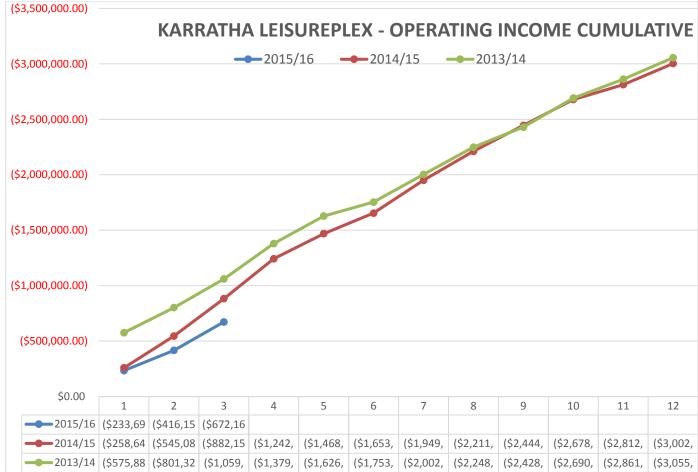
Moonrise attendance is down due to demolition and reduced maximum capacity.

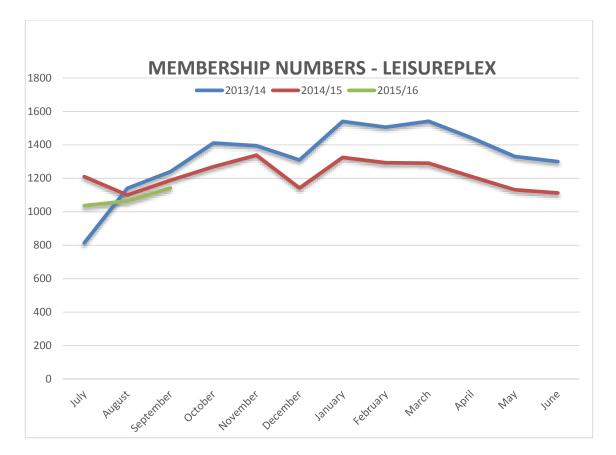
Moonrise Atter	dance July	- September
	2015	2014
	250	355
	80	213
	252	174
		339
		404
	250	
	225	
	235	
	250	407
	226	231
	50	86
	87	208
July	1,680	2,417
	25	317
	255	16
	147	148
	14	162
	38	49
	74	76
	62	186
		158
		232
		49
August	615	1,393
	54	49
	83	45
	137	299
	34	117
	257	
September	565	510

1.2 Karratha Leisureplex a) Leisureplex Membership YTD Activity update

		201		ov 14	De 201	-	Jan 2015	Feb 2015	Mar 2015	April 2015	May 2015		ne 15	July 2015	Aug 2015	Sept 2015	Sept 2014
CURRENT ME	MBERS	1,206	6 1,20	06	915	1,	490	1,256	1,224	1,135	1,057	1,029) 9	74	1,000	1,060	1,118
SUSPENDED ME	MBERS	63	70)	227		50	37	66	75	74	83	(63	64	82	70
TOTAL ME	MBERS	1,269) 1,3	38	1,142	1,	540	1,293	1,290	1,210	1,131	1,112	2 1,	037	1,064	1,188	1,188
	TREND	7%	5%	6	-15%	1	8%	-2%	0%	-6%	-7%	-2%			7%		8%
MEMBER	VISITS																
FULL M	EMBER	3,550) 4,0	52	2,584	3,	737	3,566	3,480	2,588	2,204	2,016	5 1,	559	1,909	2,227	2,745
GYM M	EMBER	1,898	3 1,89	98	1,457	1,	515	1,533	1,668	1,651	1,429	1,429) 1,	429	1,522	1,643	1,763
POOL M	EMBER	1,789) 1,8 ⁻	16	1,203	2,	100	2,029	1,382	667	420	346	2	54	510	890	917
GROUP FITNESS M	EMBER	477	52	9	331	2	267	611	540	337	464	394	3	15	345	367	432
24 HOUR M	EMBER	2,747	2,70	61	2,359	3,	140	3,027	2,827	2,782	2,668	2,393	3 2,	523	2,233	2,580	2,665
TOTAL MEMBER	VISITS	10,46	1 11,0	56	7,934	10	,019 [·]	10,766	9,897	8,025	7,185	6,475	6,	079	6,519	7,707	8,522
	TREND	23%	6%	6	-28%	2	6%	7%	-8%	-19%	-10%	-10%)		7%	18%	15%
MEMBER VISIT RATIO / I	MONTH	8.7	8.	7	8.7		7.9	8.6	8.1	7.1	6.8	6.3	e	5.2	6.5	7.3	7.6
	TOTAL [®] Fin Y				Dct 014	Nov 2014	Dec 2014			March 2015	April 2015	May 2015	June 2015	Jul 201			
AQUATIC	2,80	8	24%	15,9	915 20),724	14,655	16,301	16,577	15,677	6,711	3,597	3,218	2,808	4,731	9,699	9,477
GYM	5,08	37	44%	6,86	67 7	,054	5,443	6,497	6,709	6,636	6,054	5,511	5,031	5,087	5,100	5,642	6,191
PERSONAL TRAINING	78		1%	30		455	254	234	334	292	327	264	278	78	65	212	275
GROUP FITNESS	1,64		14%	3,1		,415	1,920	1,921	3,647	3,335	1,876	2,884	2,977	1,640	,	2,566	2,844
CRECHE	801		7%	1,80		,608	954	1,108	1,559	1,425	1,086	1,170	366	801	1,072	1,209	1,414
MINI GOLF	718		6%	46	-	385	592	482	262	381	598	278	290	718	298	320	344
HOLIDAY PROGRAM TOTAL RECORDABLE	375	>	3%	51	8	0	322	497	53	437	324	7	213	375	23	537	119
VISITS	11,50	07	97%	28,9		3,641	24,140			28,183	16,976	13,711	12,703	11,50	7 13,691	20,154	
OTHER VISITS	16,0	56		29,2		4,427	18,250	-		34,743	18,964	30,596	36,005	16,05		28,034	,
TOTAL VISITS	27,5	63		58,2		8,068	42,390	37,327	-	62,926	35,940	44,307	48,030	27,56		48,188	,
TREND				429		17%	-38%	-12%	55%	9%	-43%	23%	8%	-42%		20%	41%
Group Fitness av / class				13.	.1 1	4.72	13.33	16.58	18.61	16.27	12.94	14.14	13.74	10.06	3 13.27	13.65	12.7
Swim school participants				78	6	786	786	798	798	798	431	431	431	255	255	255	422







WICKHAM SPORTING PRECINCT

	Nov 2014	Dec 2014	Jan 2015	Feb 2015	March 2015	April 2015	May 2015	June 2015	July 2015	Aug 2015	Sept 2015
TOTAL MEMBERS	212	188	188	171	162	155	141	154	156	154	165
POOL ATTENENDANCE	1,796	1,711	1,743	1,781	1,424	695	260	182	112	271	974
GROUP FITNESS AVERAGE/CLASS	6.3	4.9	7.4	8.2	7.7	4.2	4.9	6.4	7	7.4	8.8
GROUP FITNESS CLASSES	66	52	48	46	45	41	57	51	41	36	37
GROUP FITNESS TOTAL PARTICIPANTS	415	253	356	375	345	172	282	328	287	265	327
GYM ATTENDANCE		323	485	463	437	529	526	432	528	558	667

ROEBOURNE AQUATIC CENTRE

	Oct	Nov	Dec	Jan	Feb	Mar	April	May –	Sept
	2014	2014	2014	2015	2015	2015	2015	August 2015	2015
POOL ATTENDANCE	2,094	1,793	1,428	1,658	1,537	1,510	549	CLOSED	9

COSSACK ACCOMMODATION

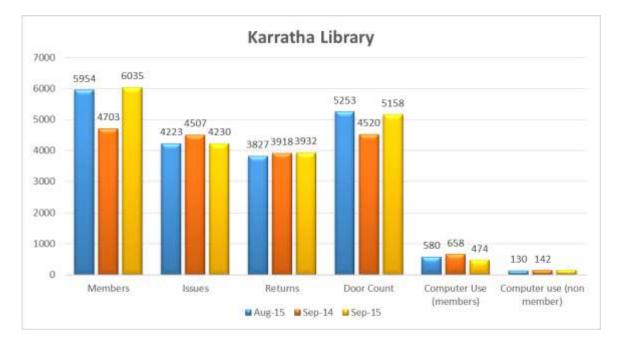
	March	April	May	June	July	Aug	Sept
	2015	2015	2015	2015	2015	2015	2015
Accommodation bed nights	21	22	33	40	21	22	33

2. COMMUNITY AND ENGAGEMENT

2.1 LIBRARIES

a) Karratha Library Statistics

Week	No of Members	Issues	Returns	New Patrons	Door	Library Outreach	Computer usage (Members)	Computer usage (non- Members)
31 - 6 Sep	5986	1210	1118	33	1356	60	130	41
7 - 13 Sep	5994	844	912	10	1145	28	127	40
14 - 20 Sep	6008	1061	947	13	1196	11	103	35
21 - 27 Sep	6035	1115	955	28	1461	16	114	35
TOTALS	6035	4230	3932	84	5158	115	474	151



Other information:

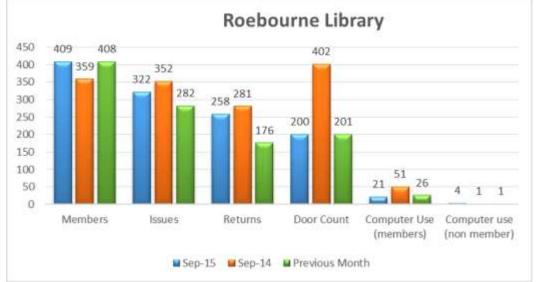
- *Outreach* (Tambrey ELC, Youth shed): 115 attendances
- *Trending* Door count and memberships trending higher.
- Foyer Display St Lukes.

Income (August 2015):



b) Roebourne Library Statistics

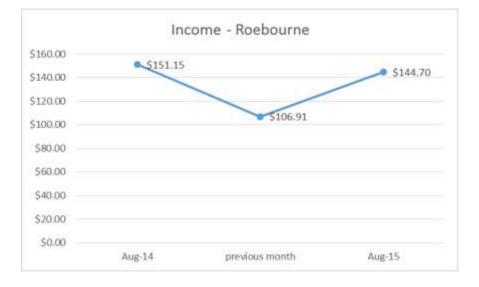
Week	No of Members	Issues	Returns	New Patrons	Door	Computer usage (Members)	Computer usage (non- Members)
31 - 6 Sep	408	66	58	0	56	8	0
7 - 13 Sep	410	133	79	2	57	6	4
14 - 20 Sep	410	41	25	0	46	5	0
21 - 27 Sep	409	82	96	0	41	2	0
TOTALS	409	322	258	2	200	21	4



Other Information:

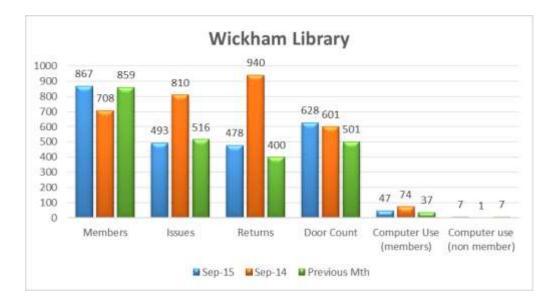
- Assisting local history staff with transcriptions this project now completed.
- Library patrons requested further information after the Old Roebourne cemetery cleanup day. This will now be available at the Roebourne Library.
- Outreach delivery of rhyme time to Yaandina investigated. Yaandina will advise.
- Trending Significant drop in door count noted. All other stats normalising.

Income (August, 2015):



c) Wickham Library Statistics

Week	No of Members	Issues	Returns	New Patrons	Door	Library Outreach	Computer usage (Members)	Computer usage (non- Members)
31 - 6 Sep	860	139	99	1	141		6	1
7 - 13 Sep	862	101	109	2	144	32	12	3
14 - 20 Sep	864	114	138	2	171	32	15	0
21 - 27 Sep	867	139	132	3	172	32	14	3
TOTALS	867	493	478	8	628	96	47	7



Other Information:

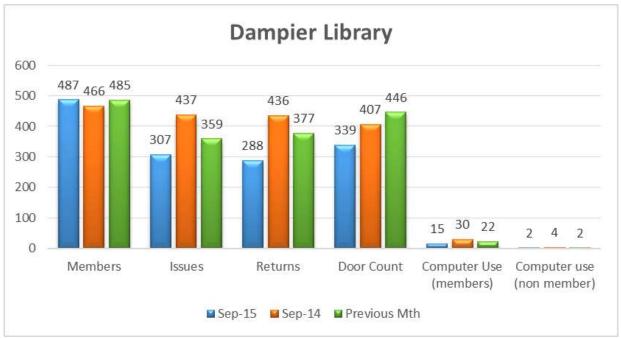
First 3D printing sessions held at Wickham – 110 people attended

Income (August, 2015):



d) Dampier Library Statistics

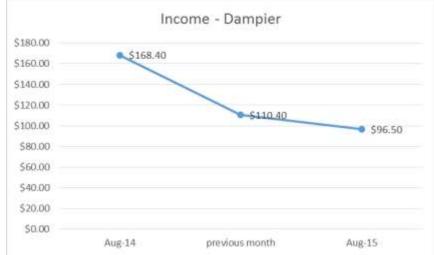
Week	No of Members	Issues	Returns	New Patrons	Door	Computer usage (Members)	Computer usage (non- Members)
31 - 6 Sep	485	86	76	0	84	1	0
7 - 13 Sep	486	82	72	1	80	0	1
14 - 20 Sep	487	55	51	1	83	6	0
21 - 27 Sep	487	84	89	2	92	8	1
TOTALS	487	307	288	2	339	15	2



Other Information:

- Ongoing IT issues slowness of computers. New remote link added to desk top
- Outreach Kindy and pre-primary students from Dampier Primary attended the library
 resulting in further requests for the school to attend activities in future.
- Trending Lower issues and returns this month.

Income (August 2015):



e) Story Time and Rhyme Time

Combined attendance – September 2015

Week	Rhyme Time*	Story Time*
31 - 6 Sep	62	72
7 - 13 Sep	54	65
14 - 20 Sep	67	70
21 - 27 Sep	57	93
Total	240	300

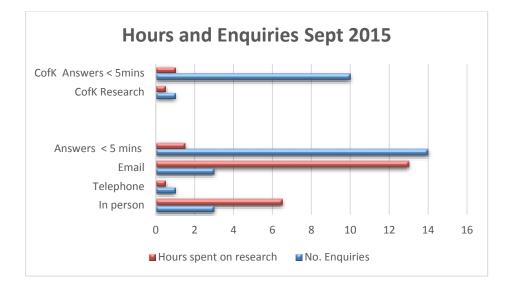
Rhyme time not conducted at Roebourne Library. Story time conducted weekly in all libraries.

Resourcing

- 572 items added to the collection (excluding eresources)
- 699 items deleted from stock (including exchange items

f) Local History

Month	Internal (CoK)	External (directed to LH staff)	<i>Tourist</i> enquiries across libraries only (not LH staff)
June 2015	22 (46 hours)	47 (16 hours)	74
July 2015	31 (43 hours)	40 (21.5 hours)	85
August 2015	22 (13 hours)	61 (20.5 hours)	63
September 2015	11 (1.5 hours)	21 (21.5 hours)	51



Other information:

- Pegs Creek Primary 108 students attended
- Staff attended the Roebourne cemetery day
- Digitising of oral history transcripts 20% complete
- Inventory of City of Karratha's collection at the Old Gaol Museum commenced 50% completed.
- Large donation from Kathy Kohler accepted into the collection.

3.1 COMMUNITY DEVELOPMENT

a) Quarterly Grant Scheme

The August round closed on 21 August. A total of 28 Applications were received (11 Sport: 17 Community). The grant presentation for the August round was held on 24 September. The October grant round has been advertised in the Pilbara News. The closing date is 16 October.

The free grant writing workshop was conducted on 23 September. There were 13 people in attendance.

b) Roebourne 150

Community consultation has begun through Elders with strong concepts being conversed:

- Town T-shirt designed by the community
- Elders memory Board integrated into the Pioneer timeline interpretative signage
- Tours of roebourne Heritage Trail with Elders filmed for documentary
- Film and Feast evening acknowledging Roebourne 150

c) Cemetery Days

Wickham Cemetery Day was held on 8 September with around 30 people in attendance. A general tidy and rubbish collection was conducted.

d) Roebourne Jubilee Park Art Panels

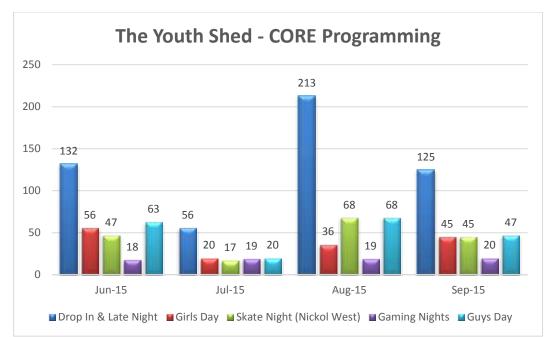
Art Panels designed by Roebourne school children have been installed in Jubilee Park. The art panels have been fabricated to look like stain glass windows. A unique feature in Jubilee Park. A project initiated by Roebourne Advisory Group.

e) Community Bus

All blue school bus stops have been installed in Karratha with contractor to install 15 signs in Dampier. Stickers for Community Bus timetable are currently being installed.

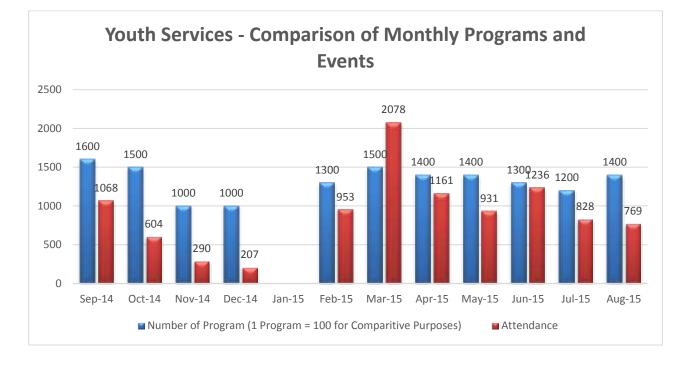
3.2 YOUTH SERVICES

a) The Youth Shed – Core Programming



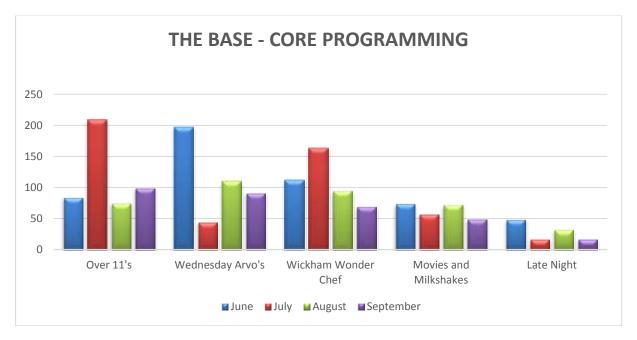
b) Youth Shed – Youth Events (Programs change monthly)

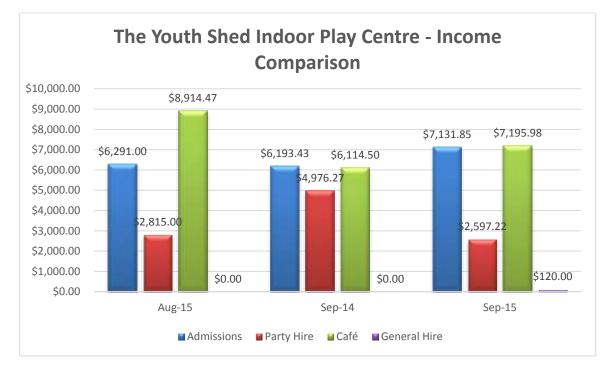
Program	May 2015	June 2015	July 2015	Aug 2015	Sept 2015
School Holiday Program The Youth Shed			406		
School Holiday Program The Base, Wickham			436		
Glow Rave - The Youth Shed					45
Skate and Scooter Workshop - City Wide Dampier – Cancelled due to wet weather Nickol West – 25 The Youth Shed – 15 Wickham – 2 Roebourne - 50	92				
Laser Tag	35				22
Community Open Day – The Base		48			
Shed Fest		39			
Beats by the Park – Stage 2 Opening			20		



c) Comparison of Monthly Programs & Events

d) Eastern Corridor Youth Services – Regular Programming





e) Youth Shed Indoor Play Centre

14.11 ROEBOURNE COMMUNITY KITCHEN UPDATE

CP.692			
Director Community Services			
Leisure Planner			
30 September 2015			
Nil			
Nil			

PURPOSE

To inform Council as to the current situation pertaining to the Roebourne Community Kitchen, and the Memorandum of Understanding (MOU) with IF Foundation for maintenance services to the facility.

BACKGROUND

In March 2013, IF Foundation submitted a proposal to the CEO for consideration, to construct a Community Kitchen within the Roebourne Recreation Precinct. Within the 2013/2014 Annual Budget process, Council approved \$165,000 for the IF Foundation in collaboration with multiple stakeholders from the Roebourne community to design, construct and project manage the delivery and operation of the Community Kitchen. The intention of the project was to deliver an appropriate educational facility for local offenders to complete their Community Based Orders (community service hours) with exercises such as construction labouring, waste and cleaning programs, cooking classes and graffiti management. The facility is owned by Council.

Memorandum of Understanding

An MOU was developed to outline the ongoing management and maintenance responsibilities of IF Foundation and the City, which was executed by both parties in May 2014. Within the MOU, IF Foundation are responsible for cleaning of the barbeques, tables and seats; litter collection and graffiti management. The schedule outlined in the MOU states that these tasks are required to be carried out for 14 hours per week. Graffiti removal kits are to be provided by the Cleansweep Taskforce to IF Foundation in the event of vandalism.

Officers monitored the kitchen between December 2014 and August 2015 and noted that minimal service was carried out during this time. Numerous attempts at contacting IF Foundation over a number of months via phone and email were not successful.

The City's Regulatory Services team have advised that graffiti removal kits have not been requested by IF Foundation, although the City has had reported instances of graffiting. In these instances, the City has engaged contractors to remedy this. Additionally, IF Foundation are responsible for quarterly reporting of facility usage to the City though records dating back to August 2014 indicate no usage patterns or information has been received.

In its current state, the facility is under-utilised and vandalised regularly. Officers believe that this is due to the lack of cleanliness and lack of community ownership. Officers have commenced the process of terminating the MOU with IF Foundation in attempt to increase usage of the Kitchen, provide a facility that meets Councils Levels of Service, and reduce vandalism. Termination of the MOU will allow a formal budget to be adopted for the proactive and reactive maintenance of the facility.

CONCLUSION

Since construction of the Roebourne Community Kitchen, the frequency of cleaning, maintenance and facility reporting outlined within the Memorandum of Understanding between the City and IF Foundation has not been met. Attempts at contacting IF Foundation have been unsuccessful. To formalise a maintenance schedule and budget, and increase usage of the facility, Officers are terminating the Memorandum of Understanding between the City and IF Foundation.

15 MOTIONS OF WHICH PREVIOUS NOTICE HAS BEEN GIVEN

16 QUESTIONS BY MEMBERS OF WHICH DUE NOTICE HAS BEEN GIVEN

17 URGENT BUSINESS APPROVED BY THE PERSON PRESIDING OR BY DECISION

18 MATTERS BEHIND CLOSED DOORS

OFFICER'S RECOMMENDATION

In accordance with Section 5.23 (2) (e) (iii) of the *Local Government Act 1995*, that Council move in camera to discuss item:

18.1 CONFIDENTIAL ITEM – KARRATHA CITY CENTRE INFRASTRUCTURE WORKS PROGRAM

This matters if disclosed would reveal information about the business, professional, commercial or financial affairs of a person.

19 CLOSURE & DATE OF NEXT MEETING

The meeting closed at _____.

The date of the next meeting is to be held on Monday, 16 November 2015 at 6:30pm at Council Chambers - Welcome Road, Karratha.